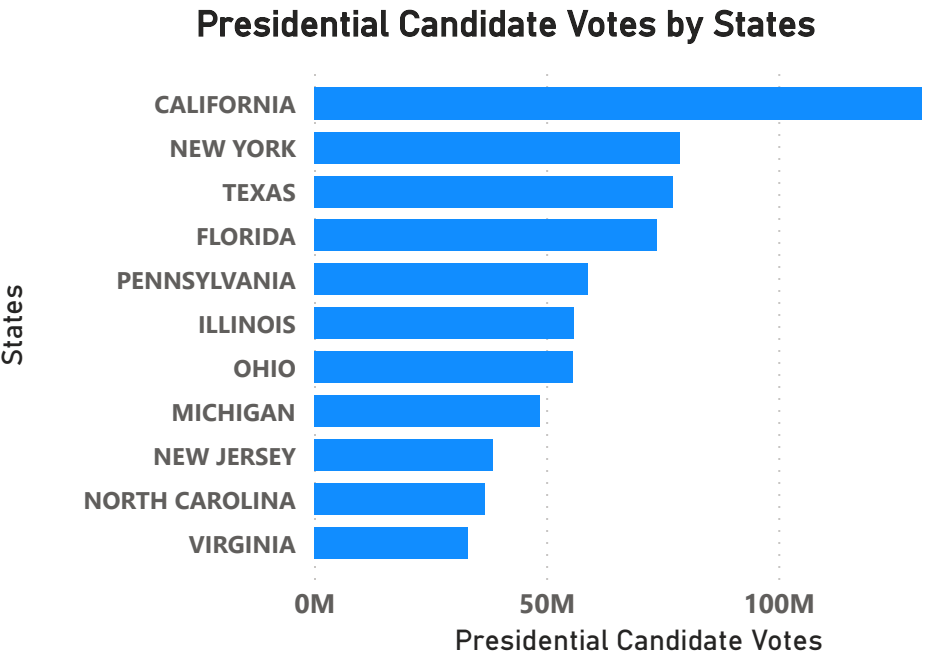


US PRESIDENT AND SENATE ELECTION ANALYSIS

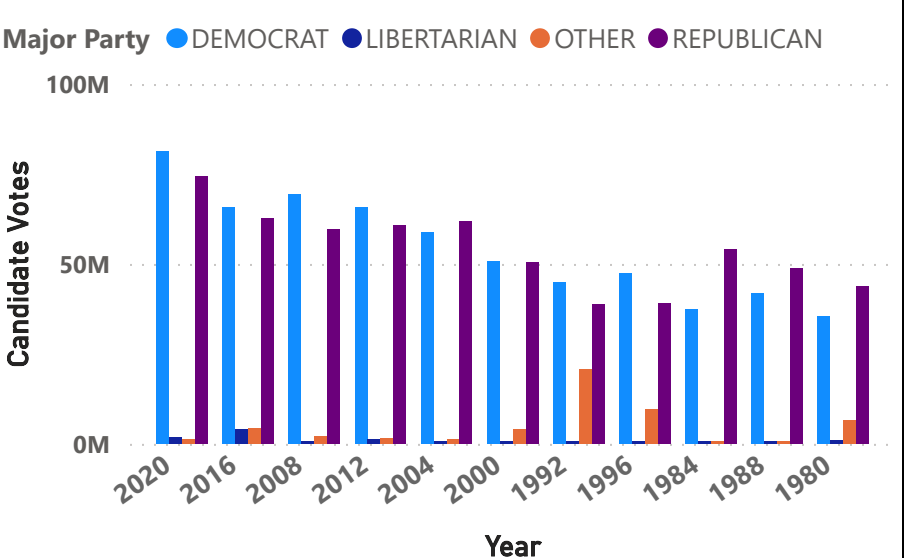
Presidential Election Summary

Candidate	Year	Party Name	Votes
BIDEN, JOSEPH R. JR	2020	DEMOCRAT	81268908
TRUMP, DONALD J.	2020	REPUBLICAN	74216146
OBAMA, BARACK H.	2008	DEMOCRAT	69338846
CLINTON, HILLARY	2016	DEMOCRAT	65677246
OBAMA, BARACK H.	2012	DEMOCRAT	64205850
TRUMP, DONALD J.	2016	REPUBLICAN	62692670
BUSH, GEORGE W.	2004	REPUBLICAN	61872711
MCCAIN, JOHN	2008	REPUBLICAN	59613835
ROMNEY, MITT	2012	REPUBLICAN	59379447
KERRY, JOHN	2004	DEMOCRAT	57449540
REAGAN, RONALD	1984	REPUBLICAN	54166829
BUSH, GEORGE W.	2000	REPUBLICAN	50211272
Total			1255546507



The Presidential election analysis shows that maximum vote recorded for each candidate was 11 million votes with majority of votes for the Republican candidate followed by the Democrat party, However, Biden Joseph of Democrat party records the highest vote so far in the year 2020, followed by Trump Donald of Republican party same year. California has a track record of highest voters over the years.

Presidential Candidate Votes Of Major Parties



11M
MaximumPresidentialCandidateVote

317K
AveragePresidentialCandidateVote



Presidential Elections Parties

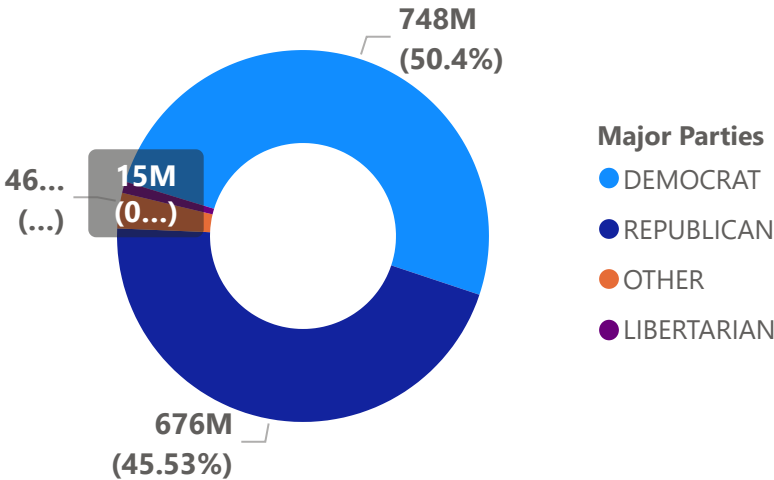
party_detailed	Sum of totalvotes
REPUBLICAN	1258327953
DEMOCRAT	1255081723
OTHER	1218400886
LIBERTARIAN	1139396857
INDEPENDENT	860268414
GREEN	596729082
CONSTITUTION PARTY	320148566
SOCIALIST WORKERS	262907476
NATURAL LAW	189160916
REFORM PARTY	181917346
PEACE & FREEDOM	117719095
NEW ALLIANCE	108841199
WORKERS WORLD	108190483
Total	9541059766

US PRESIDENT AND SENATE ELECTION ANALYSIS cont'd

Senate Elections Parties

party_detailed	Sum of totalvotes
DEMOCRAT	1570090852
REPUBLICAN	1528867747
NA	1017613946
LIBERTARIAN	841413173
INDEPENDENT	491170504
Others	399800443
GREEN	276727635
SOCIALIST WORKERS	183875982
NATURAL LAW	118264722
CONSERVATIVE	110163302
PEACE AND FREEDOM	109745479
Total	8052468728

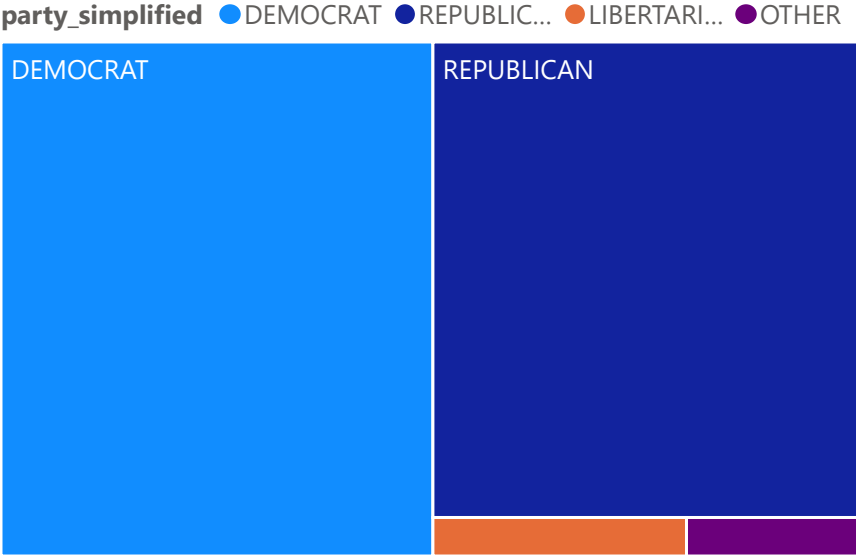
Senate Candidate Votes by Major Parties



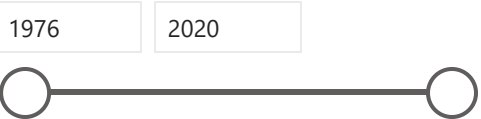
Senate elections in US from 1976-2020 recorded top votes for mostly the Democrat and Republican Candidates while Solidarity party recorded the least vote.

Maximum vote of 8 million was recorded which was lower than the presidential maximum vote of 11 million however, average votes were higher. California recorded the highest vote count for the Senate Elections while Wyoming recorded the lowest count

Senate Party Average Votes



8M
Maximum Senatorial Candidate Vote

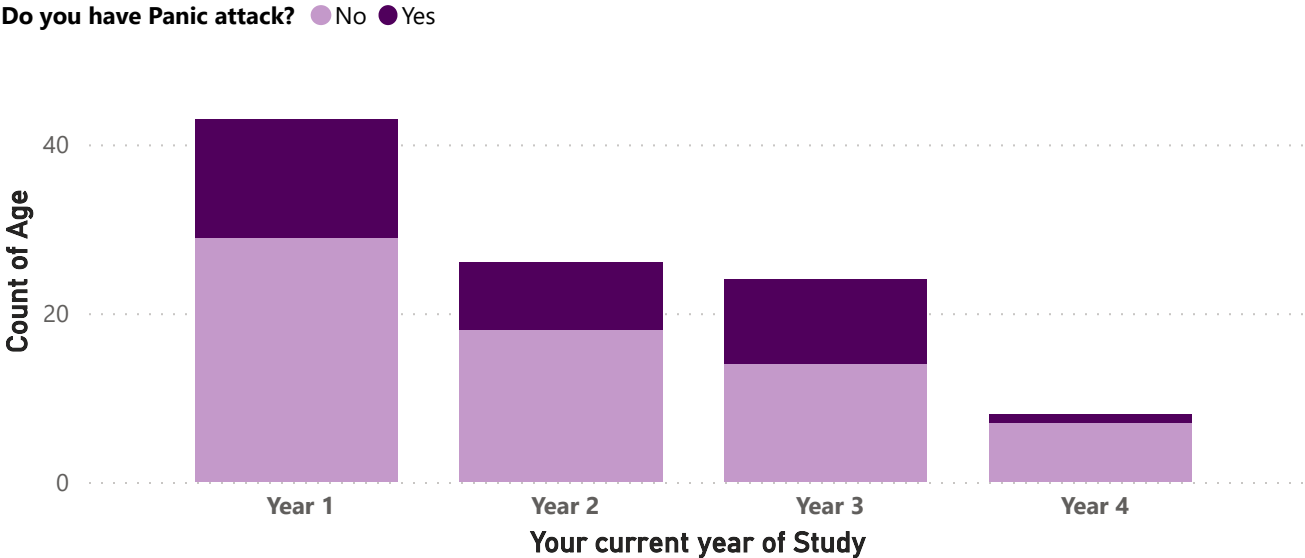


409K
Average Senatorial Candidate Vote

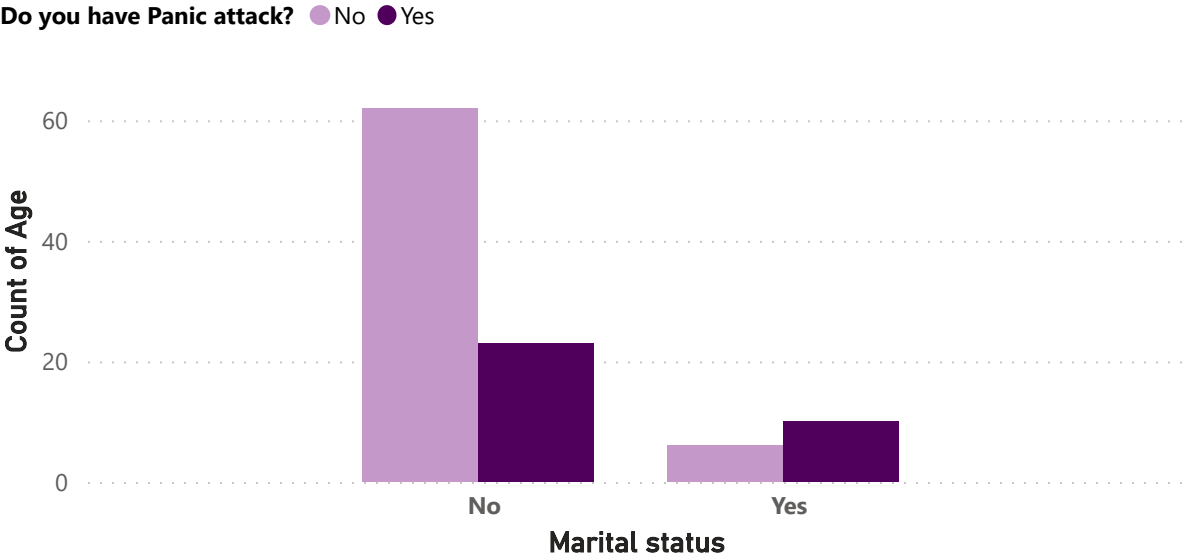
candidate	party_detailed	state	Votes
BRAD HUTTO	WORKING FAMILIES	SOUTH CAROLINA	203019
BRUCE CRONK	WORKING FAMILIES	OREGON	212367
CHARLES E. SCHUMER	WORKING FAMILIES	NEW YORK	951740
CHRISTOPHER S MURPHY	WORKING FAMILIES	CONNECTICUT	192252
CHRISTOPHER S. MURPHY	WORKING FAMILIES	CONNECTICUT	192252
HILLARY RODHAM CLINTON	WORKING FAMILIES	NEW YORK	951740
KIRSTEN E. GILLIBRAND	WORKING FAMILIES	NEW YORK	951740
RICHARD BLUMENTHAL	WORKING FAMILIES	CONNECTICUT	192252
SHANTI S. LEWALLEN	WORKING FAMILIES	OREGON	212367
THOMAS DIXON	WORKING FAMILIES	SOUTH CAROLINA	203019
LYDIA BAYONETA	WORKERS WORLD	NEW YORK	951740
MICHAEL SORIANO	WORKERS WORLD	ILLINOIS	642378
SUSAN FARQUHAR	WORKERS WORLD	MICHIGAN	593227
THOMAS SOTO	WORKERS WORLD	NEW YORK	951740

Student Mental Health Analysis

Age by Current Year of Study and Panic attack?



Age by Marital status and Panic attack?



21

Student Average Age

Your current year of Study

- Select all
- Year 1
- Year 2
- Year 3
- Year 4

Marital Status

- Select all
- No
- Yes

Gender

- Select all
- Female
- Male

Most Students in their Final year recorded lowest case of Panic attack especially for the single students compared to the married ones, However, most cases of mental health issues were not reported to specialists for treatment for both male and female students, very few cases were reported.

Average of Age by Gender and Did you seek any Specialist for a Treatment?

