

Story 1


Total Winnerrrs	Total criminal	Total votes	Gender & Educational wise General votes	State Wise Winner	Party Wise postal Votes	Party Wise Winners
-----------------	----------------	-------------	--	-------------------	----------------------------	-----------------------



Total Winners  
587,981,119

Story 1

Total Winnerrrs	Total criminal	Total votes	Gender & Educational wise General votes	State Wise Winner	Party Wise postal Votes	Party Wise Winners
-----------------	----------------	-------------	--	-------------------	----------------------------	-----------------------



Story 1

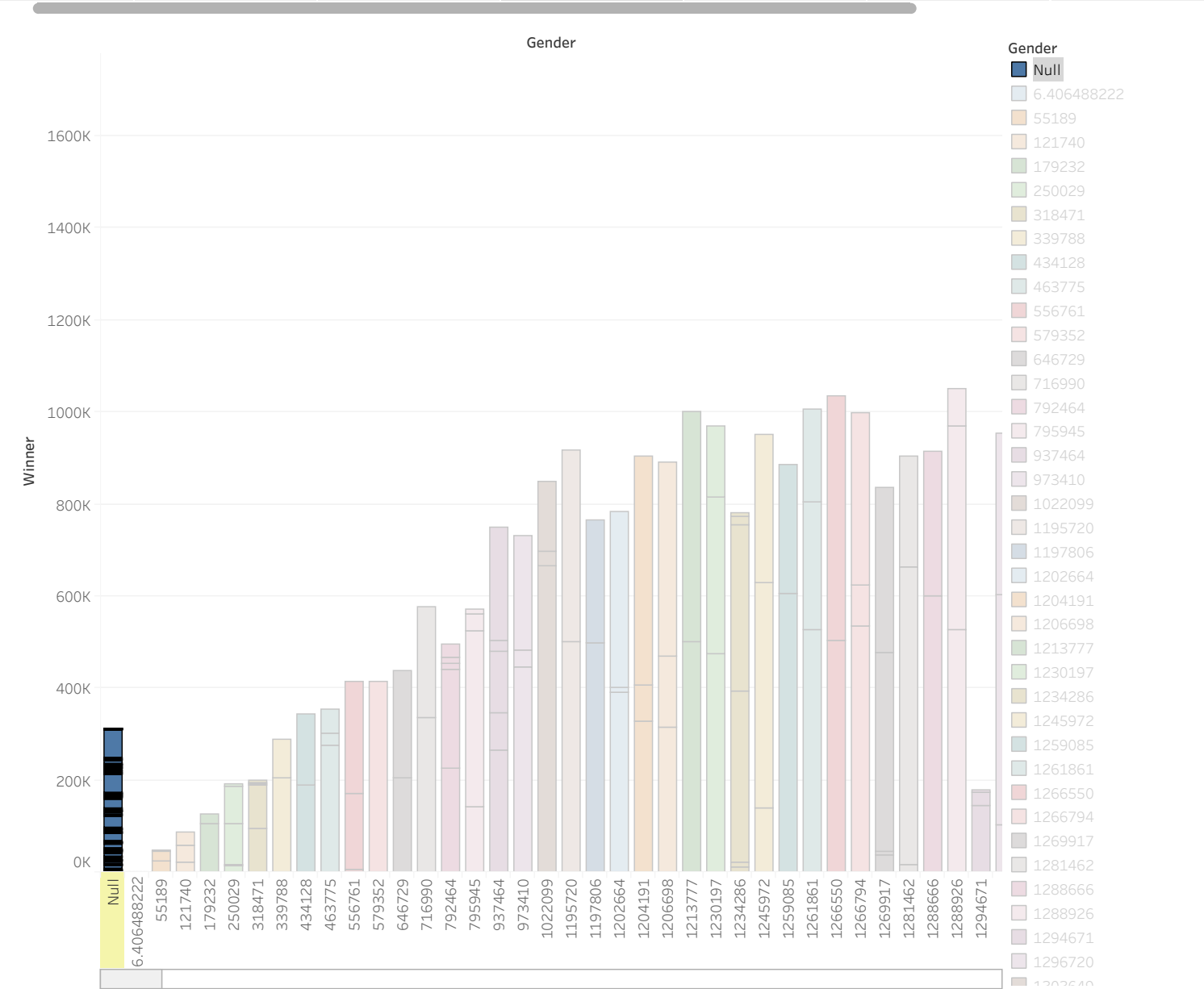
Total Winnerrrs	Total criminal	Total votes	Gender & Educational wise General votes	State Wise Winner	Party Wise postal Votes	Party Wise Winners
-----------------	----------------	-------------	--	-------------------	----------------------------	-----------------------



Total Winners  
587,981,119


Story 1

Total Winnerrrs	Total criminal	Total votes	Gender & Educational wise General votes	State Wise Winner	Party Wise postal Votes	Party Wise Winners
-----------------	----------------	-------------	---	-------------------	-------------------------	--------------------



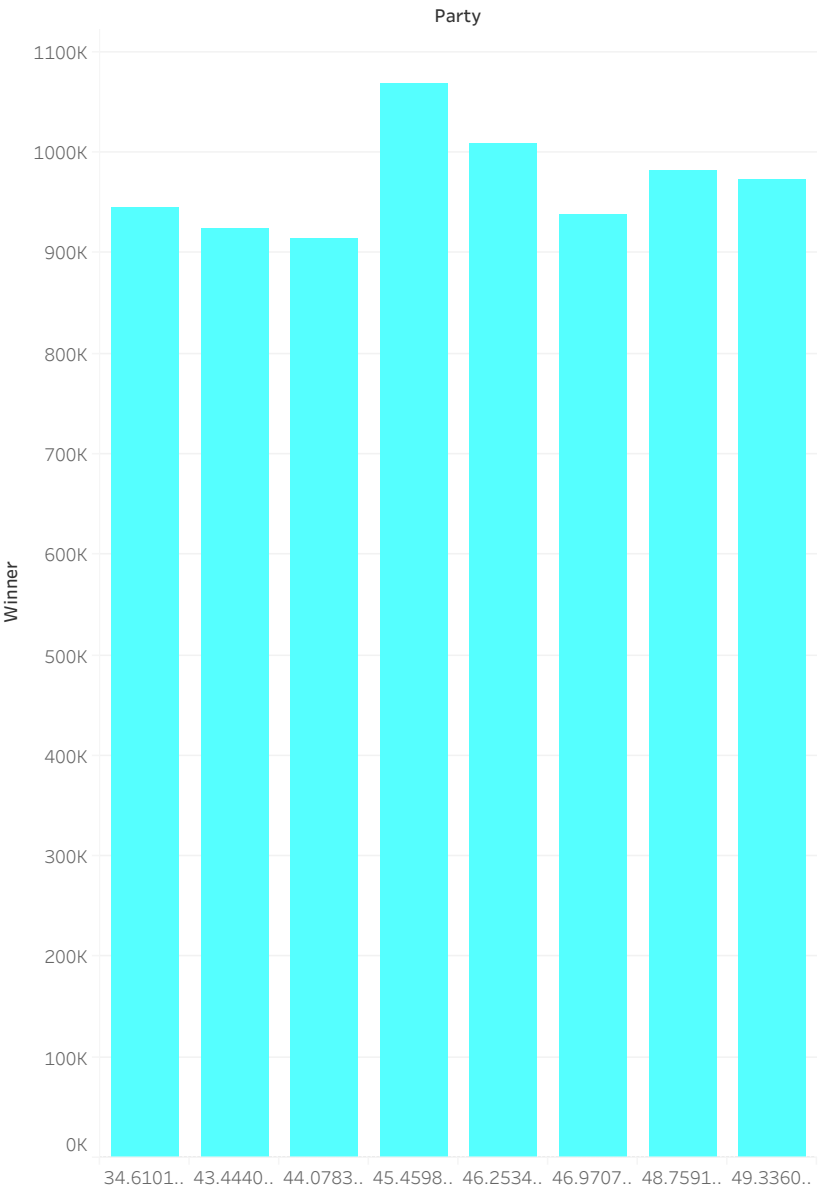
Story 1

Total criminal	Total votes	Gender & Educational wise General votes	State Wise Winner	Party Wise postal Votes	Party Wise Winners	Constituency wise winners and Electo..
----------------	-------------	---	-------------------	-------------------------	--------------------	--



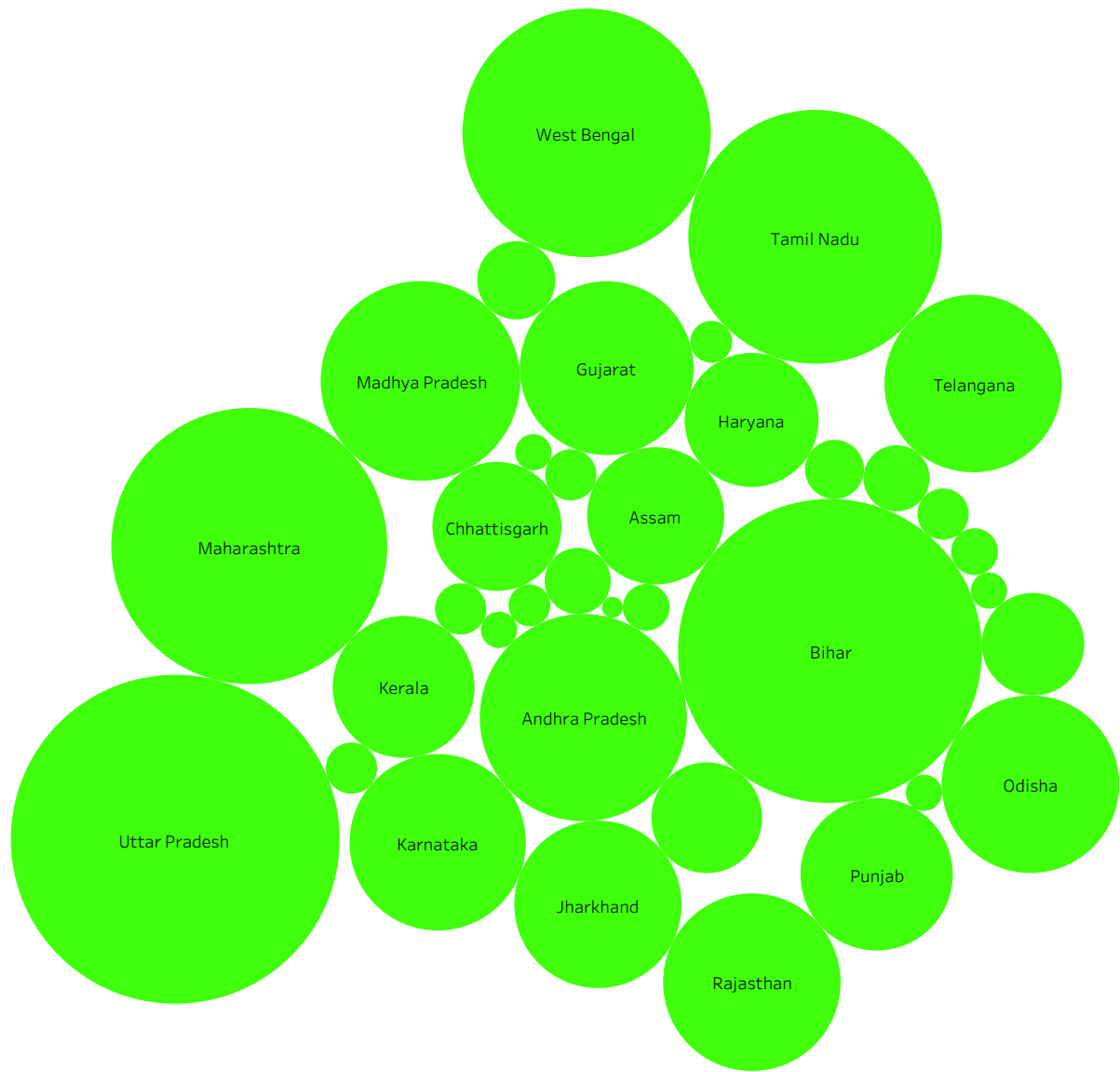
Story 1

Total votes	Gender & Educational wise General votes	State Wise Winner	Party Wise postal Votes	Party Wise Winners	Constituency wise winners and Electors	Winners by Education and cate..
-------------	---	-------------------	-------------------------	--------------------	--	---------------------------------



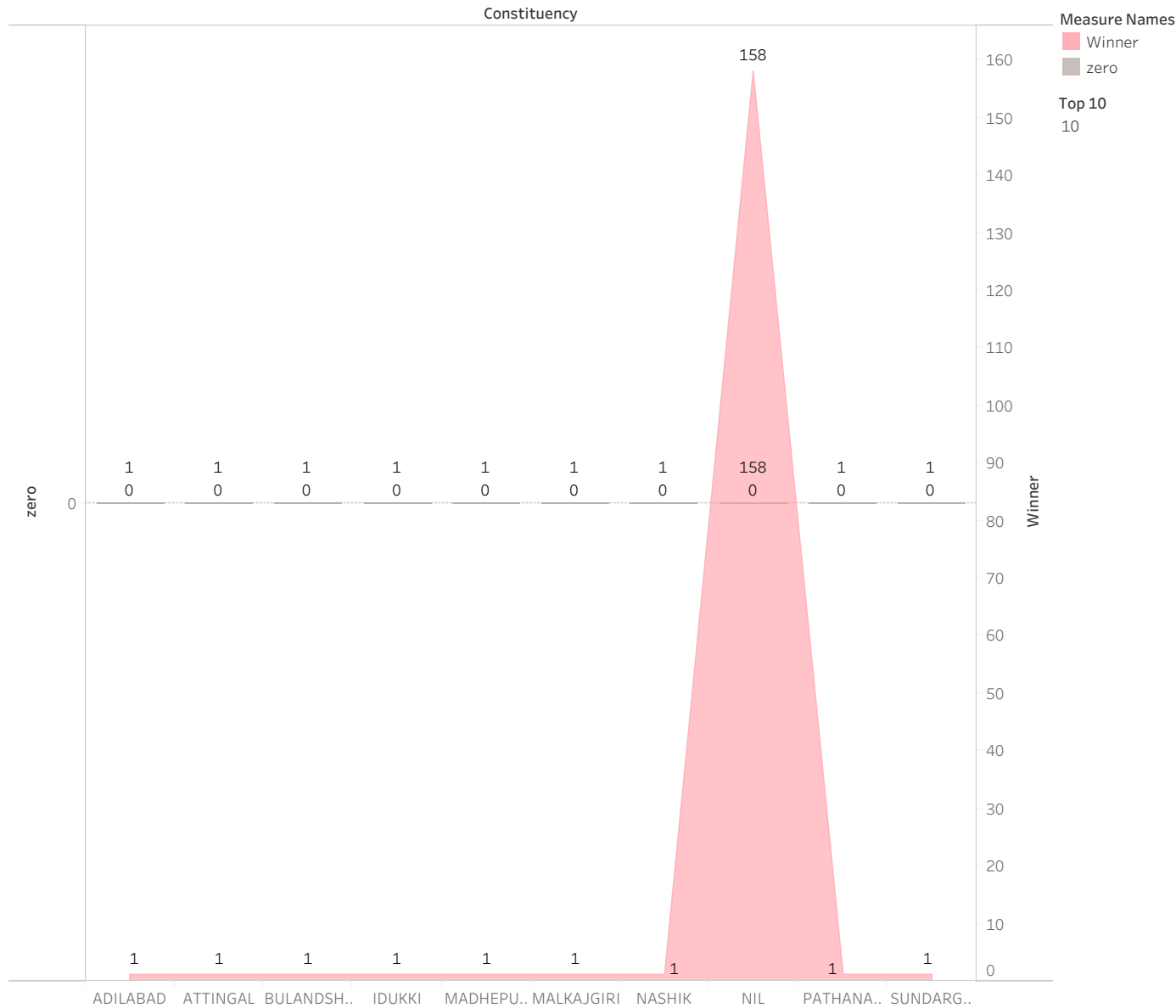
Story 1

Total votes	Gender & Educational wise General votes	State Wise Winner	Party Wise postal Votes	Party Wise Winners	Constituency wise winners and Electors	Winners by Education and category
-------------	---	-------------------	-------------------------	--------------------	--	-----------------------------------



Story 1

Total votes	Gender & Educational wise General votes	State Wise Winner	Party Wise postal Votes	Party Wise Winners	Constituency wise winners and Electors	Winners by Education and category
-------------	---	-------------------	-------------------------	--------------------	--	-----------------------------------





## Story 1

Total votes	Gender & Educational wise General votes	State Wise Winner	Party Wise postal Votes	Party Wise Winners	Constituency wise winners and Electors	Winners by Education and category
<div> <div></div> <div>F10</div> <div>F11</div> <div>Null</div> <div>26</div> <div>30</div> <div>31</div> <div>36</div> <div>38</div> <div>39</div> <div>41</div> <div>42</div> <div>44</div> <div>45</div> <div>46</div> </div>						
	587,980,587					
5th Pass						
8th Pass						
10th Pass						
12th Pass						
"Post Grad..						
Doctorate						
GENERAL		0	0	0	0	0
Graduate						
Graduate P..						
Illiterate						
Literate						
Not Availab..						
Others						
Post Gradu..						
SC					0	0
ST	0					