

# Overview of Sales Report 2014 - 2017

Record Count  
**442**  
↑ 30.0%

Total Sales  
**91.7K**  
↓ -13.0%

Total Profit  
**20.9K**  
↓ -15.9%

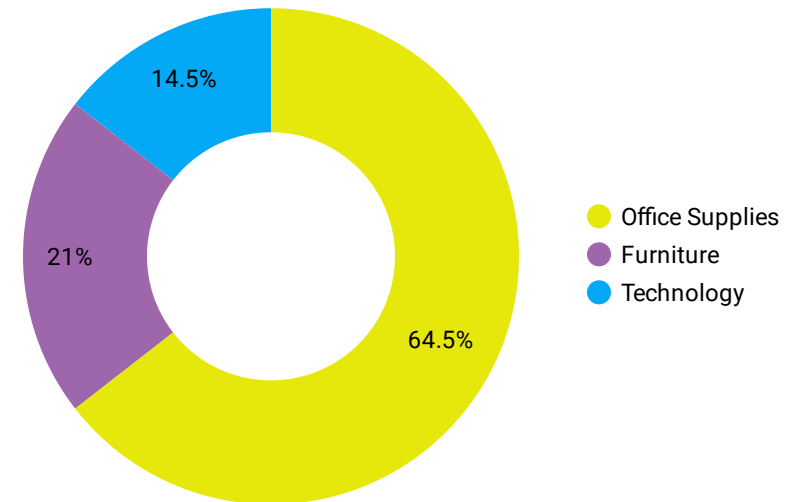
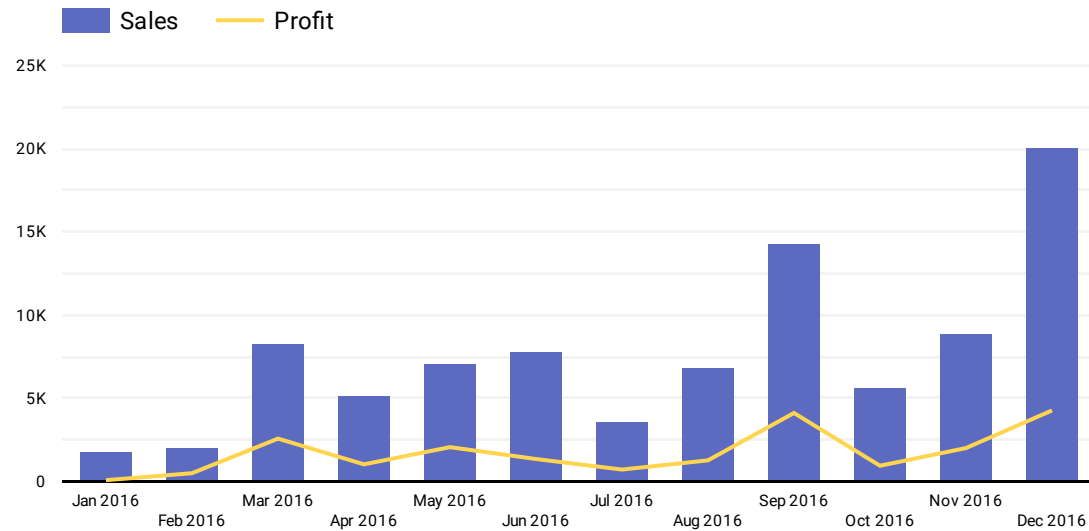
%Profit  
**22.8%**  
↓ -3.4%

Total Quantity  
**1,644**  
↑ 31.1%

Jan 1, 2016 - Dec 31, 2016

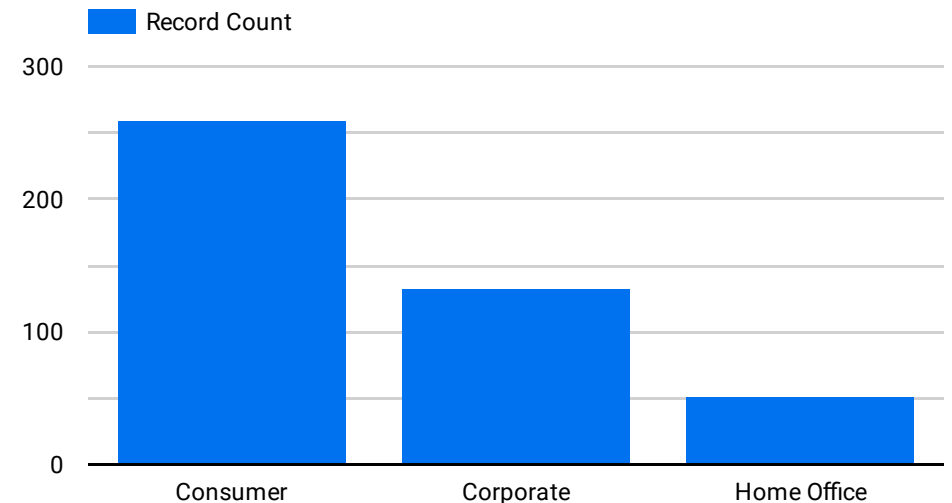
State: Washington, New York

(2)



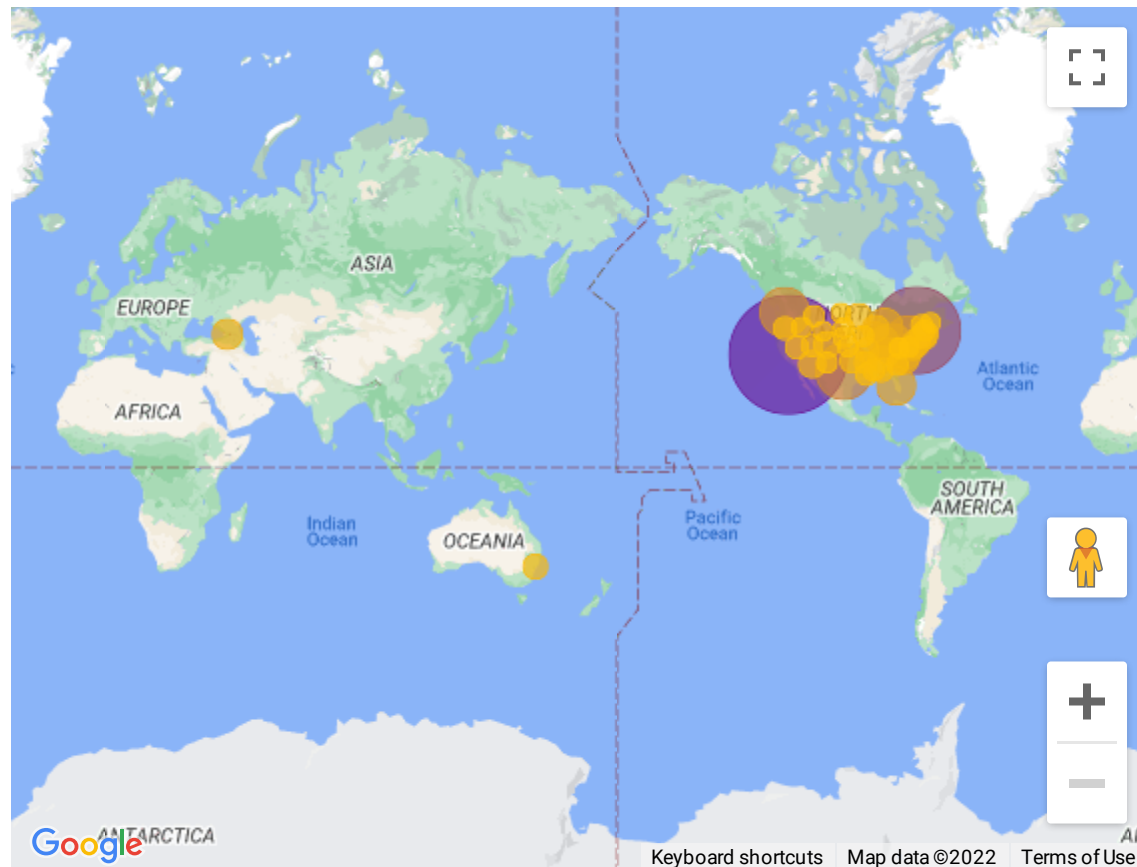
	Customer ...	Post...	State	City	Record C...	Avg Sales	Avg Pro...
1.	Kunst Miller	10035	New York	New York ...	7	90.43	7.84
2.	Greg Tran	98105	Washing...	Seattle	7	167.06	42.49
3.	Edward Hooks	98103	Washing...	Seattle	7	215.15	19.07
4.	Dennis Kane	98105	Washing...	Seattle	7	93.77	23.35
5.	Ted Butterfield	12180	New York	Troy	7	93.58	14.61
6.	Maxwell Schw...	98105	Washing...	Seattle	6	266.64	19.18
7.	Beckv Martin	10024	New York	New York ...	6	101.84	15.11

1 - 100 / 220



# Overview of Sales Report 2014 - 2017

Segment ▼



Sales 919.91 • 457,687.63

Sales 919.91 457,687.63

