

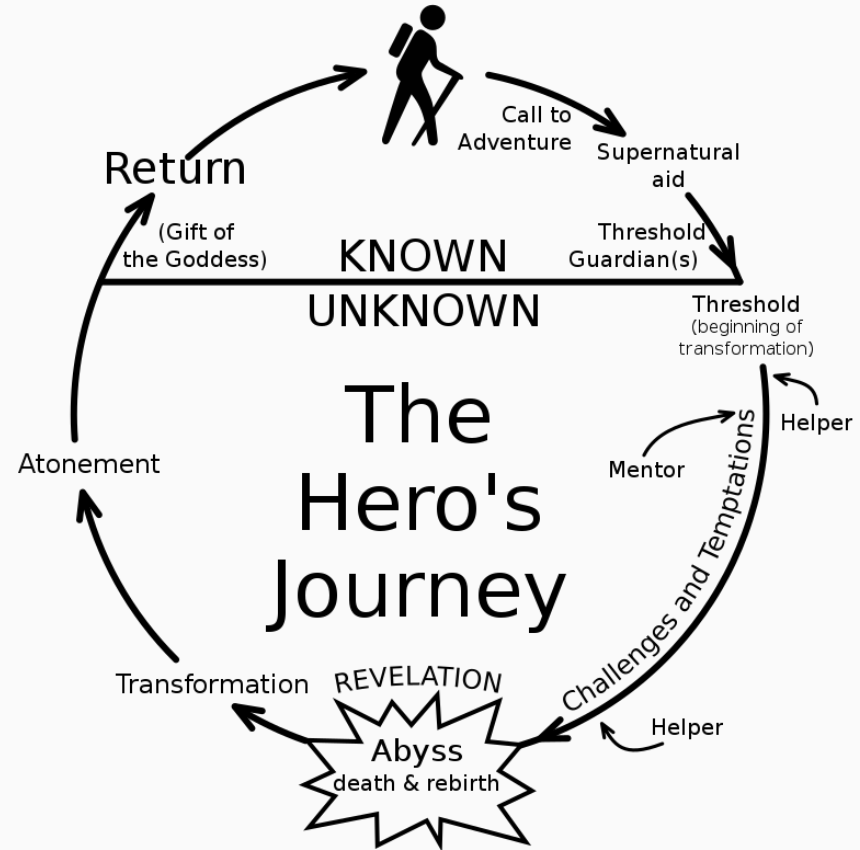
Key Lessons on Presentations

By Dan Rupp



Tell your story

- How did you go from idea to results
- What struggles did you face (what decisions did you make)
- How did you get over them

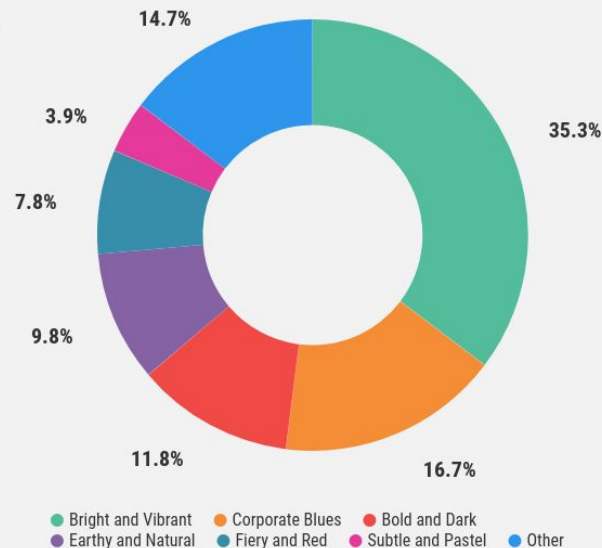


- What is your project trying to do?
- Who cares?
- What are you testing

Preferred Color Palettes of Public Speakers

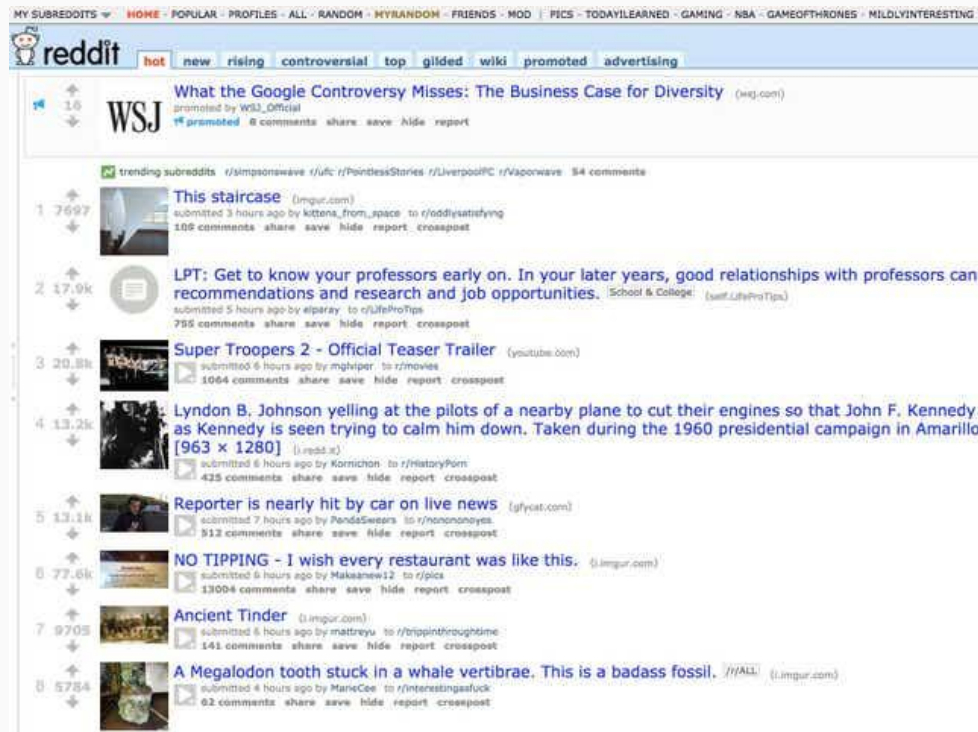
Bright and vibrant color palettes ranked the highest with 35.3% of speakers leaning towards this option.

Only 3.9% said they preferred more subtle and pastel tones.



Introduce Your Data

- What is your data?
- How much do you have?



Show your tech

galvanize



QuiBids



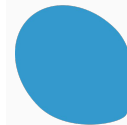
BidTracker



BeautifulSoup

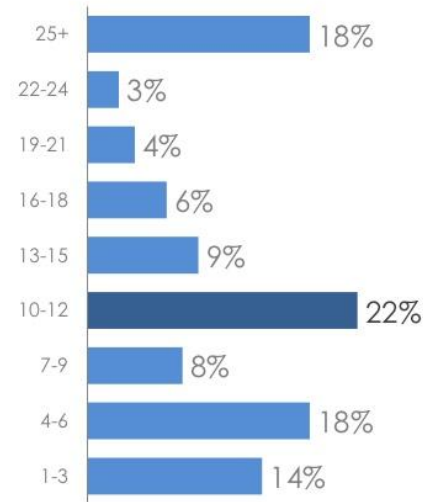


Imbalanced-learn



- State your test and the results
- Use graphs and charts to highlight your findings

How many presentations do you **deliver** per year?



- In the future I will
 - X
 - Y
 - Z

Thank You

galvanize



Dan Rupp

Email:

Daniel.Rupp@galvanize.com

GitHub:

<https://github.com/ruppdj>

LinkedIn:

<https://www.linkedin.com/in/danrupp/>

- Do not have too many words on a page
- Memorize what you want to say and tell the audience don't have them read it
- Use pictures and graphs
- Show the relevant information
- Don't focus on how hard you worked
- Keep slides clean and simple
- Try to stick to light backgrounds and dark text