

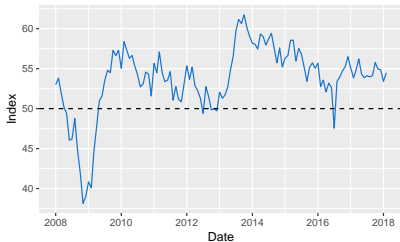
EZ econs chart pack

UK

Lead indicators - UK PMIs

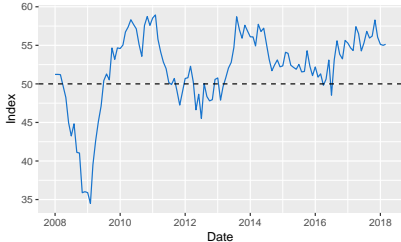
UK Composite PMI

Last: 54.47 (2018-02-01) Prev: 53.41 Chg: 1.06



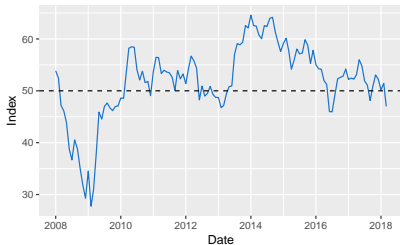
UK Manufacturing PMI

Last: 55.13 (2018-03-01) Prev: 55 Chg: 0.13



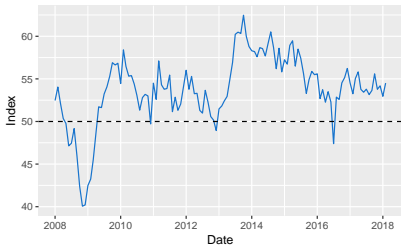
UK Construction PMI

Last: 47 (2018-03-01) Prev: 51.43 Chg: -4.43



UK Services PMI

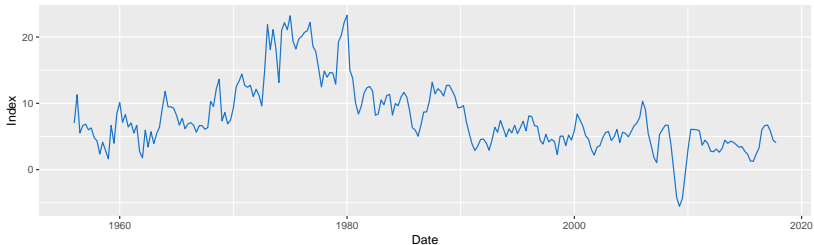
Last: 54.51 (2018-02-01) Prev: 52.95 Chg: 1.56



GDP

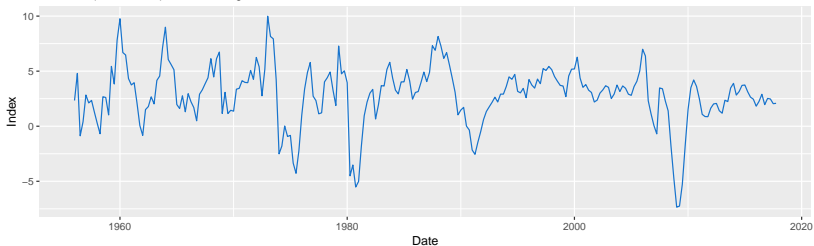
UK Nominal GDP YoY

Last: 4.07 (2017-10-01) Prev: 4.42 Chg: -0.35



UK Real GDP YoY

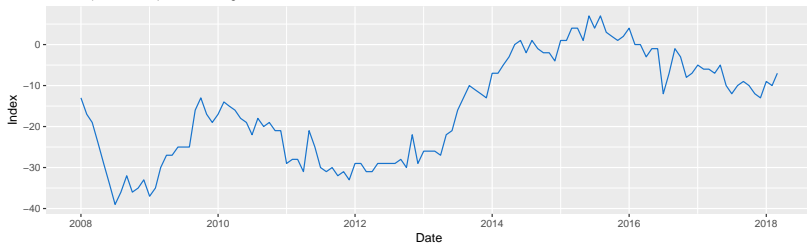
Last: 2.08 (2017-10-01) Prev: 2.05 Chg: 0.03



Consumption

GfK Consumer Survey

Last: -7 (2018-03-01) Prev: -10 Chg: 3.00



Nationwide Price Index

Last: 2.05 (2018-03-01) Prev: 2.16 Chg: -0.10



Investments

Govt

Exports

Imports

Eurozone

Headlines

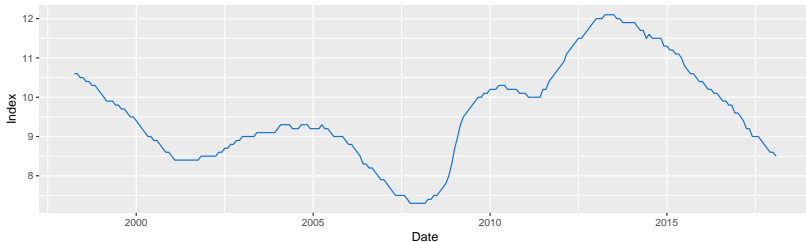
EZ Core Inflation

Last: 1.03 (2018-03-01) Prev: 1.01 Chg: 0.03



EZ Unemployment Rate

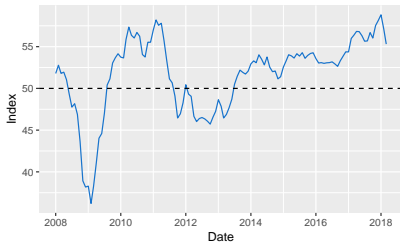
Last: 8.5 (2018-02-01) Prev: 8.6 Chg: -0.10



EZ PMIs

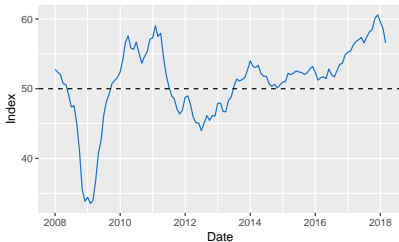
EZ Composite PMI

Last: 55.31 (2018-03-01) Prev: 57.11 Chg: -1.81



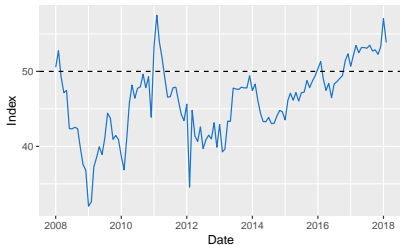
EZ Manufacturing PMI

Last: 56.56 (2018-03-01) Prev: 58.58 Chg: -2.02



EZ Construction PMI

Last: 53.87 (2018-02-01) Prev: 57.03 Chg: -3.17



EZ Services PMI

Last: 55.01 (2018-03-01) Prev: 56.18 Chg: -1.18

