

Allwardt, Vanessa

From: Zhouwen Liu <zhouwen.liu@vumc.org>
Sent: Monday, October 18, 2021 10:04 PM
To: Liu, Zhouwen; Chipps, Teresa M; Allwardt, Vanessa; Lynch, Christian E; Hartert, Tina; Sutton, Christopher; Folad, Wais S; Martin, Lisa Diane; Goodman, Kayla; Russell, Patty B; Vietmeyer, Christina Audrey batts; Kreider, Loren P; Blackshere, Talissa
Subject: Weekly Retention Report 2021-10-18

Follow Up Flag: Follow up
Flag Status: Flagged

CANOE Retention

	Overall	October	September
CANOE Consented	43	1	9
CANOE Screened	60	1	5
CANOE Approached	171	9	24
CANOE Workbench Review	312	15	24
Excluded	183	2	4
Withdraws	3	0	1
Placenta Collection	12	1	2
Cord Blood Collection	3	1	0
RSVO Consented	20	5	7
RSVO Approached	21	5	6

ECHO Visit Retention

	Total	Cohort A	Cohort B
ECHO only consented	658	277	381
• Consent refused	175	102	73
ECHO only assented	375	171	204
• Approached, not yet consented/ refused	94	52	42
• Assent refused	28	11	17
Projected Enrollment, March 1 st 2021 Goal	627		
Projected Enrollment, July 1 st 2021 Goal	835		
Projected Enrollment, September 1 st 2021 Goal	940		
Projected Enrollment, September 1 st 2022 Goal	1128		
Percent of Projected Enrollment Consented:	58.33%		

Percent of Projected Enrollment assented:	33.24%		
Number of consents needed to reach final Goal:	470		
Visit Completed	162	63	99

INSPIRE 6 Year/ECHO-CREW 5-7 Year Visit Retention

Date	2021-10-18
Total consented for ECHO-CREW	1334
Withdrawals from CREW:	19
Exclusions from CREW:	No documentation to pull this data point

Last 2 week totals		
	Week: 2021-10-03 ~ 2021-10-09	Week: 2021-10-10 ~ 2021-10-16
6 year surveys	0	0
6 year visits	0	0
6 year successful blood draws	0	0
6 year blood refusals	0	0
7 year surveys	0	0
8 year surveys	2	0
8 year visits	3	1
8 year successful blood draws	2	1
8 year blood refusals	1	0
ECHO visits	4	4
Microbiome visits	0	0

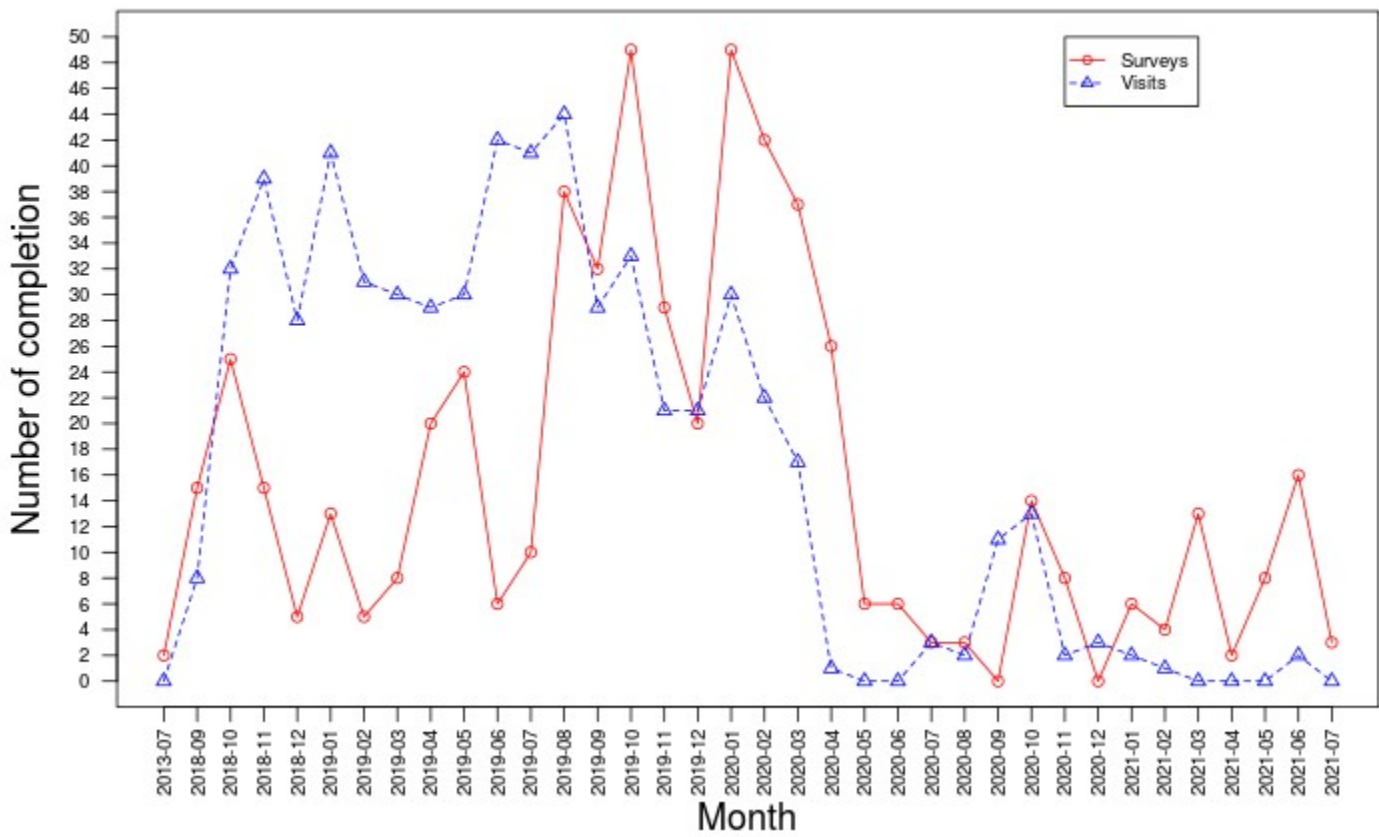
Totals (Cohort A&B)	
Total in-person visits complete:	608
Total survey only complete:	561
In person visits remaining:	122
Survey only remaining:	18
Total 5-7 Year surveys/visits Complete (count, percentage)	1169, (88%)
Total Consented for in-person visits:	897
Total Consented for surveys only:	437
Total	1334

	Cohort A (numbers are final)	Cohort B (numbers are final)
Total Consented for in-person visits:	344	553
Total Assented:	78	10
# Refused Assent:	0	0
# in-person visits complete	282	326
Visits remaining:		122
Total consented for survey only:	211	226
# survey only complete:	248	313
Survey only remaining:		18
# e-surveys complete:	22	107
Invalid contact	13	29
# of missed visits/surveys:	25	140
COHORT TOTAL % COMPLETE:	25	70

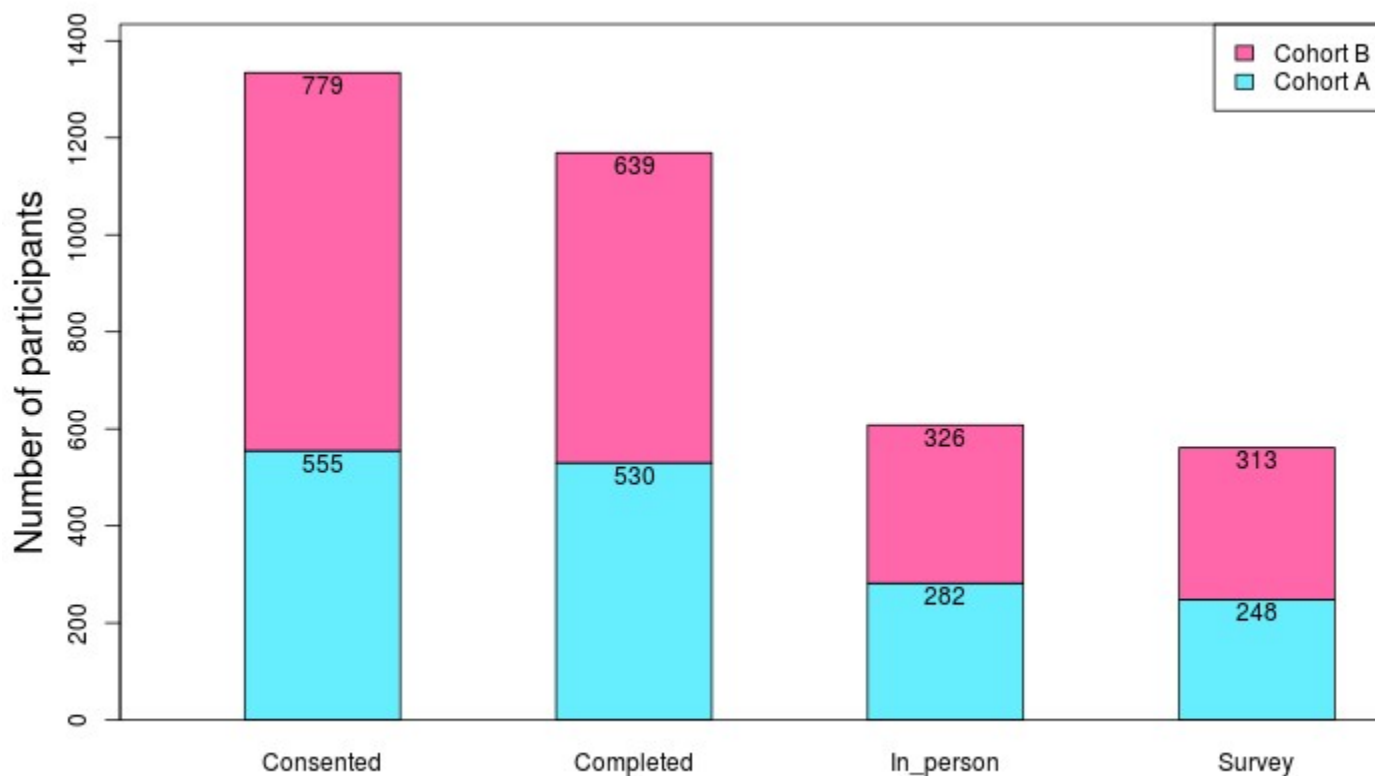
Completion by Month

Month	Surveys	Visits
2013-07	2	0
2018-09	15	8
2018-10	25	32
2018-11	15	39
2018-12	5	28
2019-01	13	41
2019-02	5	31
2019-03	8	30
2019-04	20	29
2019-05	24	30
2019-06	6	42
2019-07	10	41
2019-08	38	44
2019-09	32	29
2019-10	49	33
2019-11	29	21
2019-12	20	21
2020-01	49	30
2020-02	42	22
2020-03	37	17
2020-04	26	1
2020-05	6	0
2020-06	6	0
2020-07	3	3
2020-08	3	2

2020-09	0	11
2020-10	14	13
2020-11	8	2
2020-12	0	3
2021-01	6	2
2021-02	4	1
2021-03	13	0
2021-04	2	0
2021-05	8	0
2021-06	16	2
2021-07	3	0
Total	562	608



Echo 5-7 year completion status



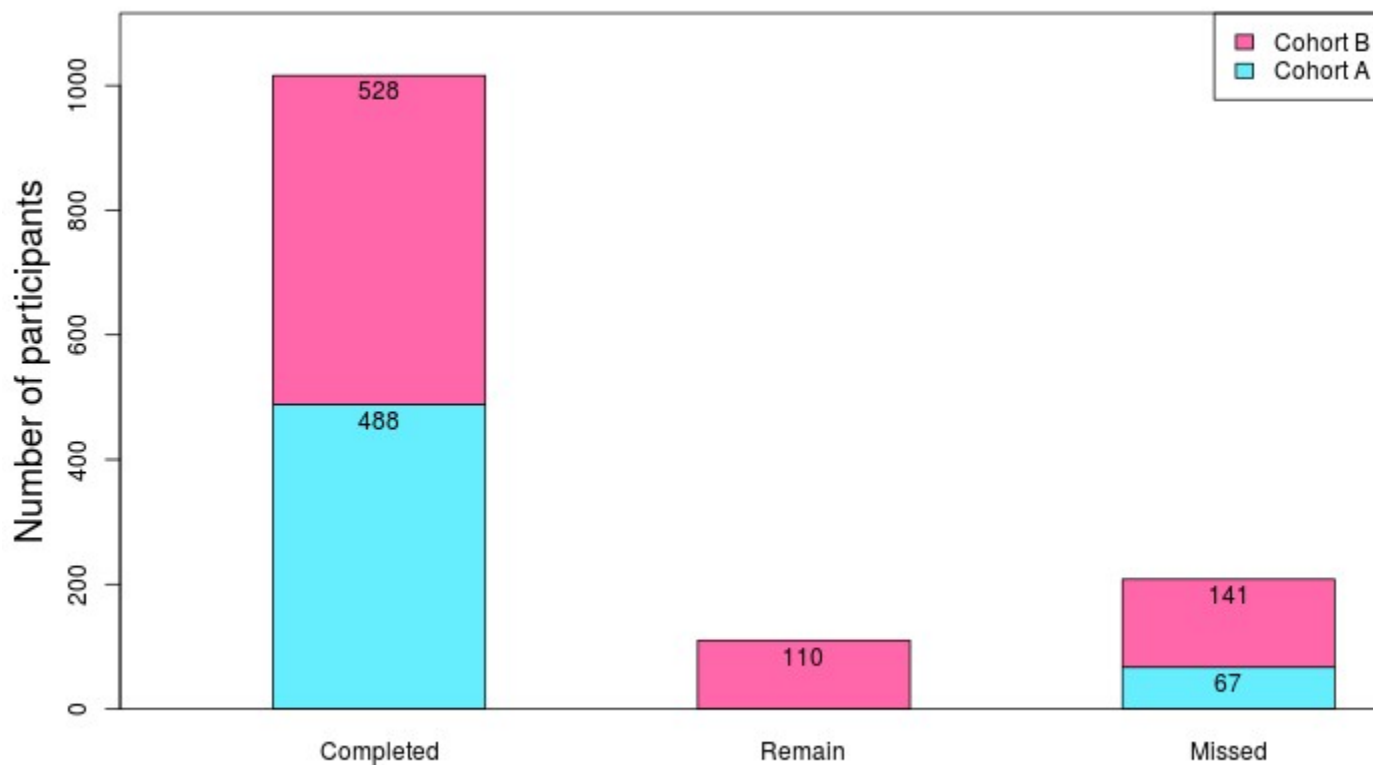
INSPIRE 7 Year Visit Retention

Total consented for 7 year	1334
Total 7 year complete (%)	1016 (76.16%)
Total 7 year remaining	110
Total 7 year missed	208

	Cohort A	Cohort B
Total Consented for 7 yrs	555	779
7 yrs complete (%)	488 (87.93%)	528 (62.64%)
# e-surveys complete:	184	482

Total eligible for 7YS:	0	42
# of missed survey	67	141
Total 7YS Remaining:	0	110

INSPIRE 7 year completion status



INSPIRE 8 Year/ECHO-CREW 8-10 Year Visit Retention

	Cohort A	Cohort B
Total Consented for in-person visits:	344	553
• Total Assented:	78	10
• Refused Assent:	0	0
In-person visits complete	0	0
• Visits remaining:	254	25
Total consented for survey only:	211	226
• Survey only complete:	193	20

• e-surveys complete:	137	19
• Survey only remaining:	43	206
Total complete percentage	34.77%	2.57%