

Navigation

Home

Action

Details



HR Dashboard

Full Insight

Total Employees

1,470

Males



882
60%

Females



588
40%

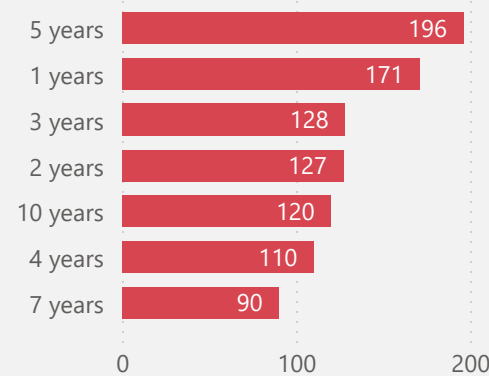
Due For Promotion

72
4.90%

Not Due

1,398
95.1%

Service Year



On Service

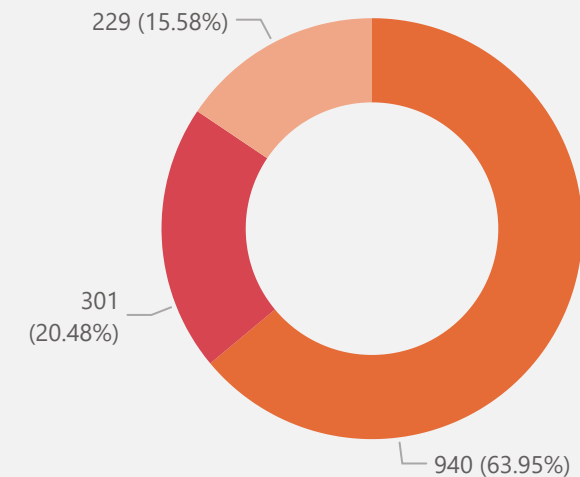
1,353
92.0%

Retreanch

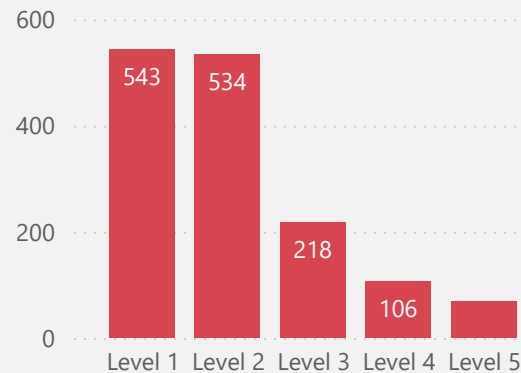
117
8.0%

Total Emp by Distance Status

Very close Close Very far



Job Level



HR Dashboard

Full Insight

Total Employees

1,470

Males



882
60%

Females



588
40%

Employee name Due for Promotion

Adelaide L Harrop	1
Aiko Blossom	1
Alexis Q Grose	1
Aliza X Sammons	1
America V Lobel	1
Amiee Z Chaffins	1
Andrew Detweiler	1
Brendon E Mone	1
Buck H Rancourt	1
Candelaria Zajicek	1
Carlotta T Ryles	1
Carmelia E Bergeron	1
Carolin T Loya	1
Carolynn V Moynihan	1
Cecily D Houser	1
Celine Baskin	1
Christie Rodger	1

Total 72

Employee name Will be retrench

Adalberto W Creek	1
Adelaide L Harrop	1
Alexis Q Grose	1
Allyn O Farrior	1
America V Lobel	1
Amiee Z Chaffins	1
Andrew Detweiler	1
Asa E Kunze	1
August C Navarette	1
Bell N Molinaro	1
Bennie E Manfredi	1
Benny S Brinker	1
Bernie M Kish	1
Brendon E Mone	1
Bridget D Spadaro	1
Buck H Rancourt	1
Cameron A Chamberland	1

Total 117

Those are the
set of
employees that
would either
need to be
promoted or
retired

Navigation

Home

Action

Details



HR Dashboard

Full Insight

Total Employees

1,470

Males



882
60%

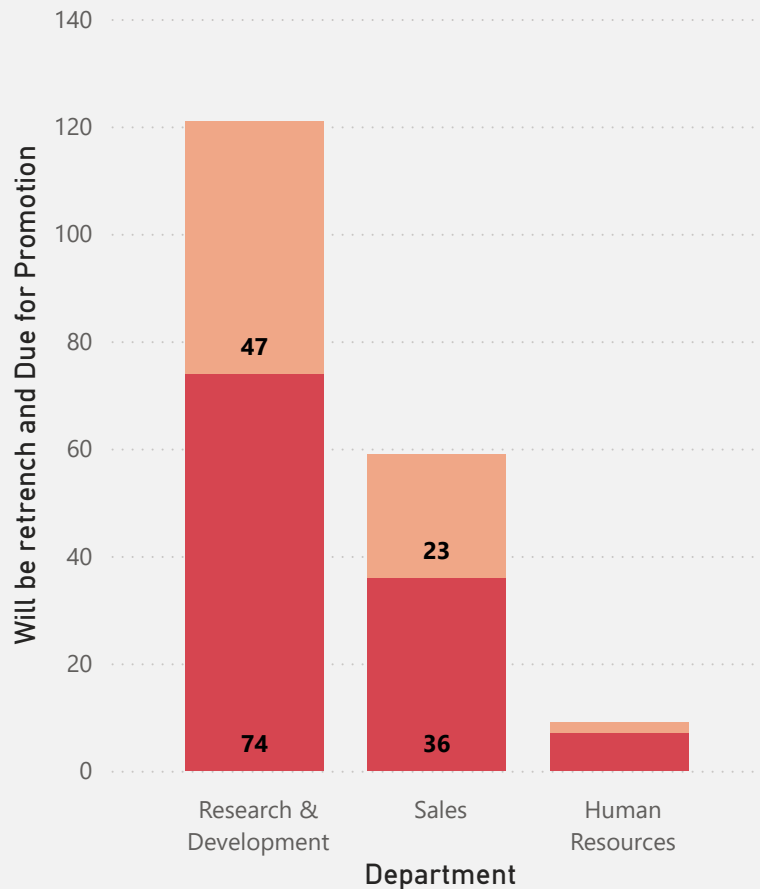
Females



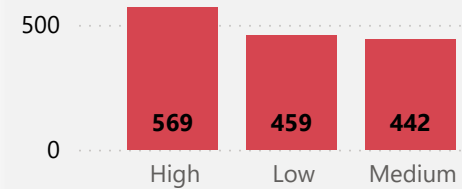
588
40%

Will be retrench and Due for Promotion by Department

● Will be retrench ● Due for Promotion

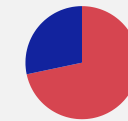


Total Emp by Job Satisfaction



Total Emp by OverTime

● No ● Yes



High Rated

84.63%

Low Rated

15.37%

JobRole

JobRole	Total Emp	Will be retrench	Due for Promotion
Healthcare Representative	131	13	16
Human Resources	52	1	0
Laboratory Technician	259	5	3
Manager	102	44	22
Manufacturing Director	145	9	4
Research Director	80	20	8
Research Scientist	292	5	3
Sales Executive	326	20	16
Sales Representative	83	0	0
Total	1,470	117	72