

For the Love of Chess



By Chris Everts
March 18, 2022



DATA BACKGROUND

SOURCE

- Data scraped from chess-ranking.com

DIMENSIONS

- 175,000 Rows + 21 Columns

OVERVIEW

- The data set was scraped from [chess ranking.com](http://chess-ranking.com) which included pro players who are above 1000k FIDE score along with specific country statistics

AGENDA

EXECUTIVE SUMMARY

DEEP DIVE

WOMEN STATISTICS BY COUNTRY

WOMEN PRO POPULATION



Executive Summary

Goal

Increase the popularity casual and advanced level of chess around the world

Insights

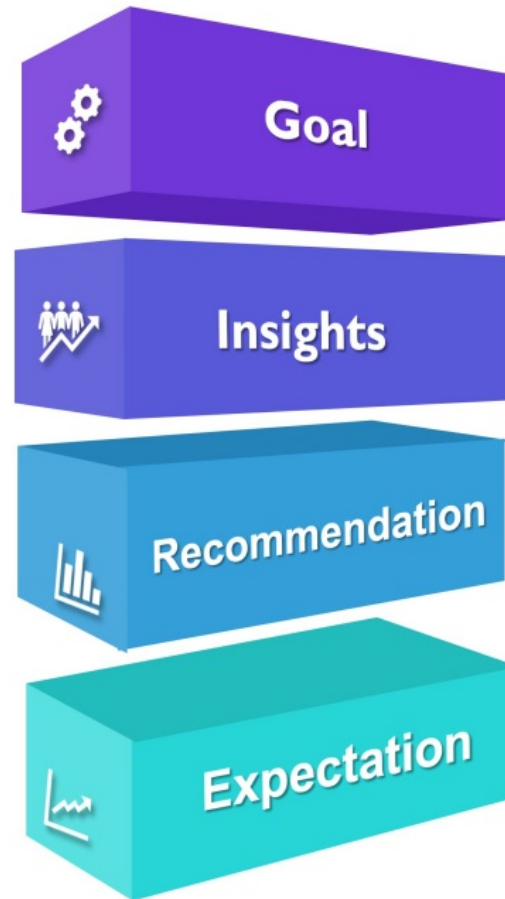
Most countries have 5k or less chess players
A tiny percentage of women make up chess players globally

Recommend

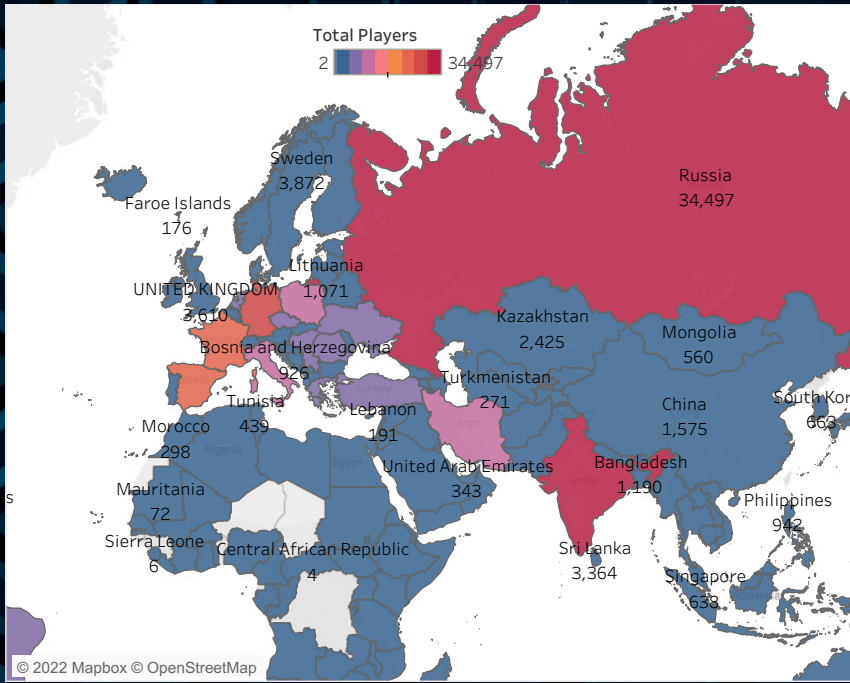
Supply physical chess sets to more countries
Spread awareness among women players
Host more chess tournaments with cash prizes

Expectation

An increase in the percentage of women pro players
Increase in the popularity of chess



Low Popularity of Chess



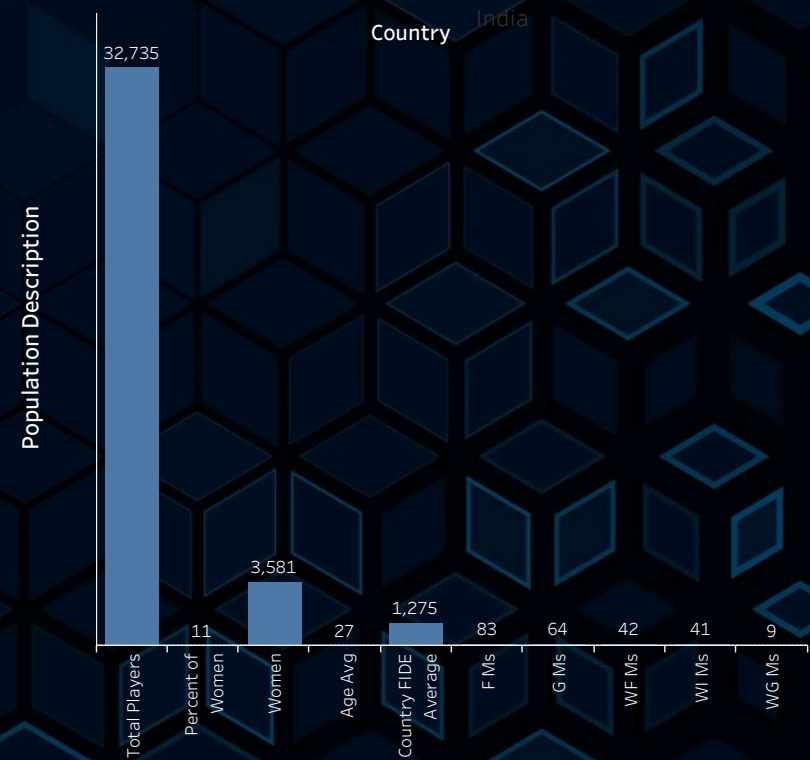
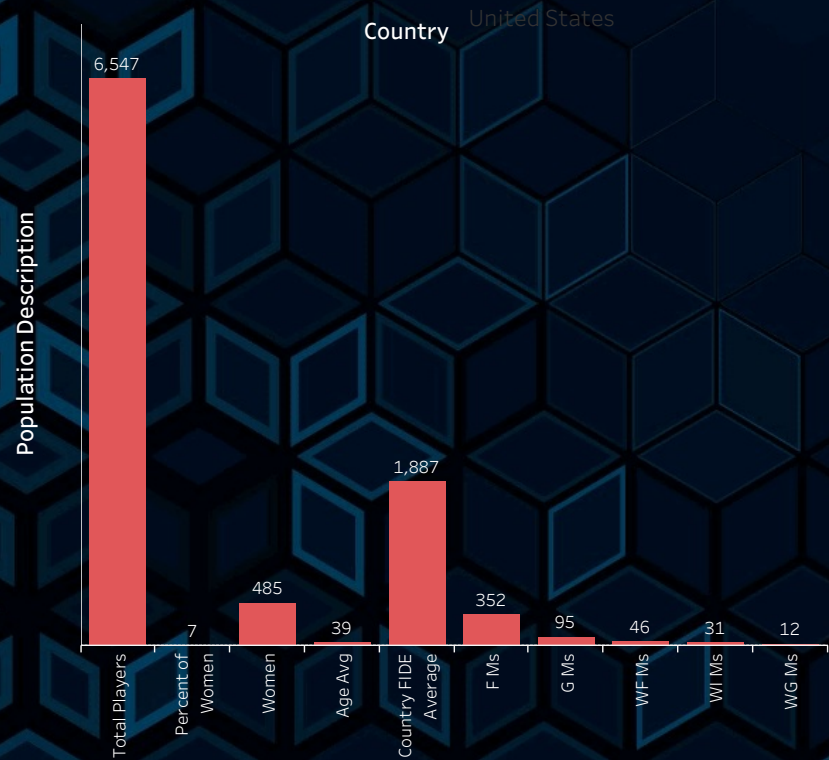
By focusing on countries that have low population of chess players we can increase the popularity of the game

High Density in Europe



A majority of players whose FIDE score is above 1,000 are located in Europe

Women Underrepresented



Women in the World

Percent of Women Chess Players



CONCLUSION

- TAKEAWAYS

- Most countries have a low-density chess population
- High concentration of players centralized in Europe
- Women are very underrepresented in the world when it comes to chess players

- RECOMMENDATIONS

- Increase access to chess sets in low chess player populations
- Create marketing strategies geared towards women
- Increase the prize pools of chess tournaments

- PREDICTIONS

- One can expect a double-digit percentage increase in new overall players as well as an increase in the female base

- WITH MORE TIME

- I would like to continue to monitor new players for the years to come and adjust strategies accordingly

APPENDIX

FIDE (*FEE-DAY*) SCORE - ONE MUST PLAY AGAINST AT LEAST FIVE FIDE-RATED CHESS PLAYERS AND SCORE AT LEAST HALF POINTS AGAINST THEM OVER A PERIOD OF NOT MORE THAN 26 MONTHS. ALSO, THE INITIAL RATING IS PUBLISHED ONLY IF IT IS 1000 OR MORE.

FM — FIDE MASTER

GM - GRANDMASTER

WFM — WOMEN

WIM — WOMEN INTERNATIONAL MASTER

WGM — WOMEN GRANDMASTER

K FACTOR- DEVELOPMENT COEFFICIENT