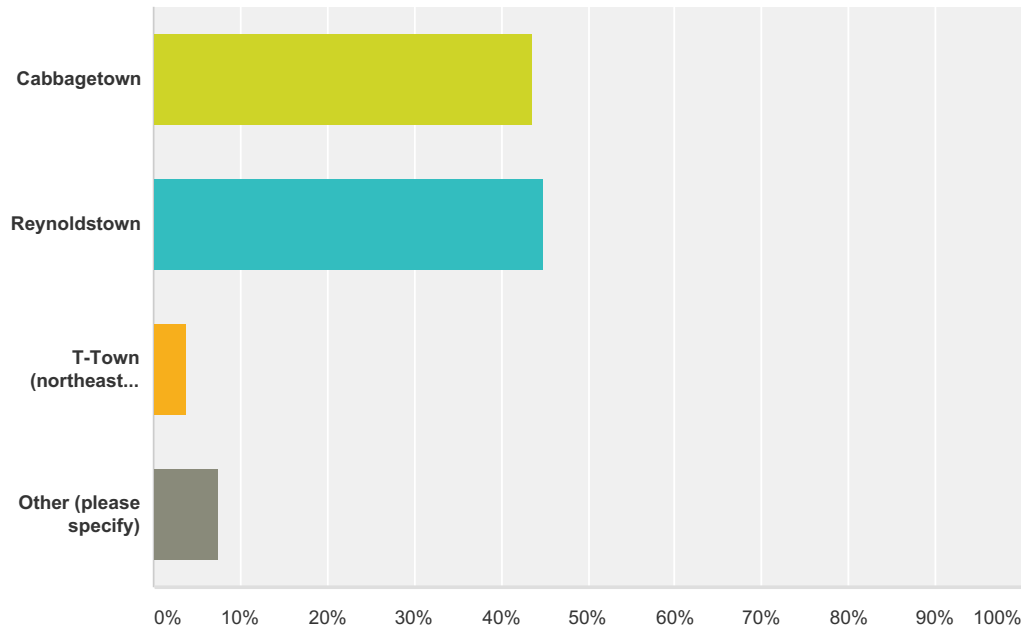


Q1 In which Atlanta neighborhood do you live?

Answered: 578 Skipped: 0



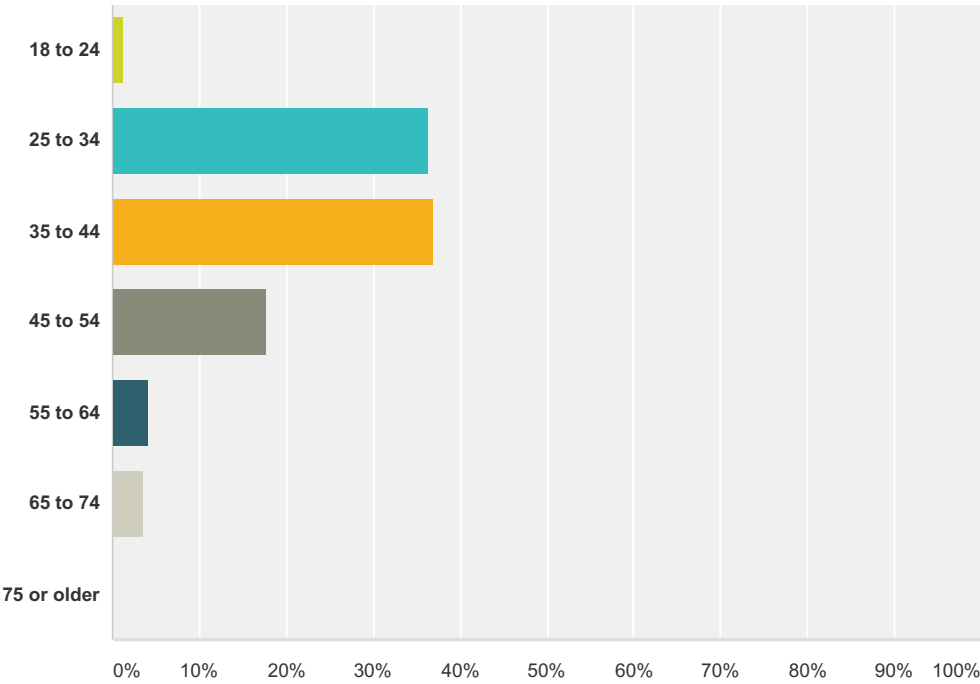
Answer Choices	Responses	
Cabbagetown	43.60%	252
Reynoldstown	44.98%	260
T-Town (northeast corner of Grant Park)	3.81%	22
Other (please specify)	7.61%	44
Total		578

**Q2 Cabbagetown and Reynoldstown
residents, please list the street on which
you live:**

Answered: 395 Skipped: 183

Q3 What is your age?

Answered: 460 Skipped: 118



Answer Choices	Responses
18 to 24	1.30%6
25 to 34	36.30%167
35 to 44	36.96%170
45 to 54	17.83%82
55 to 64	4.13%19
65 to 74	3.48%16
75 or older	0.00%0
Total	460

Q4 How many people currently live in your household OVER the age of 16?

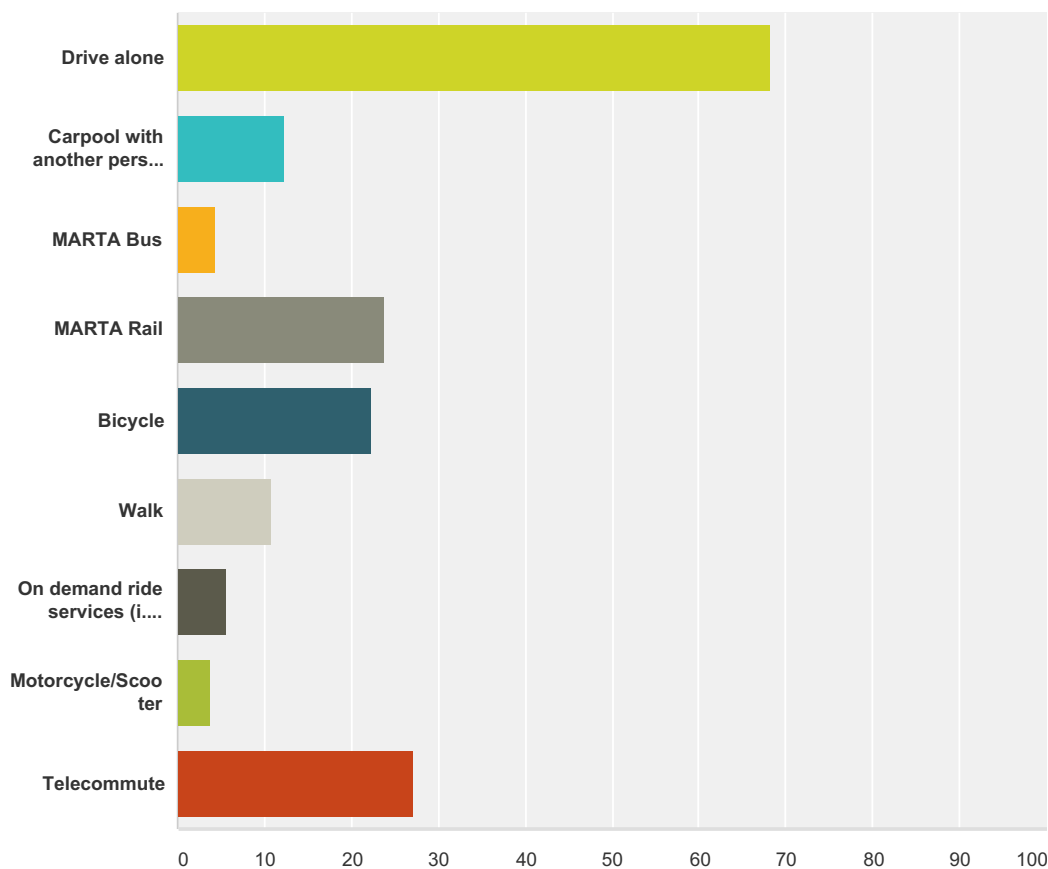
Answered: 461 Skipped: 117

Q5 How many people currently live in your household UNDER the age of 16?

Answered: 451 Skipped: 127

Q6 What percentage of your commute trips (trips to and from work) are made by the following modes (must add up to 100%):

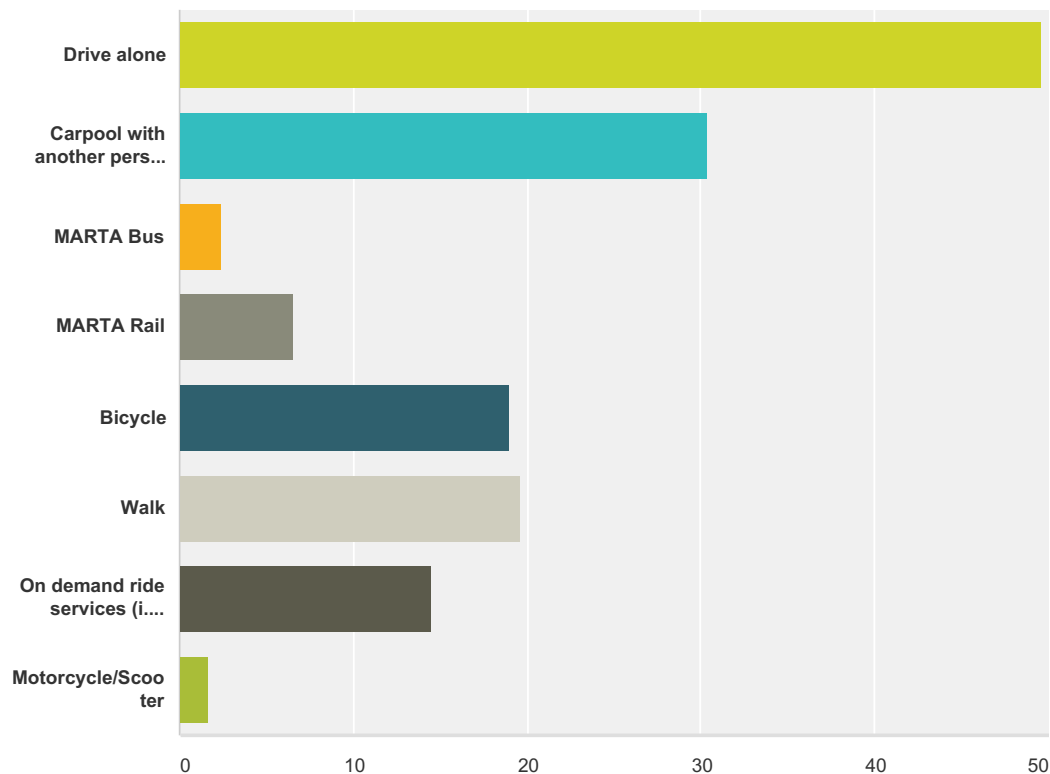
Answered: 458 Skipped: 120



Answer Choices	Average Number	Total Number	Responses
Drive alone	68	28,183	413
Carpool with another person (excluding children < 18 years)	12	1,875	151
MARTA Bus	4	491	114
MARTA Rail	24	4,318	182
Bicycle	22	3,515	157
Walk	11	1,577	144
On demand ride services (i.e Uber / Lyft Services)	6	805	143
Motorcycle/Scooter	4	385	102
Telecommute	27	4,651	172
Total Respondents: 458			

Q7 What percentage of your non-commute trips (shopping, visiting friends/family, going out, etc.) are made by the following modes (must add up to 100%):

Answered: 459 Skipped: 119



Answer Choices	Average Number	Total Number	Responses
Drive alone	50	20,480	413
Carpool with another person (excluding children < 18 years)	30	8,356	275
MARTA Bus	2	231	96
MARTA Rail	7	1,102	167
Bicycle	19	4,434	234
Walk	20	6,968	356
On demand ride services (i.e Uber / Lyft Services)	15	4,178	288
Motorcycle/Scooter	2	151	90
Total Respondents: 459			

Q8 What percentage of all trips are made within Cabbagetown/Reynoldstown?

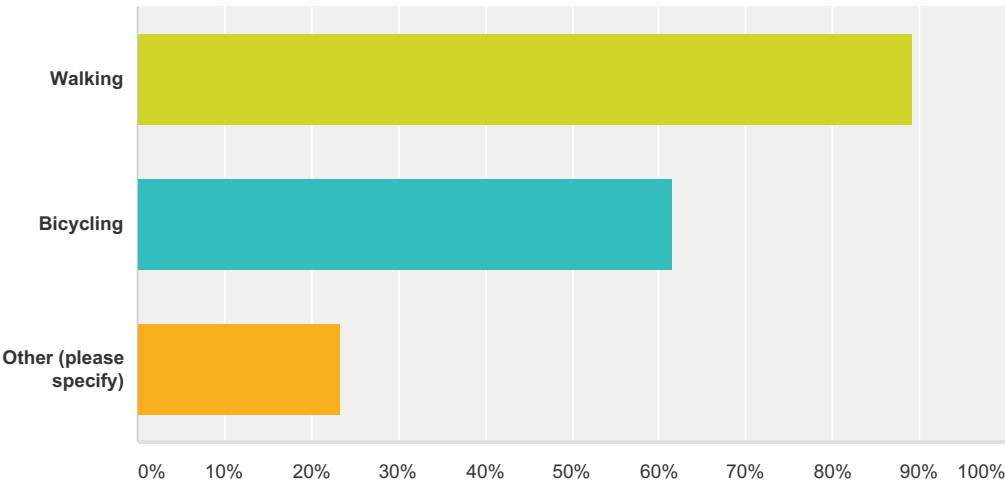
Answered: 453 Skipped: 125

Q9 For all your trips outside the neighborhood, what is your most common destination neighborhood or city?

Answered: 444 Skipped: 134

Q10 Which of the following activities do you engage in for recreational purposes?

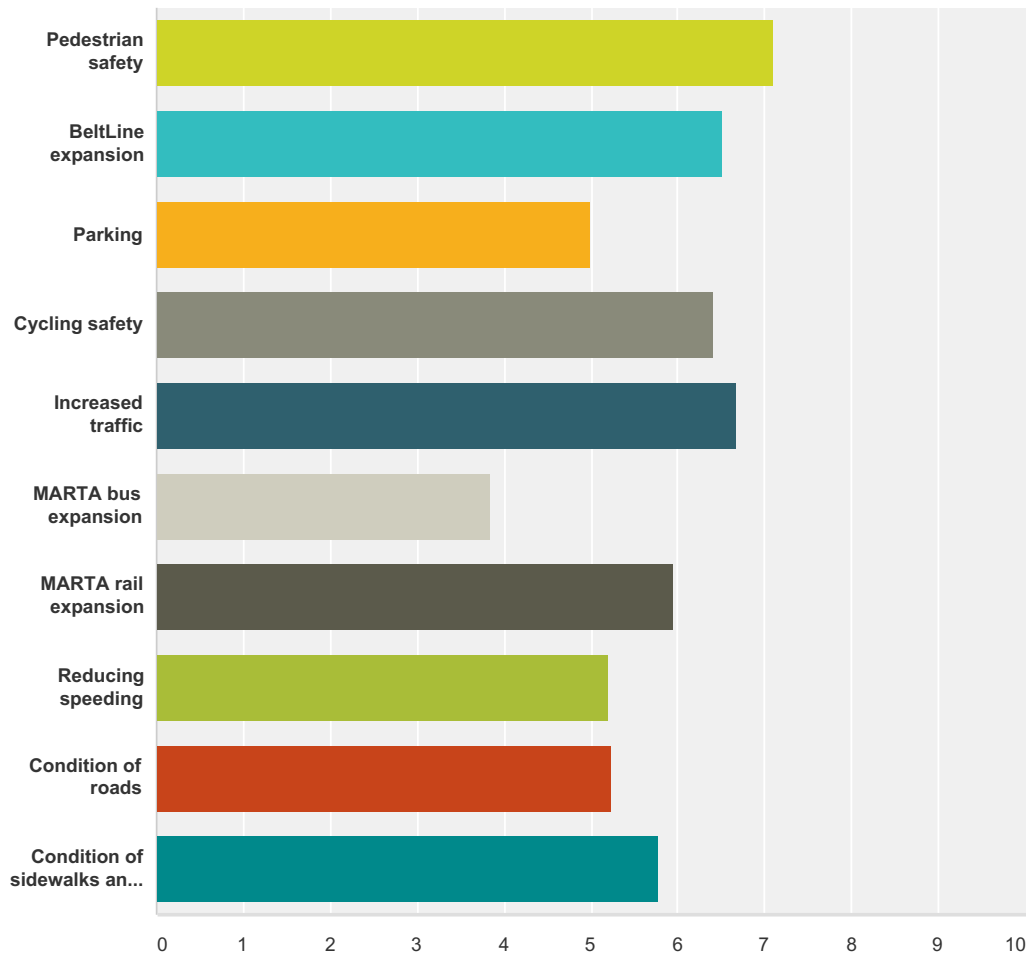
Answered: 455 Skipped: 123



Answer Choices	Responses
Walking	89.23%406
Bicycling	61.54%280
Other (please specify)	23.30%106
Total Respondents: 455	

Q11 Please rank the top transportation issues that concern you: (If the issue does not apply, select N/A option to exclude the issue from your ranking list)

Answered: 459 Skipped: 119



	1	2	3	4	5	6	7	8	9	10	N/A	Total	Score
Pedestrian safety	17.27% 76	14.55% 64	16.82% 74	10.91% 48	13.41% 59	10.23% 45	7.27% 32	3.64% 16	2.73% 12	0.68% 3	2.50% 11	440	7.10
BeltLine expansion	14.16% 63	13.03% 58	12.81% 57	12.36% 55	8.99% 40	9.44% 42	7.87% 35	7.19% 32	6.97% 31	2.02% 9	5.17% 23	445	6.52
Parking	10.19% 44	5.09% 22	7.64% 33	7.41% 32	6.48% 28	7.64% 33	8.80% 38	12.04% 52	11.11% 48	12.73% 55	10.88% 47	432	4.98
Cycling safety	10.25% 45	15.03% 66	11.39% 50	11.16% 49	12.07% 53	8.66% 38	11.62% 51	7.74% 34	4.78% 21	1.59% 7	5.69% 25	439	6.40
Increased traffic	23.65% 105	12.39% 55	8.56% 38	9.46% 42	9.23% 41	7.43% 33	5.41% 24	5.63% 25	7.66% 34	5.63% 25	4.95% 22	444	6.68
MARTA bus expansion	4.64% 20	3.25% 14	4.18% 18	3.02% 13	4.87% 21	7.19% 31	8.58% 37	8.82% 38	12.76% 55	21.35% 92	21.35% 92	431	3.85

MARTA rail expansion	9.28% 40	12.06% 52	8.58% 37	10.44% 45	10.44% 45	10.90% 47	9.51% 41	8.58% 37	9.05% 39	2.55% 11	8.58% 37	431	5.96
Reducing speeding	5.52% 24	9.66% 42	8.28% 36	8.74% 38	9.20% 40	8.05% 35	14.25% 62	12.18% 53	8.74% 38	8.51% 37	6.90% 30	435	5.20
Condition of roads	2.95% 13	7.26% 32	10.88% 48	11.56% 51	10.88% 48	11.79% 52	15.19% 67	13.38% 59	9.07% 40	4.76% 21	2.27% 10	441	5.23
Condition of sidewalks and curb ramps	4.03% 18	8.72% 39	13.20% 59	15.44% 69	13.65% 61	14.99% 67	6.49% 29	12.08% 54	6.71% 30	2.91% 13	1.79% 8	447	5.78

Q12 Please list any other transportation issues that are of concern to you if not on the list above:

Answered: 160 Skipped: 418

**Q13 Please add any solutions you may have
regarding transportation:**

Answered: 199 Skipped: 379