

Storyboard Template for Multimedia Product Development

Client Name

K-5 Educators

Project Title

Makerspace

Last Update

5/28/18

Name of Designer

CADS

Page number

1

Basic page type:

Homepage

Font type & size

Header: Arial 54 pt
Navigation Toolbar:
Comfortaa 12 pt
Search Box: Arial 12 pt
Hyperlink Boxes: Comfortaa
14 pt

Color specs.:

Slide Background: Cyan
Website Background:
White
Header: Dark Blue 2
with outline Dark Blue 1
Toolbar: Dark Blue 2
Search: Black
Bottom Hyperlinks:
Black

Description of Copy text:

Makerspace

Search

Home, What is a makerspace?,
Curriculum in a makerspace,
implement a makerspace

Online Learning Menu

No Makerspaces in a Box!

The Maker Journey Begins

User Interactions:

Toolbar Tabs, Hyperlinks under
pictures

Hyper Links

Online Learning Menu , No
Makerspaces In a Box!, The
Maker Journey Begins

Audio inclusion and controls:

None

Video inclusion and controls:

None



Team CADS



Makerspace

Search

Home


What is a
makerspace?

Curriculum in a
makerspace

Implement a
makerspace



Online Learning
Menu



No
Makerspaces In
a Box!



The Maker
Journey Begins

Storyboard Template for Multimedia Product Development

Client Name

K-5 Educators

Project Title

Makerspace

Last Update

5/28/18

Name of Designer

CADS

Page number

2

Basic page type:

What is a makerspace?

Font type & size

Header: Arial 54 pt
Navigation Toolbar:
Comfortaa 12 pt
Search Box: Arial 12 pt
Subheader: Comfortaa
23pt
Body Text: Comfortaa
11pt

Color specs.:

Slide Background:Cyan
Website Background:
White
Header: Dark Blue 2
with outline Dark Blue 1
Toolbar: Dark Blue 2
Search: Black
Sub Header: Gradient
Fill of Cyan and Dark
Blue
Body Text: Black

Description of Copy text:

Makerspace

search

Home, What is a makerspace?, Curriculum in a
makerspace, implement a makerspace

Welcome to Module 1: What is a Makerspace?

During this first Module, you will demonstrate a
working knowledge of makerspaces by describing
the function of a makerspace and discussing the
implementation of a makerspace.

If you are unfamiliar with what a makerspace is, how
it can be used, who can use it, and why you should
even care? You are in the right place!

Go to Google. No, really! Google image search
“Makerspace”... What do you notice? You may
notice the open spaces with organized storage for
tons of “stuff”. You may notice pictures of smiling or
focused children and adults all with hands engaged
in various tasks. Now, want to find gold? Search
“Makerspace” on Pinterest!

User Interactions:

Toolbar tabs, home button, next tab

Hyper Links

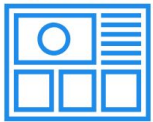
Toolbar tabs, Next arrow, Home
key, Search bar

Audio inclusion and controls:

Video inclusion and controls:



Team CADS



Makerspace

[Home](#)[What is a makerspace?](#)[Curriculum in a makerspace](#)[Implement a makerspace](#)

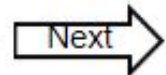
Welcome to Module 1: What is a Makerspace?

During this first Module, you will **demonstrate** a working knowledge of makerspaces by **describing** the function of a makerspace and **discussing** the implementation of a makerspace.

If you are unfamiliar with what a makerspace is, how it can be used, who can use it, and why you should even care? You are in the right place!

Go to Google. No, really! Google image search "Makerspace"...

What do you notice? You may notice the open spaces with organized storage for tons of "stuff". You may notice pictures of smiling or focused children and adults all with hands engaged in various tasks. Now, want to find gold? Search "Makerspace" on Pinterest!

[Next](#)

Storyboard Template for Multimedia Product Development

Client Name

K-5 Educators

Project Title

Makerspace

Last Update

5/28/18

Name of Designer

CADS

Page number

3

Basic page type:

What is a makerspace?

Font type & size

Header: Arial 54 pt
Navigation Toolbar:
Comfortaa 12 pt
Search Box: Arial 12 pt
Subheader: Comfortaa
23pt
Body Text: Comfortaa
12pt

Color specs.:

Slide Background:Cyan
Website Background:
White
Header: Dark Blue 2
with outline Dark Blue 1
Toolbar: Dark Blue 2
Search: Black
Sub Header: Gradient
Fill of Cyan and Dark
Blue
Body Text: Dark Blue 2

Description of Copy text:

Makerspace

search

Home, What is a makerspace?, Curriculum
in a makerspace, implement a makerspace

Activity 1: Please watch this brief video
about Lee Elementary makerspace?

While watching, think about these questions
and write down your thoughts.

What was this makerspace used for?

What were some of the materials?

What were the students accomplishing in
the makerspace?

What standards could these activities be
linked to within your state?

User Interactions:

Toolbar tabs, home button, next tab,
back tab, play video

Hyper Links

Toolbar tabs, home button, next
tab, back tab, play video

Audio inclusion and controls:

Video inclusion and controls:

Lee Elementary Makerspace
(Client and SME will supply video
already created for the project)
<https://youtu.be/PrdG7DbA6pA>



Team CADS



Makerspace

[Home](#)[What is a makerspace?](#)[Curriculum in a makerspace](#)[Implement a makerspace](#)

Activity 1: Please watch this brief video about Lee Elementary makerspace?

While watching, think about these questions and write down your thoughts.

What was this makerspace used for?

What were the students accomplishing in the makerspace?

The Makerspace At Lee Elementary



What were some of the materials used?

What standards could these activities be linked to within your state?

[Back](#)[Next](#)

Storyboard Template for Multimedia Product Development

Client Name

K-5 Educators

Project Title

Makerspace

Last Update

5/28/18

Name of Designer

CADS

Page number

4

Basic page type:

What is a makerspace?

Font type & size

Header: Arial 54 pt
Navigation Toolbar:
Comfortaa 12 pt
Search Box: Arial 12 pt
Subheader: Comfortaa
23pt
Body Text: Comfortaa
12pt

Color specs.:

Slide Background:Cyan
Website Background:
White
Header: Dark Blue 2
with outline Dark Blue 1
Toolbar: Dark Blue 2
Search: Black
Sub Header: Gradient
Fill of Cyan and Dark
Blue
Body Text: Dark Blue 2

Description of Copy text:

Makerspace

search

Home, What is a makerspace?, Curriculum in
a makerspace, implement a makerspace

Activity 2: Please read the following articles
and add to your previous notations.

Article 1: Defining Makerspaces: What The
Research Says

Article 2: Growing Learning Communities
Through School Libraries and
Makerspaces-Creating, Constructing,
Collaborating, Contributing

Article 3: Research Roundup: Some Studies
on Making and Learning (2012)

User Interactions:

Toolbar tabs, home button, next tab,
back tab, Click articles

Hyper Links

Article 1: Defining Makerspaces: What The
Research Says

Article 2: Growing Learning Communities
Through School Libraries and
Makerspaces-Creating, Constructing,
Collaborating, Contributing

Article 3: Research Roundup: Some
Studies on Making and Learning (2012)

Front, back, home keys

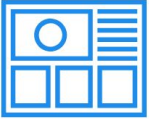
Toolbar

Audio inclusion and controls:

Video inclusion and controls:



Team CADS



Makerspace

Search

Home

What is a
makerspace?

Curriculum in a
makerspace

Implement a
makerspace

Activity 2: Please read the following articles and add to your previous notations.



[Article 1: Defining Makerspaces: What The Research Says](#)

[Article 2: Growing Learning Communities Through School Libraries and Makerspaces-Creating, Constructing, Collaborating, Contributing](#)

[Article 3: Research Roundup: Some Studies on Making and Learning \(2012\)](#)



Back

Next

Storyboard Template for Multimedia Product Development

Client Name

K-5 Educators

Project Title

Makerspace

Last Update

5/28/18

Name of Designer

CADS

Page number

5

Basic page type:

What is a makerspace?

Font type & size

Header: Arial 54 pt
Navigation Toolbar:
Comfortaa 12 pt
Search Box: Arial 12 pt
Subheader: Comfortaa
23pt

Color specs.:

Slide Background: Cyan
Website Background: White
Header: Dark Blue 2 with
outline Dark Blue 1
Toolbar: Dark Blue 2
Search: Black
Sub Header: Gradient Fill
of Cyan and Dark Blue

Description of Copy text:

Makerspace

search

Home, What is a makerspace?,
Curriculum in a makerspace,
implement a makerspace

Activity 3: Watch this brief video
and begin to make a list of how
you could begin to create a
makerspace at your school site or
within your classroom

User Interactions:

Toolbar tabs, home button, next
tab, back tab, play/stop video

Hyper Links

Front, back and home key

Toolbar

Video

Audio inclusion and controls:


Video inclusion and controls:

Advice for creating a makerspace
video (Client and SME will supply
video already created for the
project)
<https://youtu.be/ZRBEB7N4SkM>

A Web Page

https:// makerspacek5.wordpress.com/what-is-a-makerspace/

Team CADS



Makerspace

Search

Home


What is a makerspace?

Curriculum in a makerspace


Implement a makerspace

Activity 3: Watch this brief video and begin to make a list of how you could begin to create a makerspace at your school site or within your classroom

Advice for Educators Interested in Creating a Makerspace



Know Your Values



Back

Next

Storyboard Template for Multimedia Product Development

Client Name

K-5 Educators

Project Title

Makerspace

Last Update

5/28/18

Name of Designer

CADS

Page number

6

Basic page type:

What is a makerspace?

Font type & size

Header: Arial 54 pt
Navigation Toolbar:
Comfortaa 12 pt
Search Box: Arial 12 pt
Subheader: Comfortaa 30pt
Show us what you learned:
Comfortaa 18 pt Bold
Body Text: Comfortaa 18 pt
Header above video:
Comfortaa 14pt Bold

Color specs.:

Slide Background: Cyan
Website Background:
White
Header: Dark Blue 2 with
outline Dark Blue 1
Toolbar: Dark Blue 2
Search: Black
Sub Header: Gradient Fill
of Cyan and Dark Blue
Body Text: Black
Hyperlinks: blue

Description of Copy text:

Makerspace

search

Home, What is a makerspace?,
Curriculum in a makerspace,
implement a makerspace

Assessment

Show us what you learned!

1. Taking our survey by
clicking here.
2. Record a reflection video
on Flipgrid by using the
code f7777f.

User Interactions:

Toolbar tabs, home button, next tab,
back tab, play/stop video

Hyper Links

learning survey
Flip grid code
video
front/bar/home key
toolbar

Audio inclusion and controls:

Video inclusion and controls:

Build Flipgrid Tutorial (Client and
SME will supply video already
created for the project)
<https://youtu.be/hHO5rif2adc>



Team CADS



Makerspace

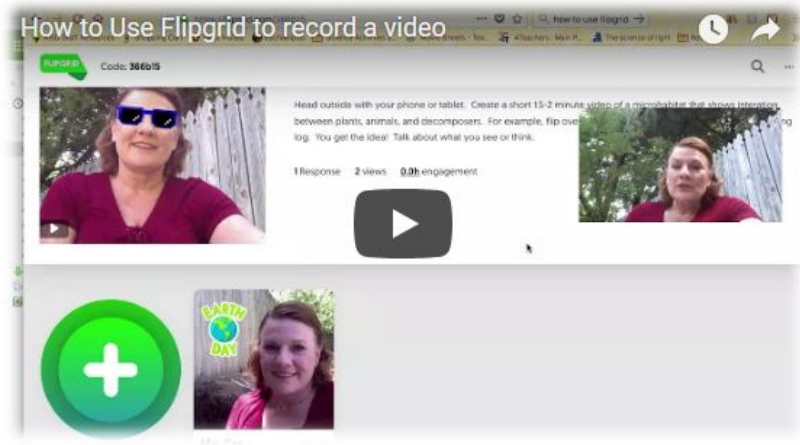
[Home](#)[What is a makerspace?](#)[Curriculum in a makerspace](#)[Implement a makerspace](#)

Assessment

Show us what you learned!

1. Taking our survey by clicking [here](#).
2. Record a reflection video on Flipgrid by using the code [f7777f](#).

Watch the video to learn how to record your own Flipgrid!

[Back](#)[Next](#)