

Σχολή Πολιτικών Μηχανικών Ε.Μ.Π.

**Εργαστήριο Ψηφιακής Τεχνολογίας
για Τεχνικά Έργα**

**Οδηγίες εγκατάστασης της
ιδρυματικής άδειας του MATLAB**



Πλοηγηθείτε στη σελίδα
<https://mathworks.com/login>,
πληκτρολογήστε το email σας στο ΕΜΠ και
πατήστε το κουμπί “Next”.

MathWorks Account Sign In

mathworks.com/login

MathWorks®

MathWorks Account

Sign in to your MathWorks Account or create a new one.

MathWorks®

Email

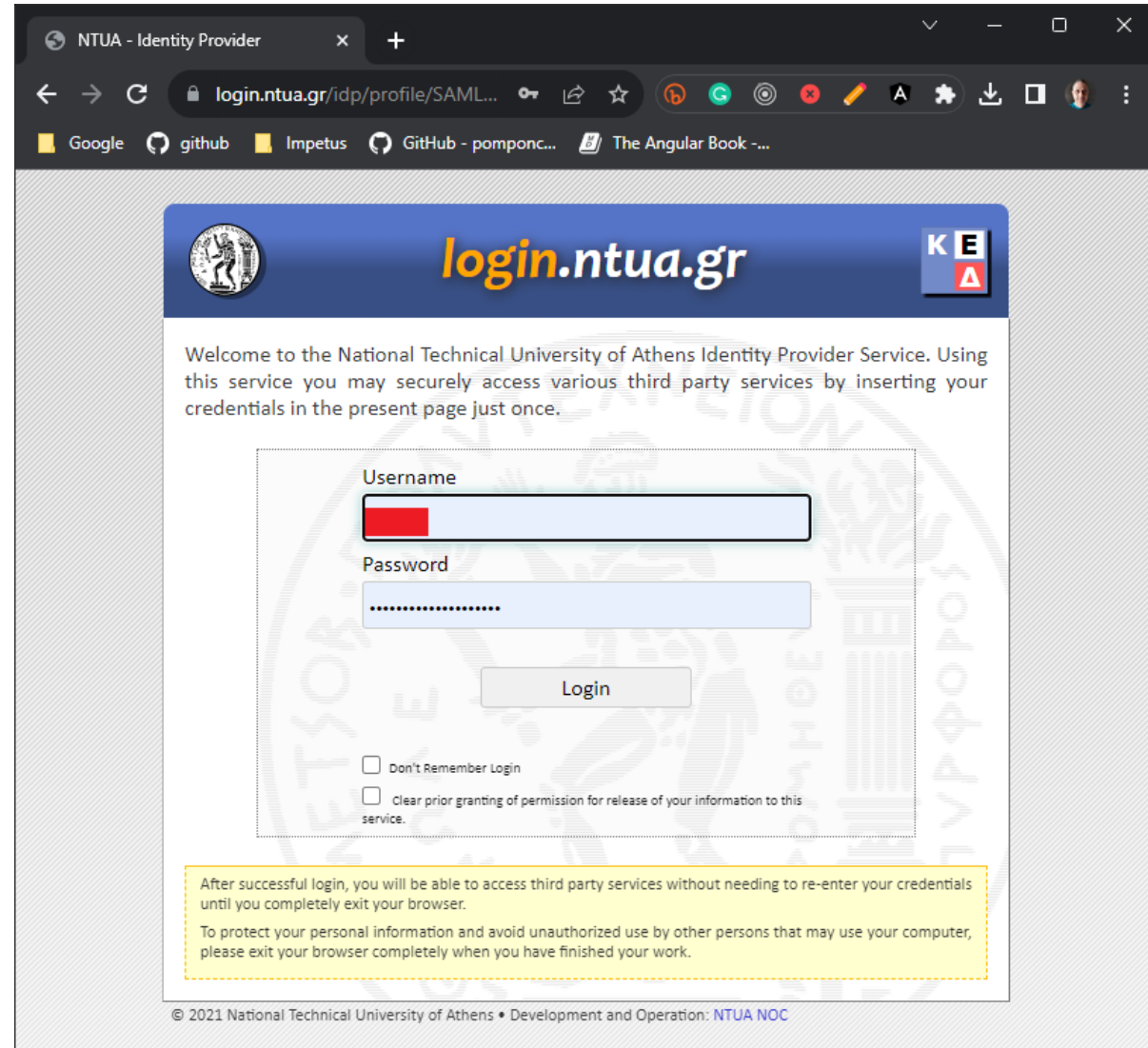
[redacted]@mail.ntua.gr

No account? [Create one!](#)

By signing in, you agree to our [privacy policy](#).

Next

Θα ανακατευθυνθείτε στο `login.ntua.gr` όπου θα πρέπει να συμπληρώσετε το username και το password που χρησιμοποιείτε στις ηλεκτρονικές υπηρεσίες του ΕΜΠ.



The screenshot shows a web browser window with the address bar displaying `login.ntua.gr/idp/profile/SAML...`. The page header features the NTUA logo, the text `login.ntua.gr`, and a K E Δ logo. The main content area contains a login form with the following elements:

- A welcome message: "Welcome to the National Technical University of Athens Identity Provider Service. Using this service you may securely access various third party services by inserting your credentials in the present page just once."
- A "Username" label above a text input field.
- A "Password" label above a password input field.
- A "Login" button.
- Two checkboxes:
 - ☐ Don't Remember Login
 - ☐ Clear prior granting of permission for release of your information to this service.

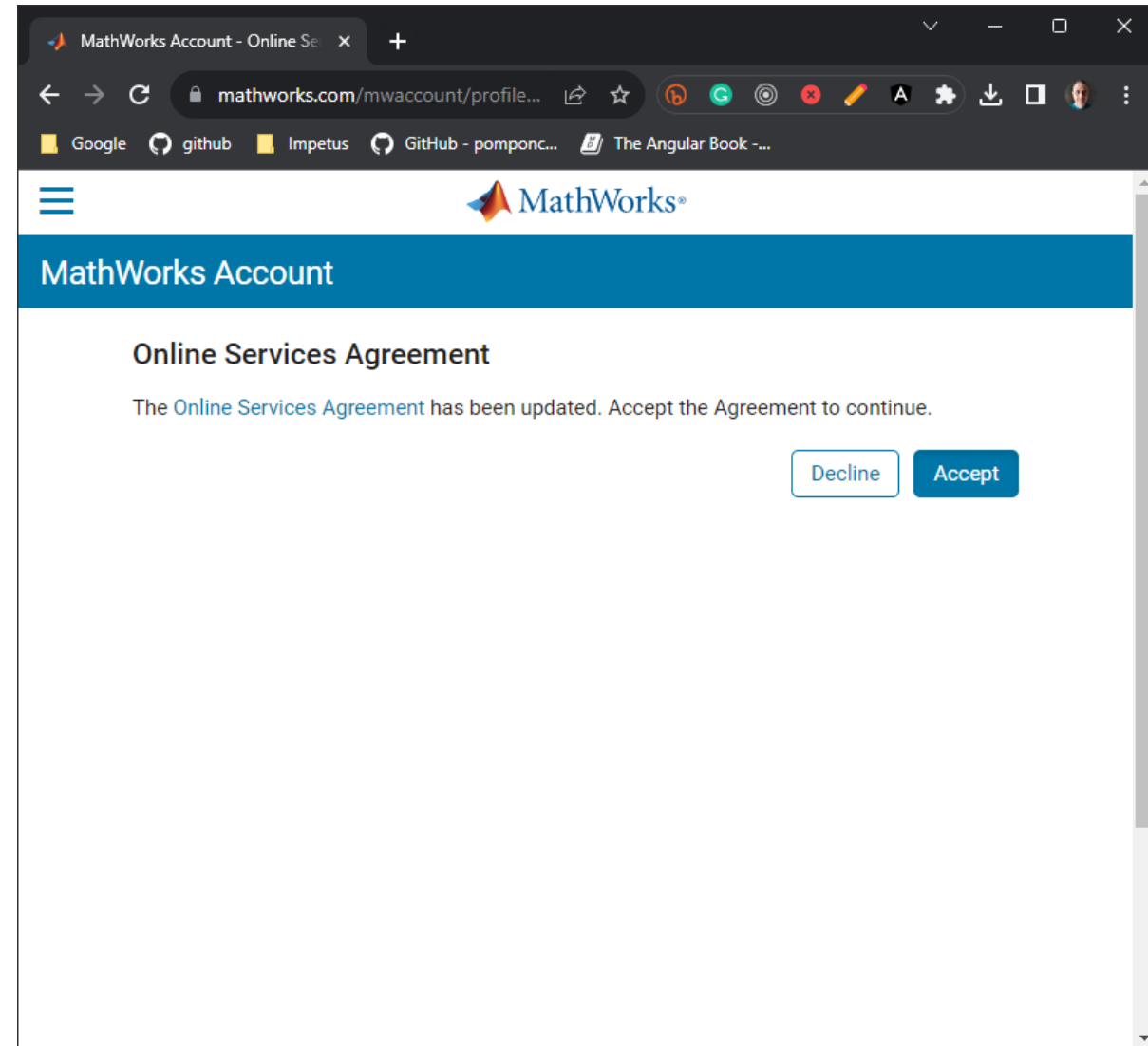
A yellow box at the bottom of the form contains the following text:

After successful login, you will be able to access third party services without needing to re-enter your credentials until you completely exit your browser.

To protect your personal information and avoid unauthorized use by other persons that may use your computer, please exit your browser completely when you have finished your work.

At the bottom of the page, the footer reads: © 2021 National Technical University of Athens • Development and Operation: [NTUA NOC](#)

Αν δέχεστε το Online Services Agreement της Mathworks πατήστε στο κουμπί “Accept”.



Επιλέξτε Matlab (Individual).

My MathWorks Account


mathworks.com/mwaccount/?s_tid=...

GooglegithubImpetusGitHub - pomponc...The Angular Book -...

MathWorks®

MathWorks Account

Search MathWorks.com



Christodoulos Frag...

MATLAB

MATLAB Drive

My Courses

Service Requests

Bug Reports

Online Services Agreement

9 MATLAB Cheat Sheets for Data Science

Find the right command for common tasks in your workflow.

My Software

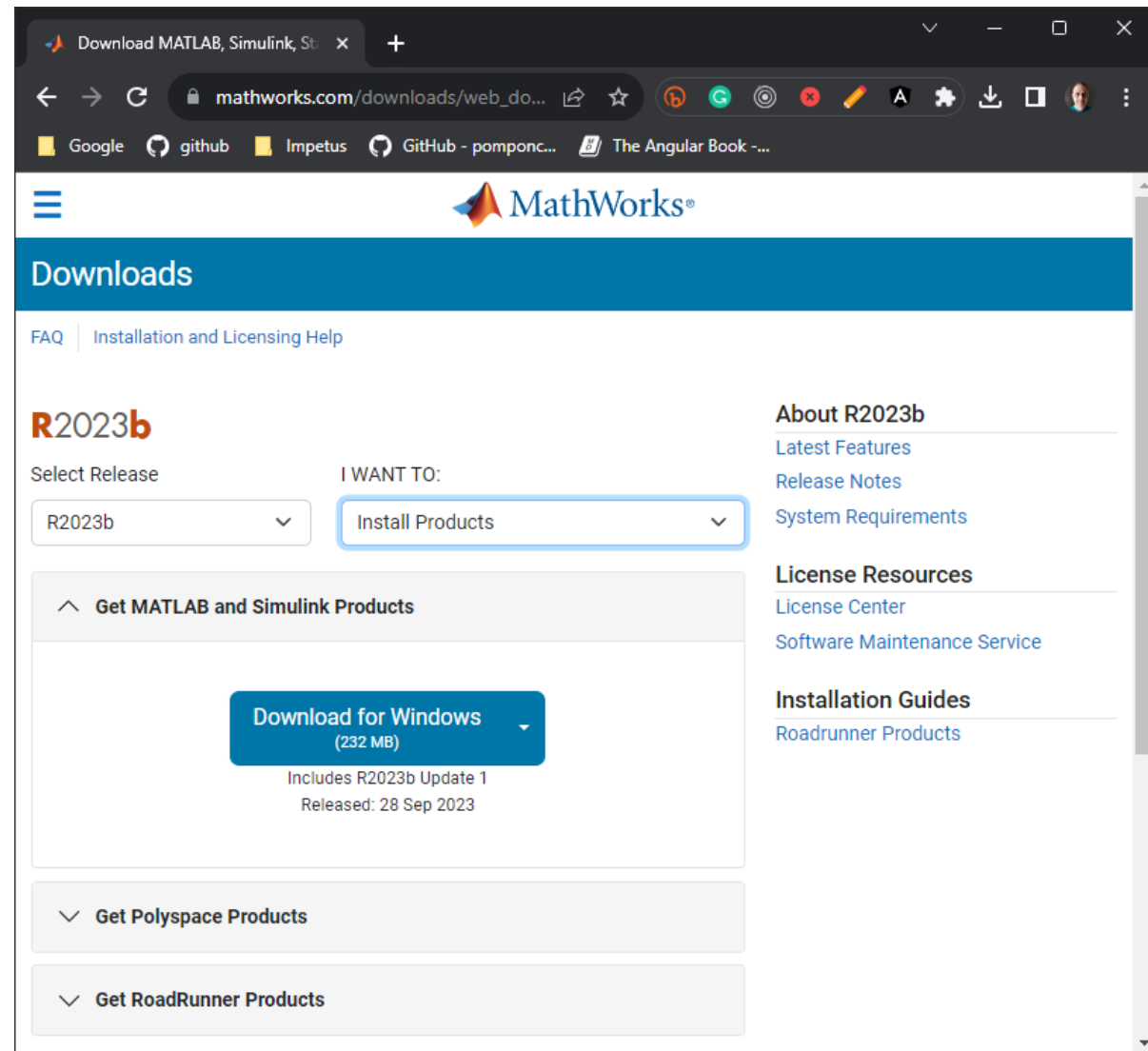
License	Label	Option	Use
41018687	MATLAB (Designated Computer)	Total Headcount	Academic
41018687	MATLAB (Individual)	Total Headcount	Academic
41018687	MATLAB (Concurrent)	Total Headcount	Academic
54126	Computer Center	Concurrent	Academic
41018687	MATLAB Grader	Total Headcount	Academic

+ Link an additional license

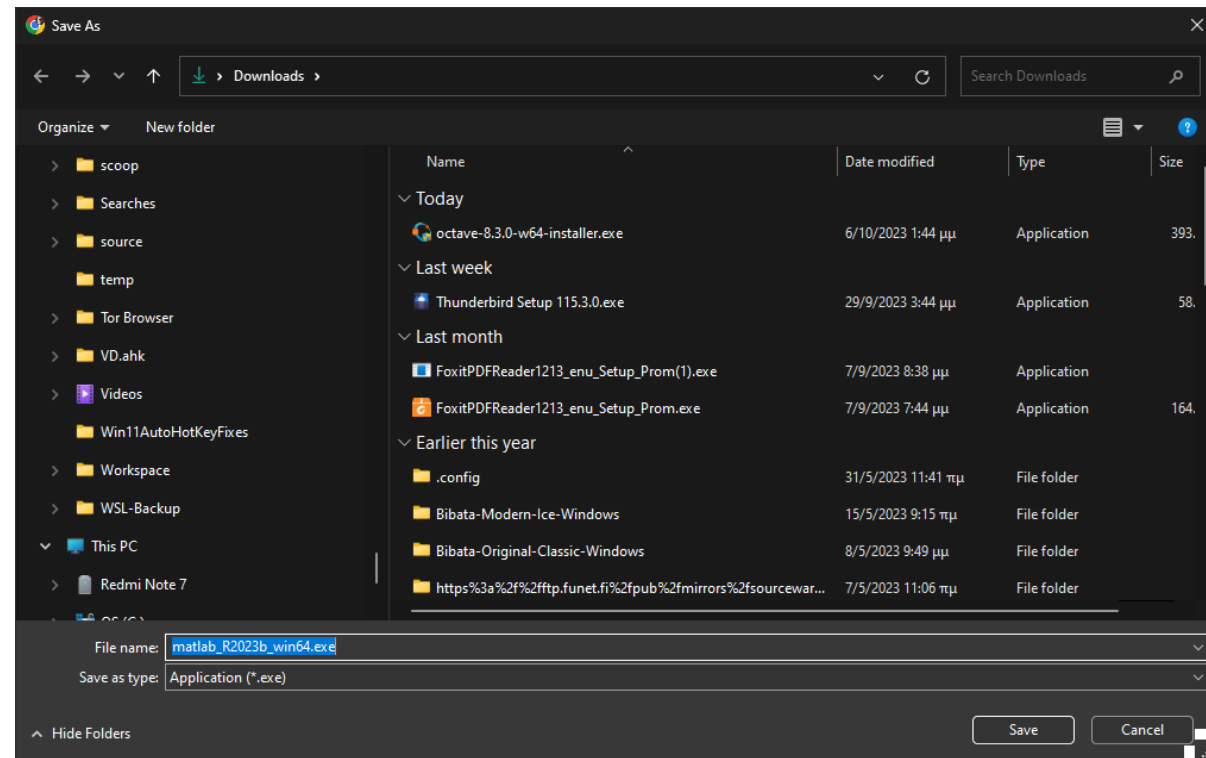
+ Get a trial

View additional Licenses or Trials

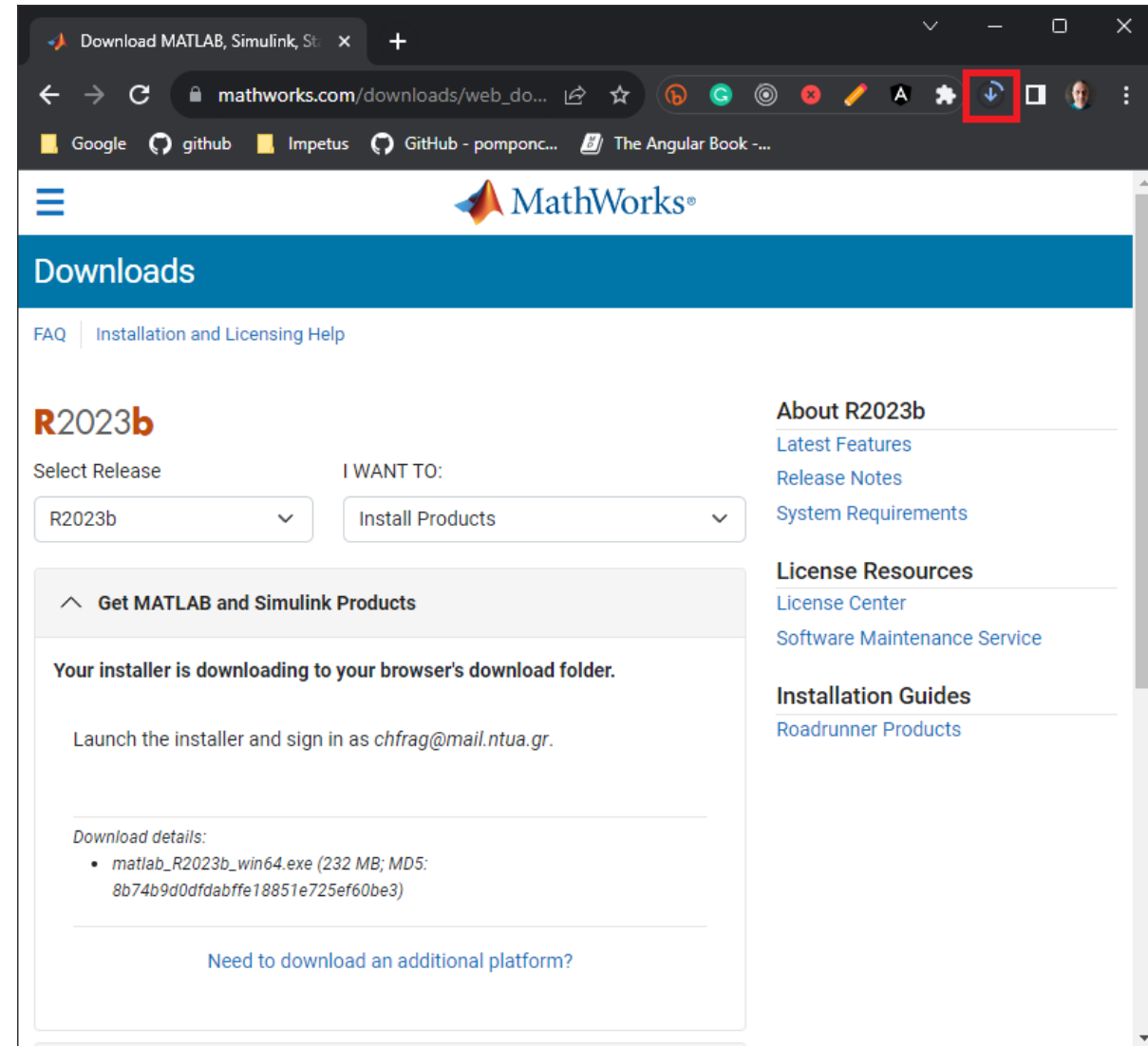
Επιλέξτε “I want to install products” και στη συνέχεια πατήστε το κουμπί “Download for <το λειτουργικό σας>”.



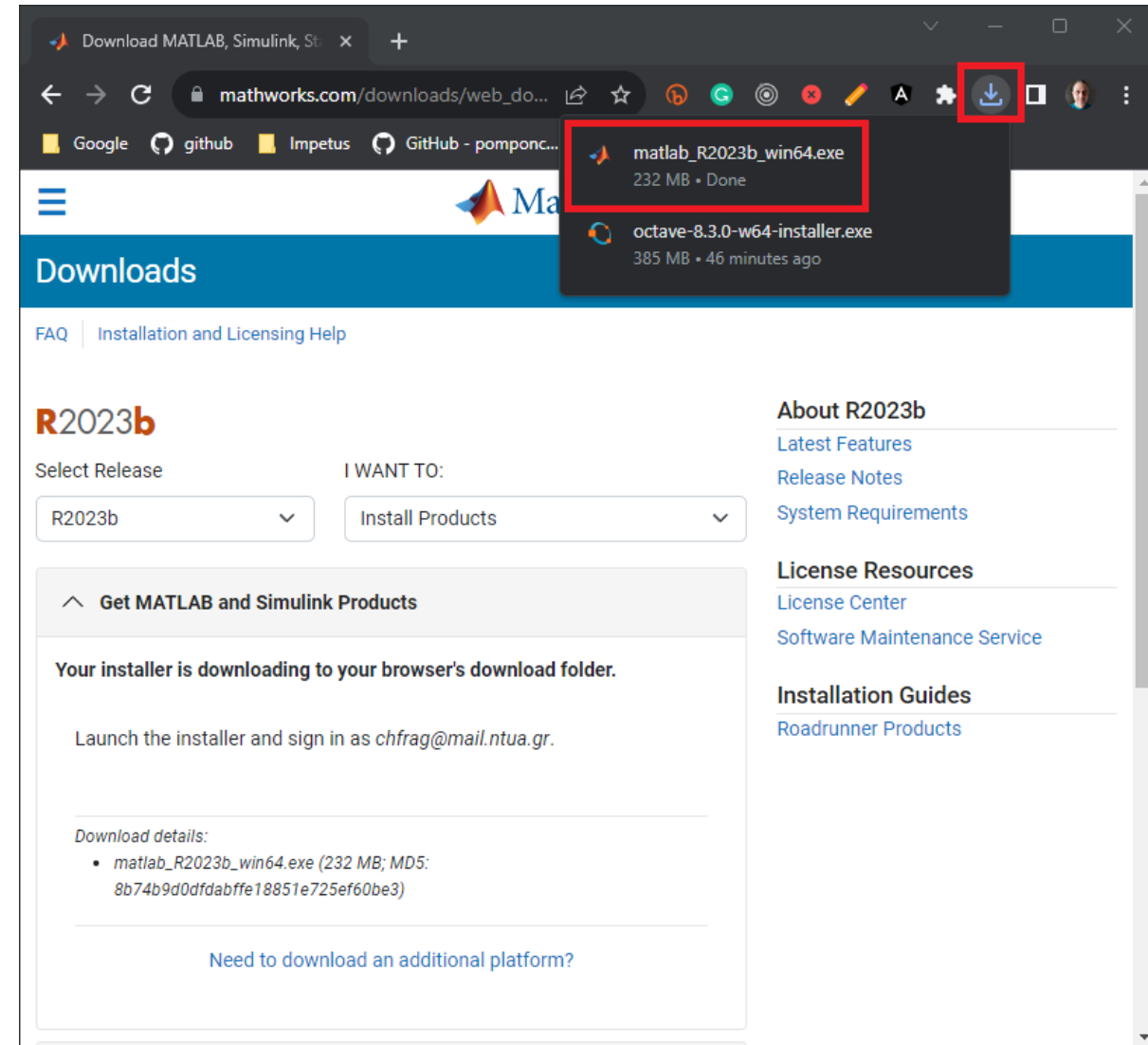
Σώστε το αρχείο της εγκατάστασης κάπου στο δίσκο σας.



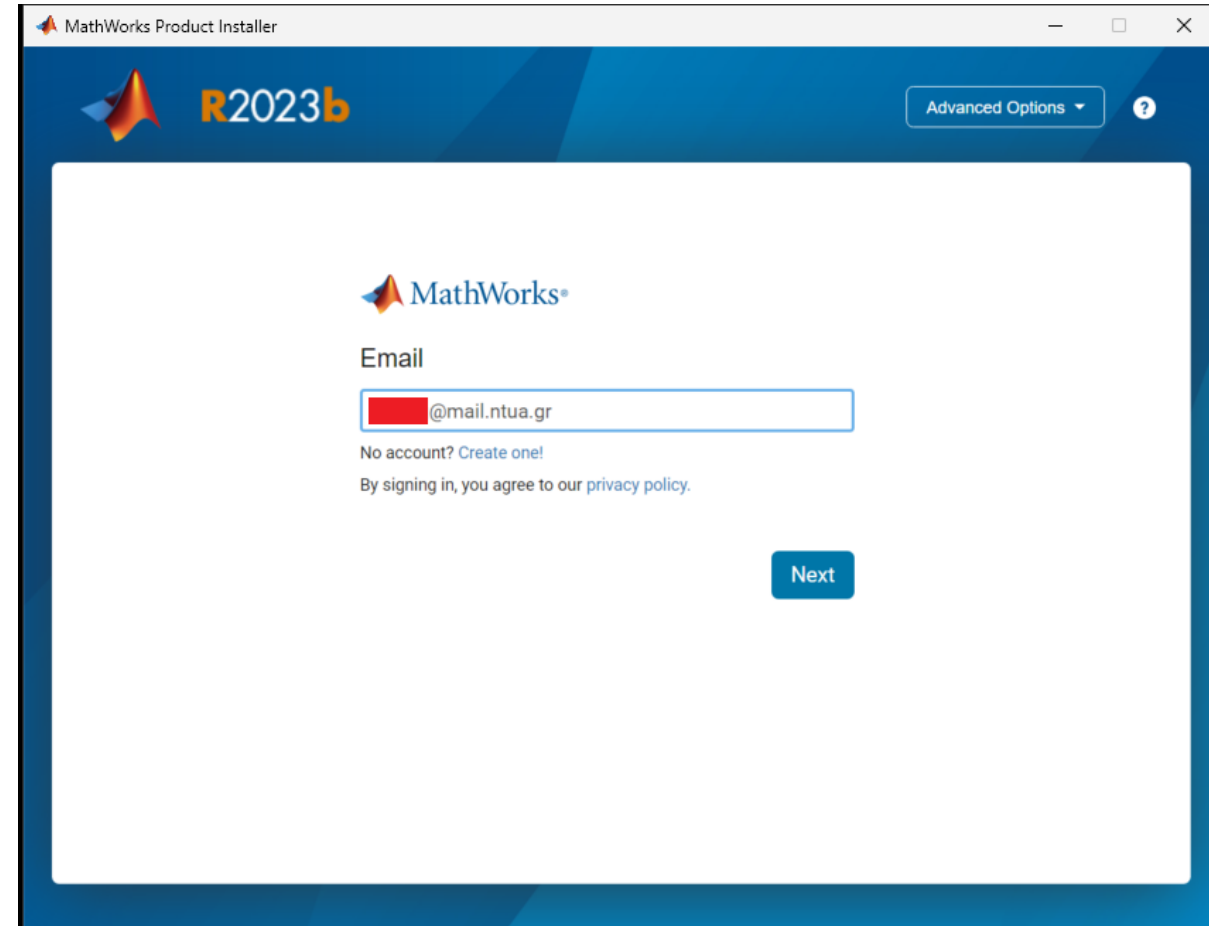
Ξεκινάει το download του αρχείου εγκατάστασης.



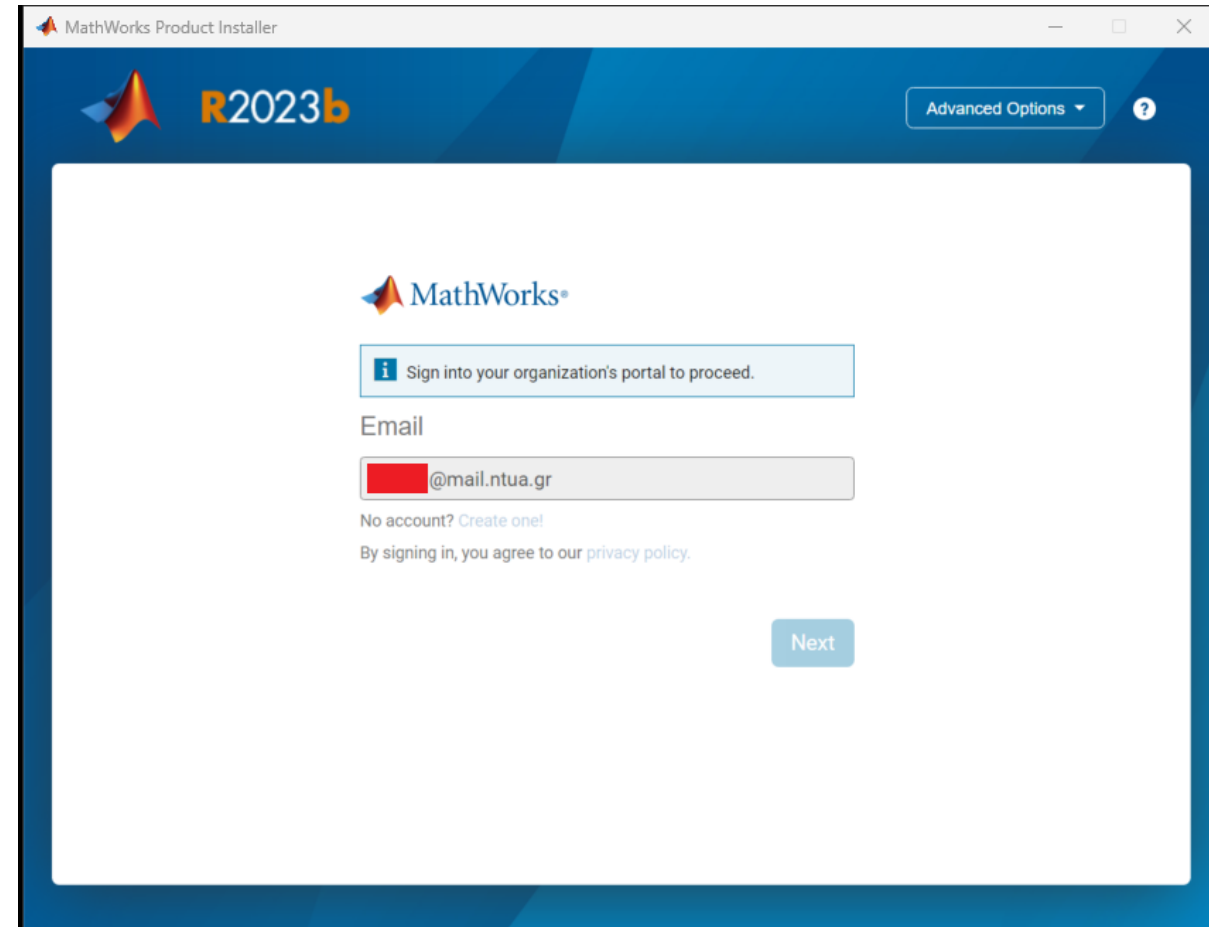
Το download του αρχείου εγκατάστασης ολοκληρώθηκε. Κάντε διπλό κλίκ πάνω του για να ξεκινήσει η εγκατάσταση.



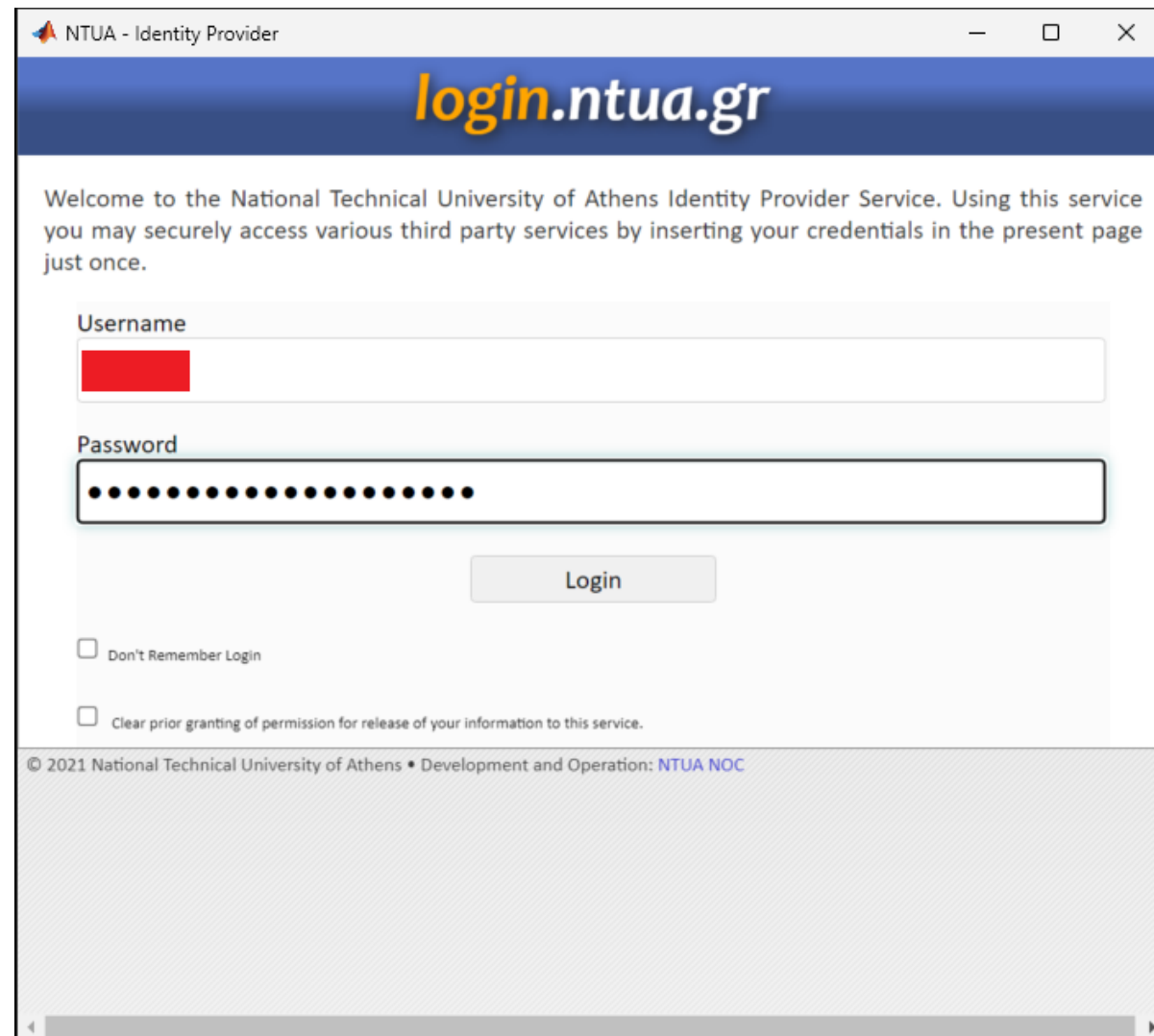
Για να αρχίσει η εγκατάσταση δώστε το email σας στο ΕΜΠ



Θα μεταφερθείτε στον έλεγχο πρόσβασης
του ΕΜΠ



Δώστε το μυστικό σας κωδικό (password)



The image shows a web browser window titled "NTUA - Identity Provider". The page has a blue header with the text "login.ntua.gr" in orange and white. Below the header, there is a welcome message: "Welcome to the National Technical University of Athens Identity Provider Service. Using this service you may securely access various third party services by inserting your credentials in the present page just once." The login form consists of two input fields: "Username" and "Password". The "Username" field contains a red rectangle, and the "Password" field contains a series of black dots. Below the password field is a "Login" button. There are two checkboxes below the login button: "Don't Remember Login" and "Clear prior granting of permission for release of your information to this service." At the bottom of the page, there is a footer: "© 2021 National Technical University of Athens • Development and Operation: NTUA NOC".

NTUA - Identity Provider

login.ntua.gr

Welcome to the National Technical University of Athens Identity Provider Service. Using this service you may securely access various third party services by inserting your credentials in the present page just once.

Username

Password

Login



☐ Don't Remember Login


☐ Clear prior granting of permission for release of your information to this service.

© 2021 National Technical University of Athens • Development and Operation: NTUA NOC

Πατήστε Accept

ΕΜΠ - Υπηρεσία Ταυτοποίησης

 **login.ntua.gr** 

 **MathWorks®**

You are about to access the service: **MathWorks Edu Service Provider of The MathWorks, Inc.**

Information to be Provided to Service

common name	[REDACTED]
principal identifier	[REDACTED]@ntua.gr
email	[REDACTED]@mail.ntua.gr
Name	[REDACTED]
Math Works eduPersonAffiliation	staff
Math Works Scoped eduPersonAffiliation	staff@ntua.gr
Surname	[REDACTED]

[Data privacy information of the service](#)

The information above would be shared with the service if you proceed. Do you agree to release this information to the service every time you access it?

Select an information release consent duration:

☐ Ask me again at next login

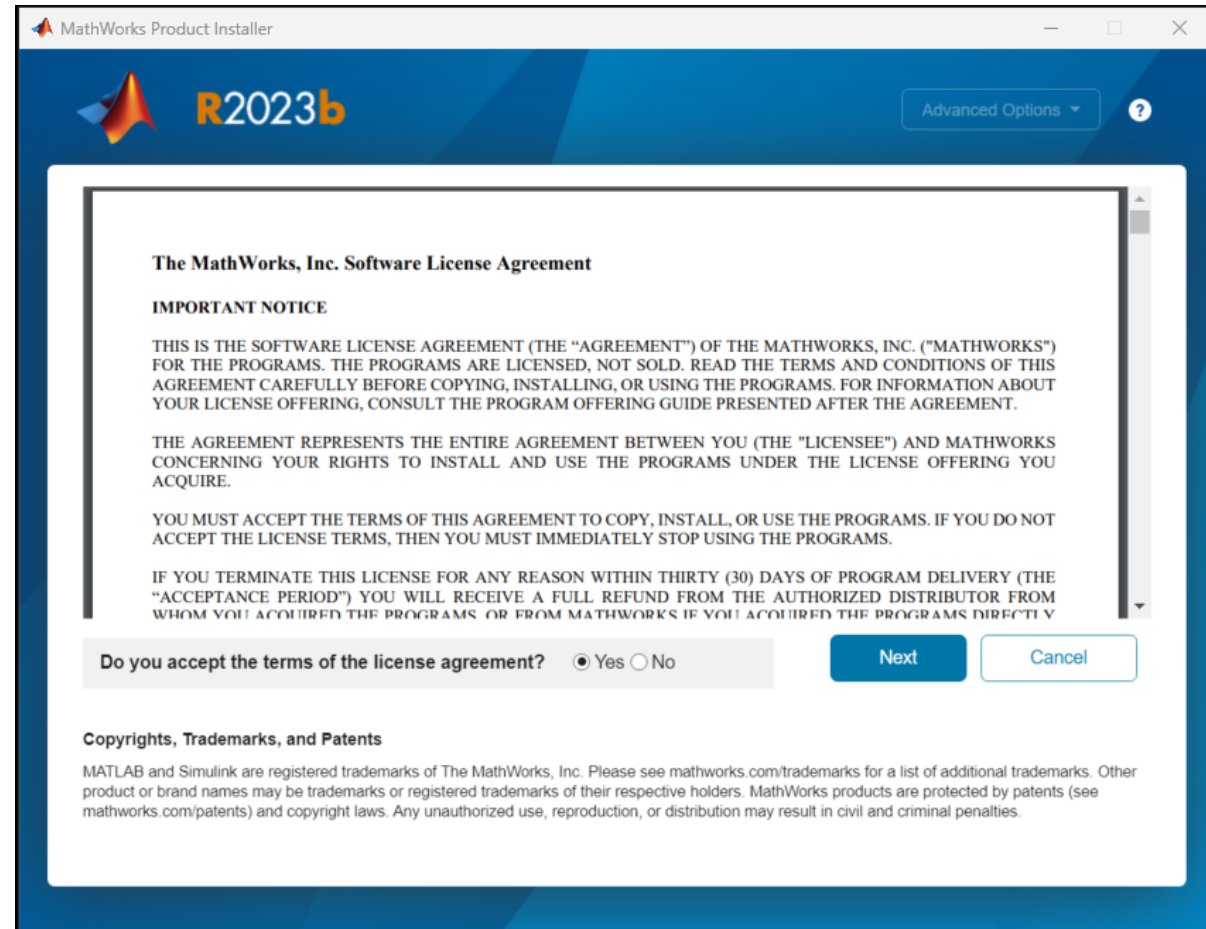
☒ Ask me again if information to be provided to this service changes

☐ Do not ask me again

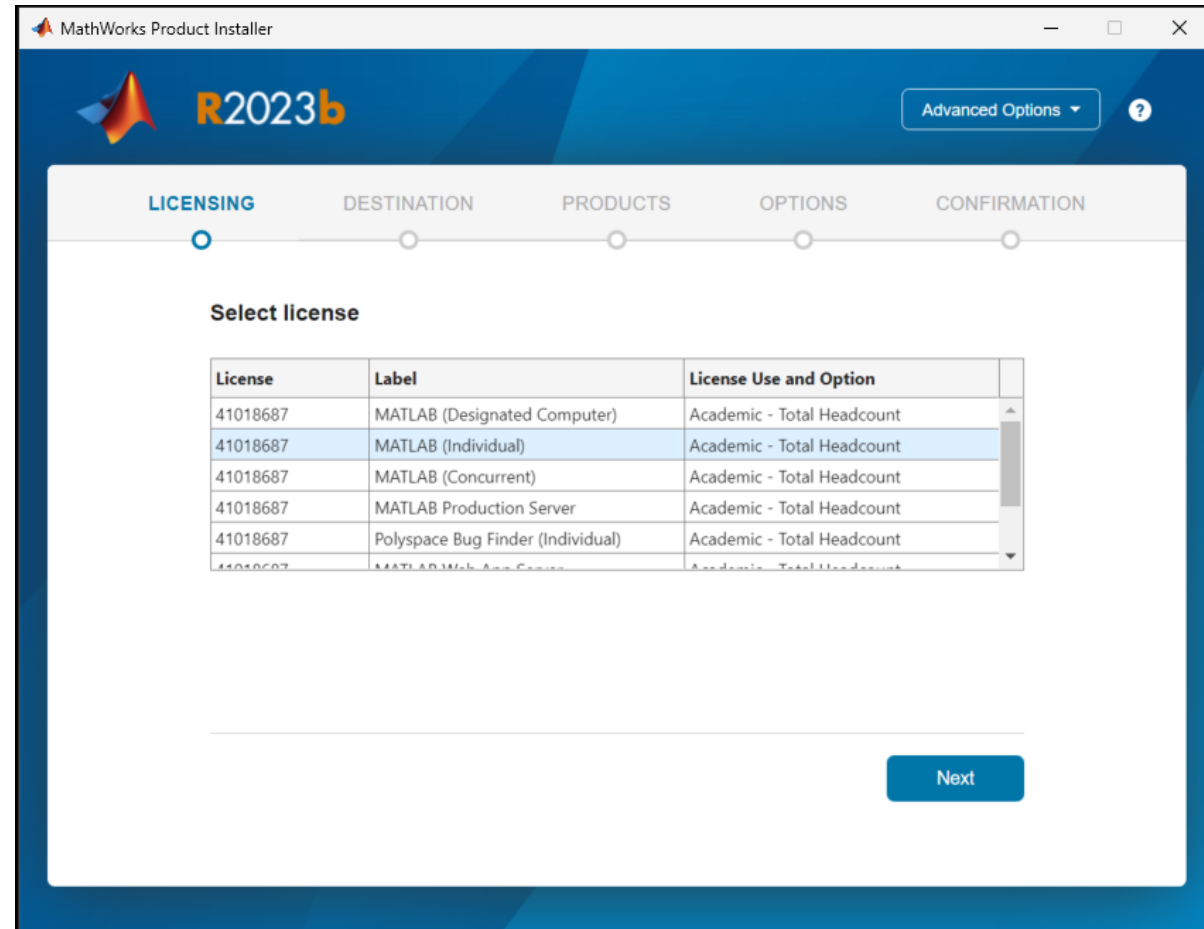
This setting can be revoked at any time with the checkbox on the login page.

© 2016 Εθνικό Μετσόβιο Πολυτεχνείο • Ανάπτυξη & λειτουργία: Κέντρο Δικτύων ΕΜΠ

Επιλέξτε Yes και Next



Κάντε την επιλογή Matlab (Individual)

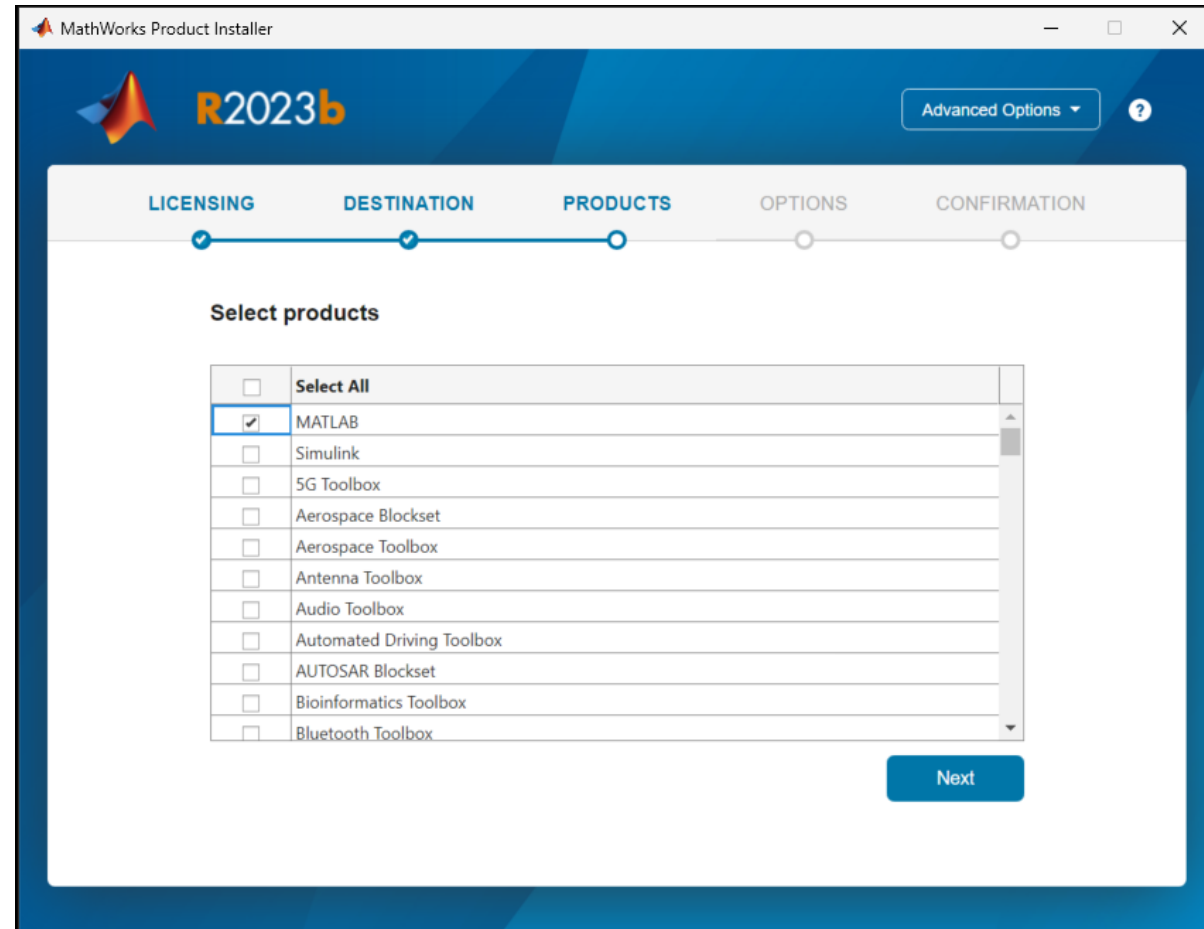


Επιλέξτε που θα εγκατασταθεί το πρόγραμμα

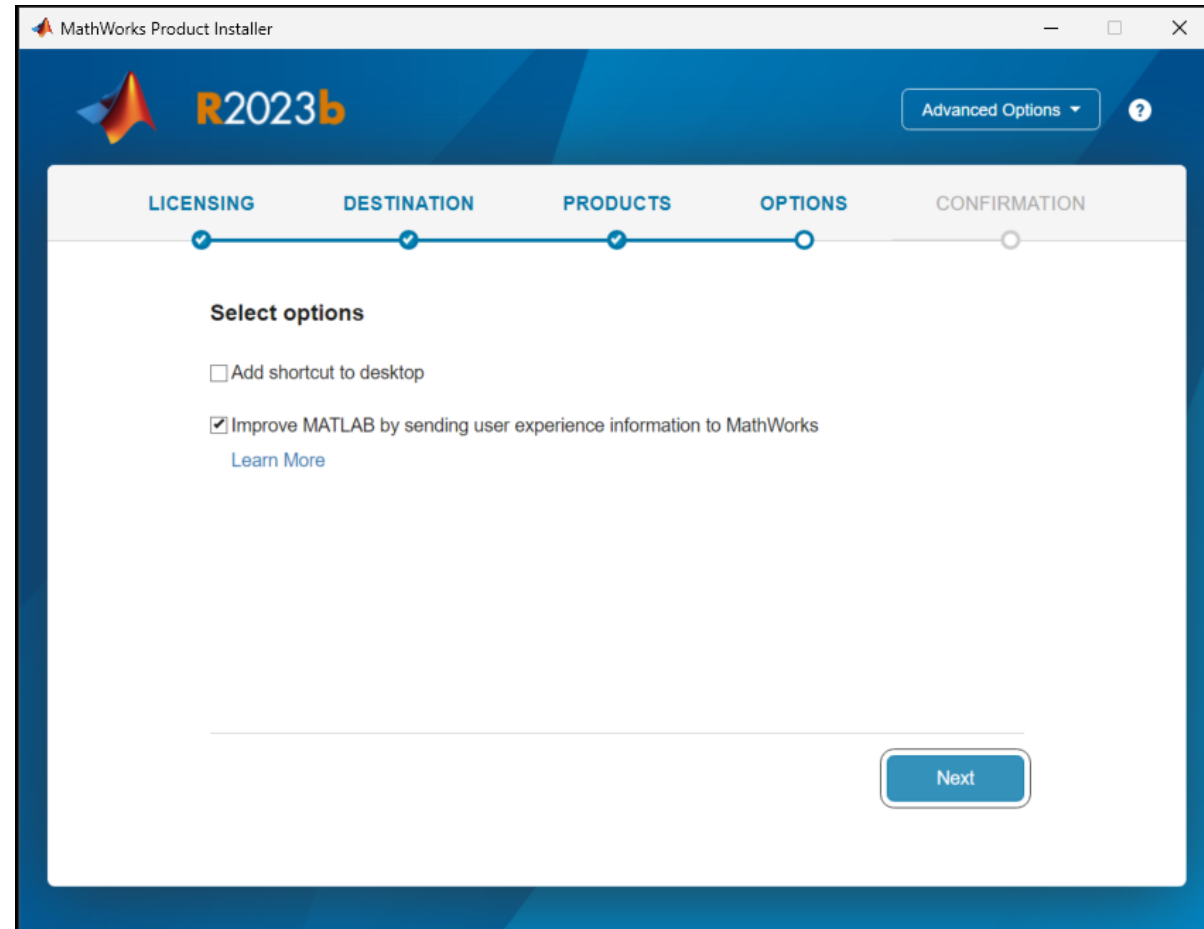


Επιλέξτε μόνο τα απαραίτητα! Όλες οι επιλογές θα καταλάβουν πολύ χώρο στο δίσκο σας!

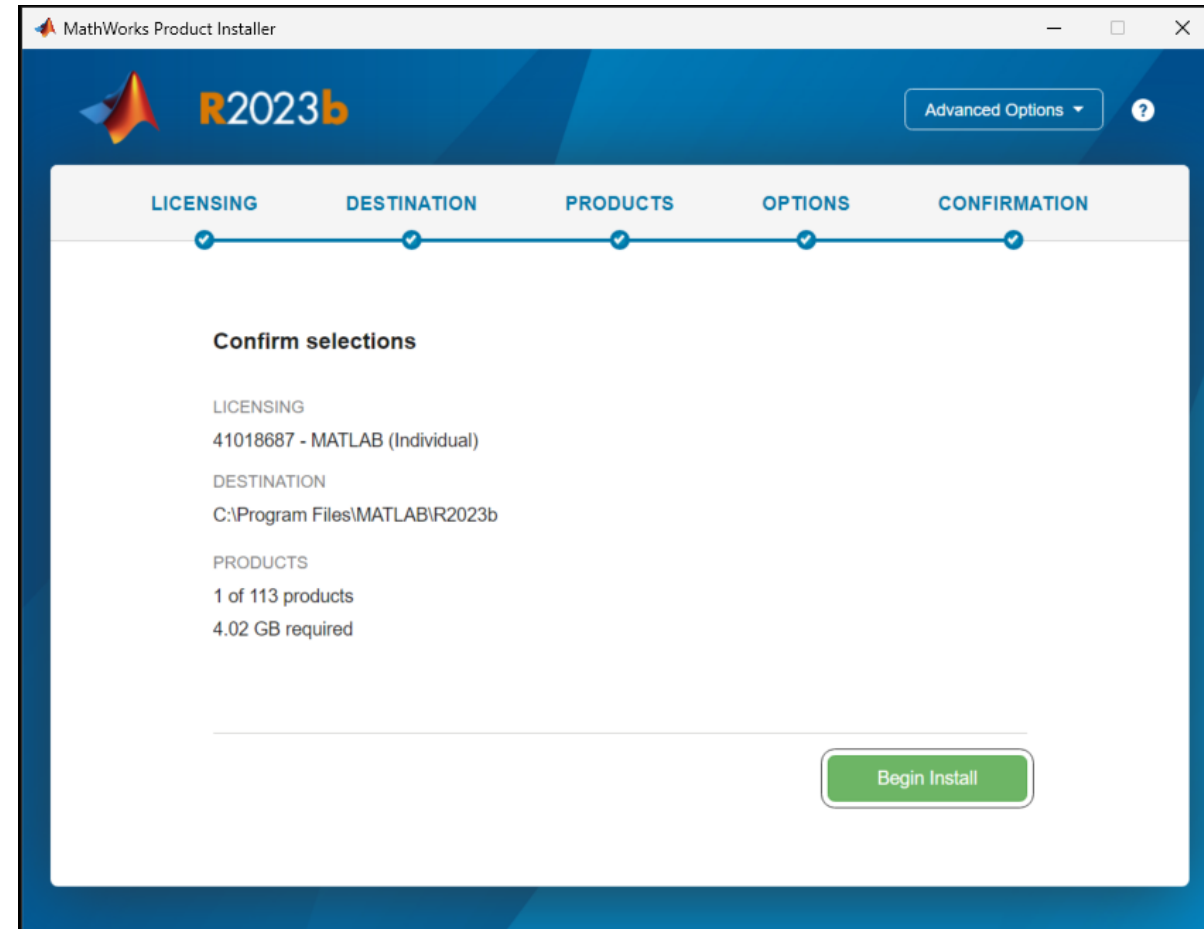
Μπορείτε να επανέλθετε αργότερα και να εγκαταστήσετε και άλλα toolboxes όταν τα χρειαστείτε.



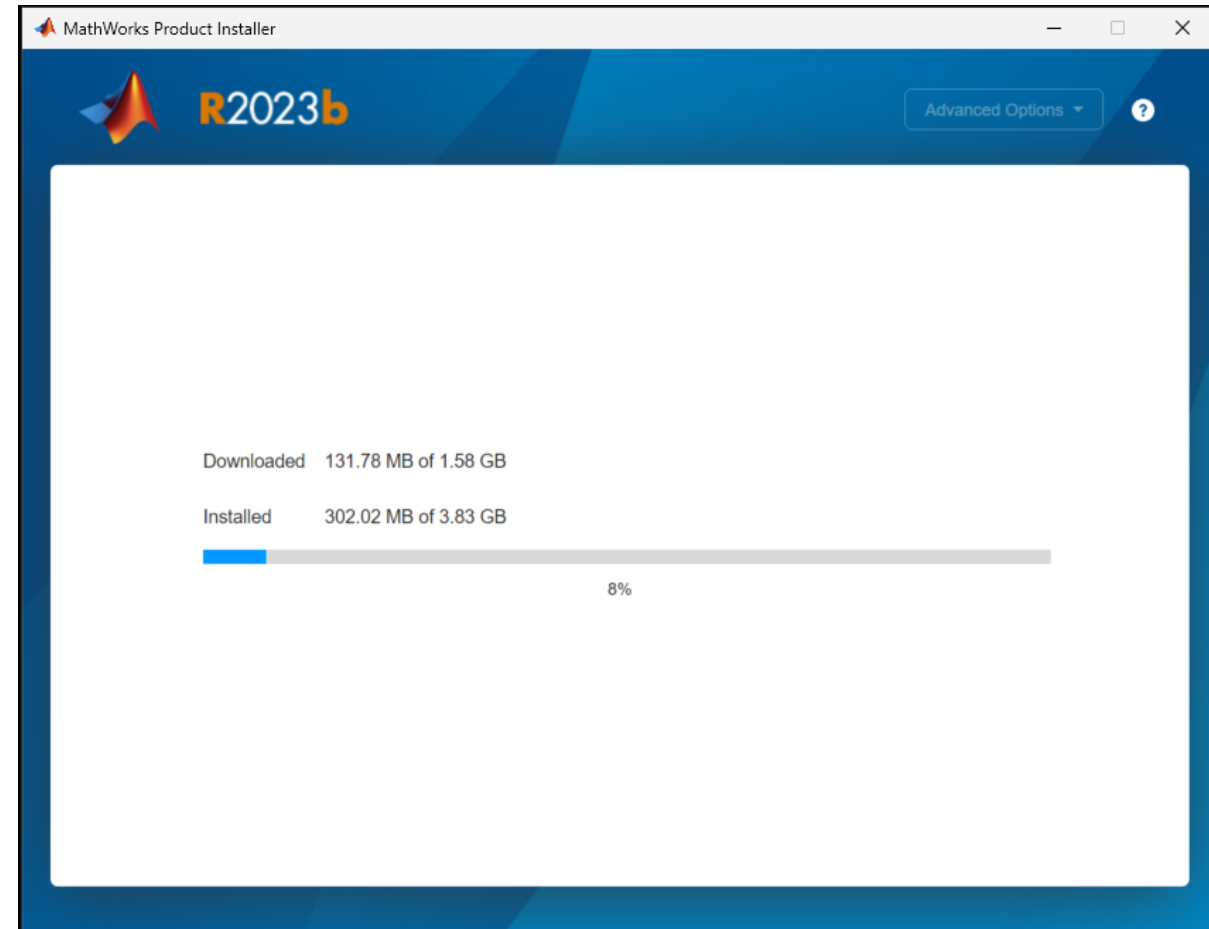
Πατήστε Next



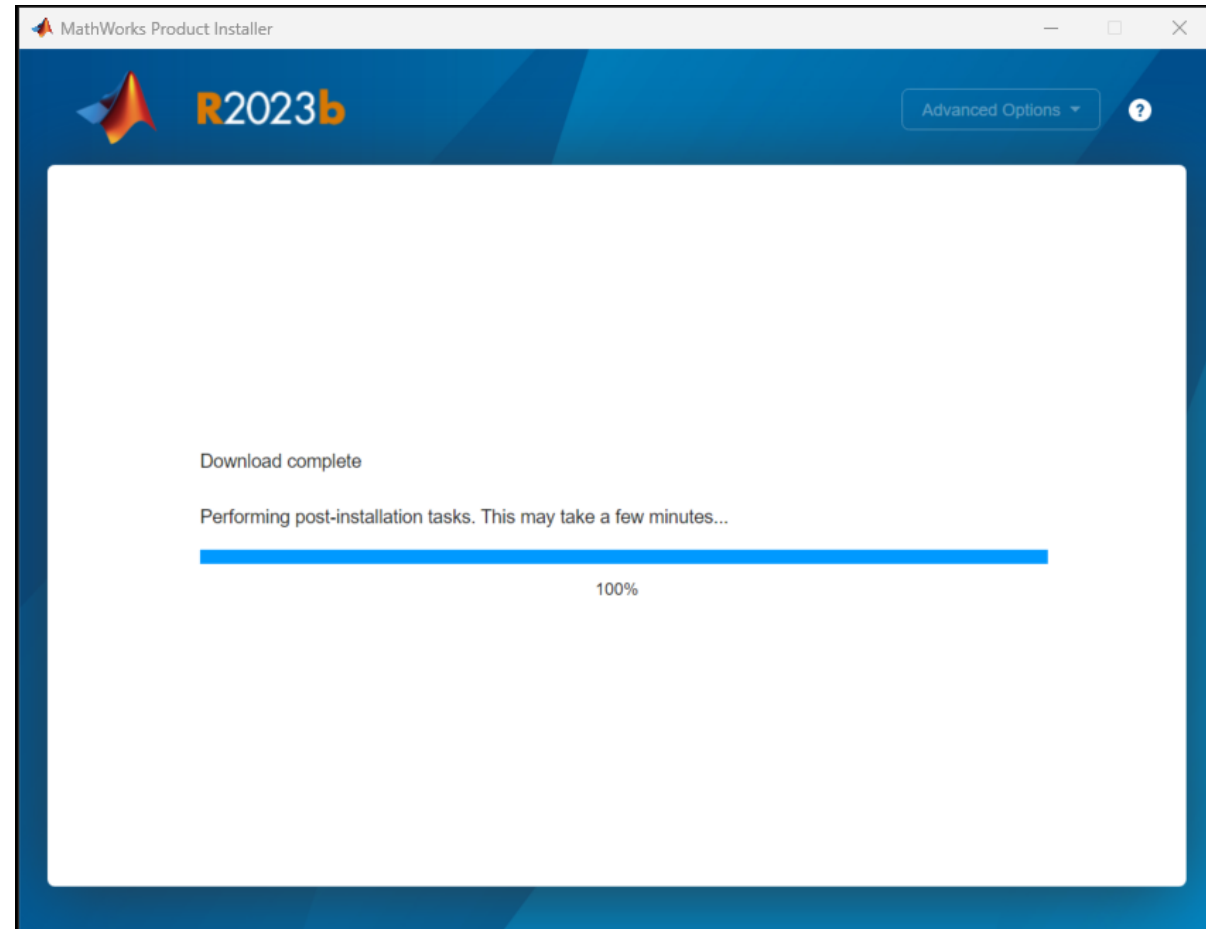
Πατήστε Begin Installation



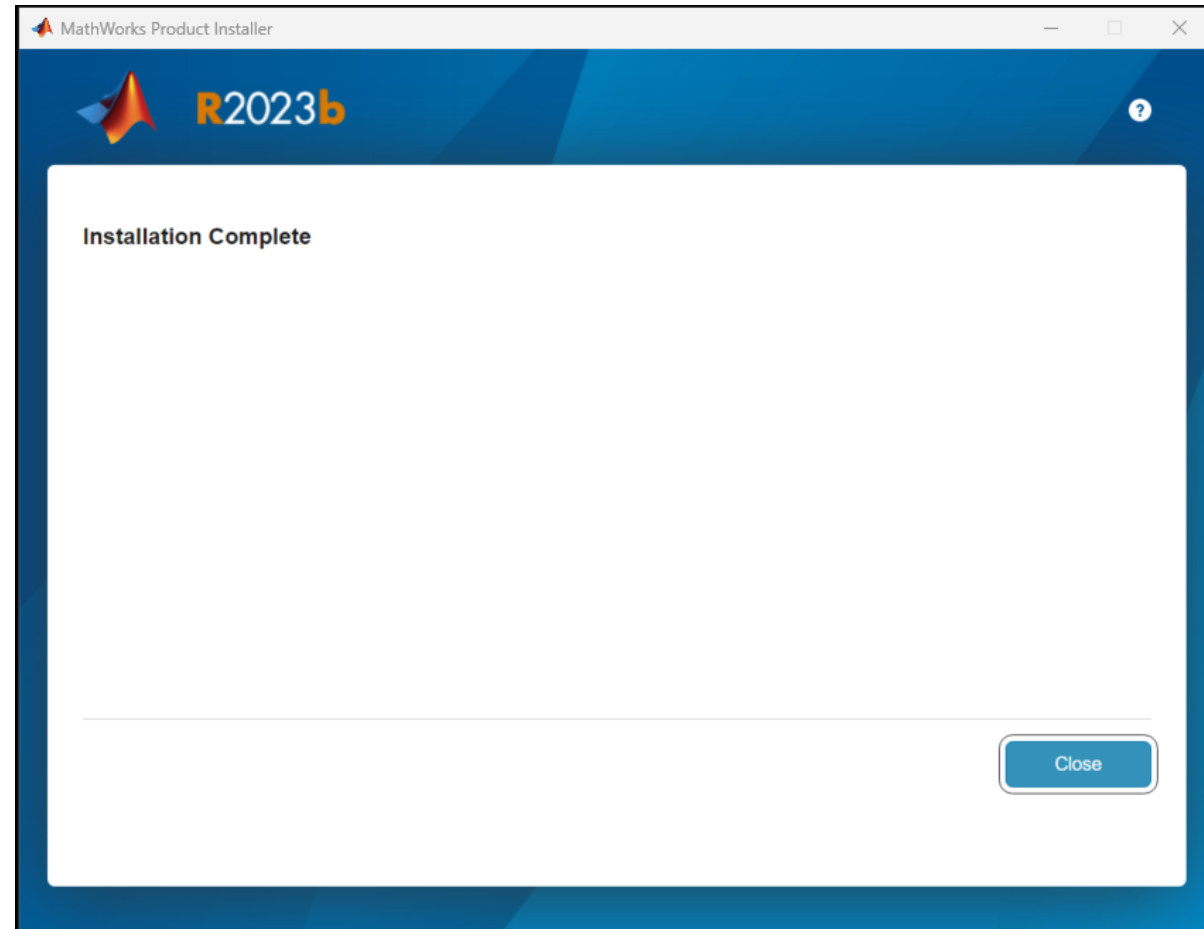
Η εγκατάσταση ξεκίνησε



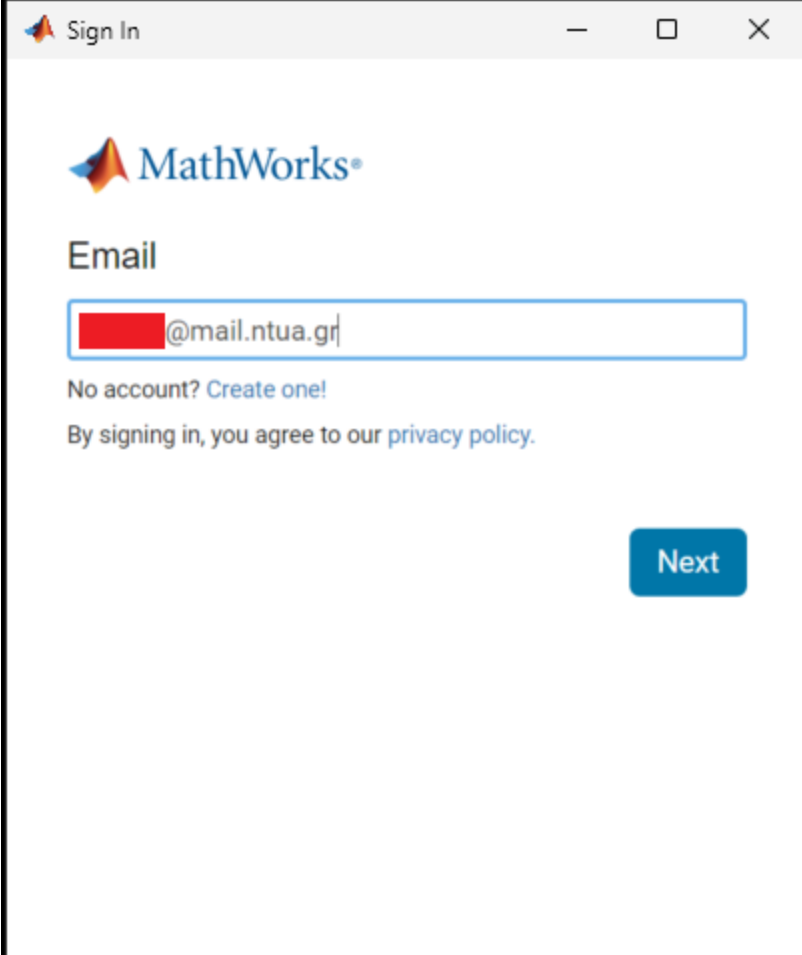
Η εγκατάσταση ολοκληρώθηκε



Πατήστε Close

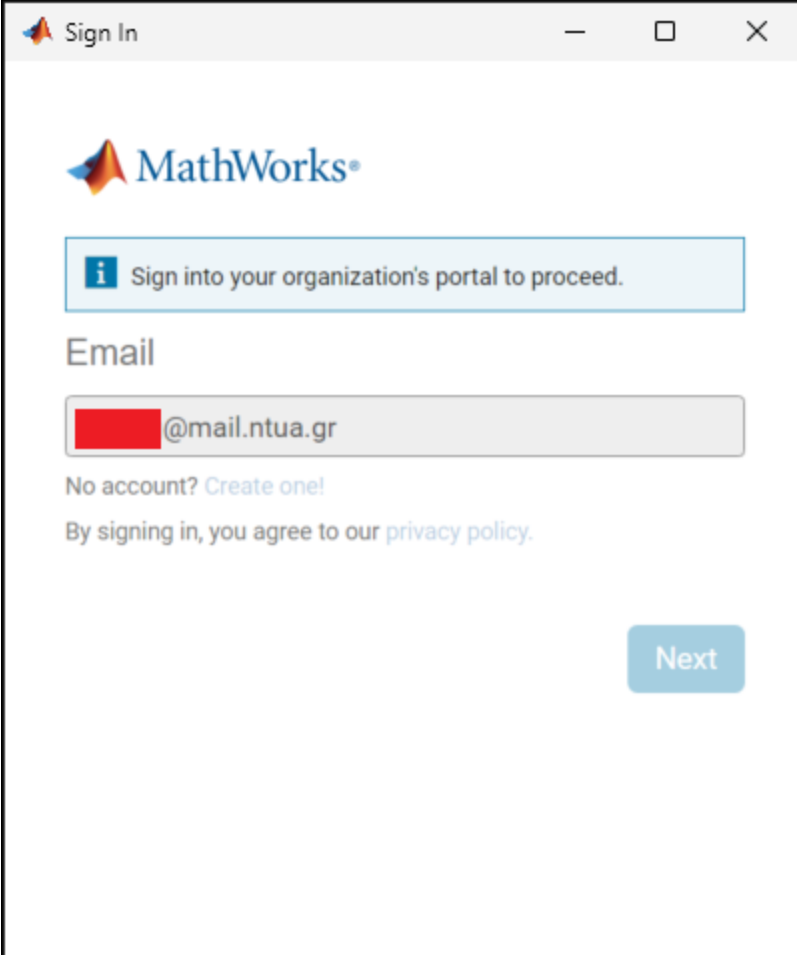


Ξεκινήστε ξανά το Matlab και για άλλη μια (τελευταία) φορά θα πρέπει να δώσετε το email σας στο ΕΜΠ



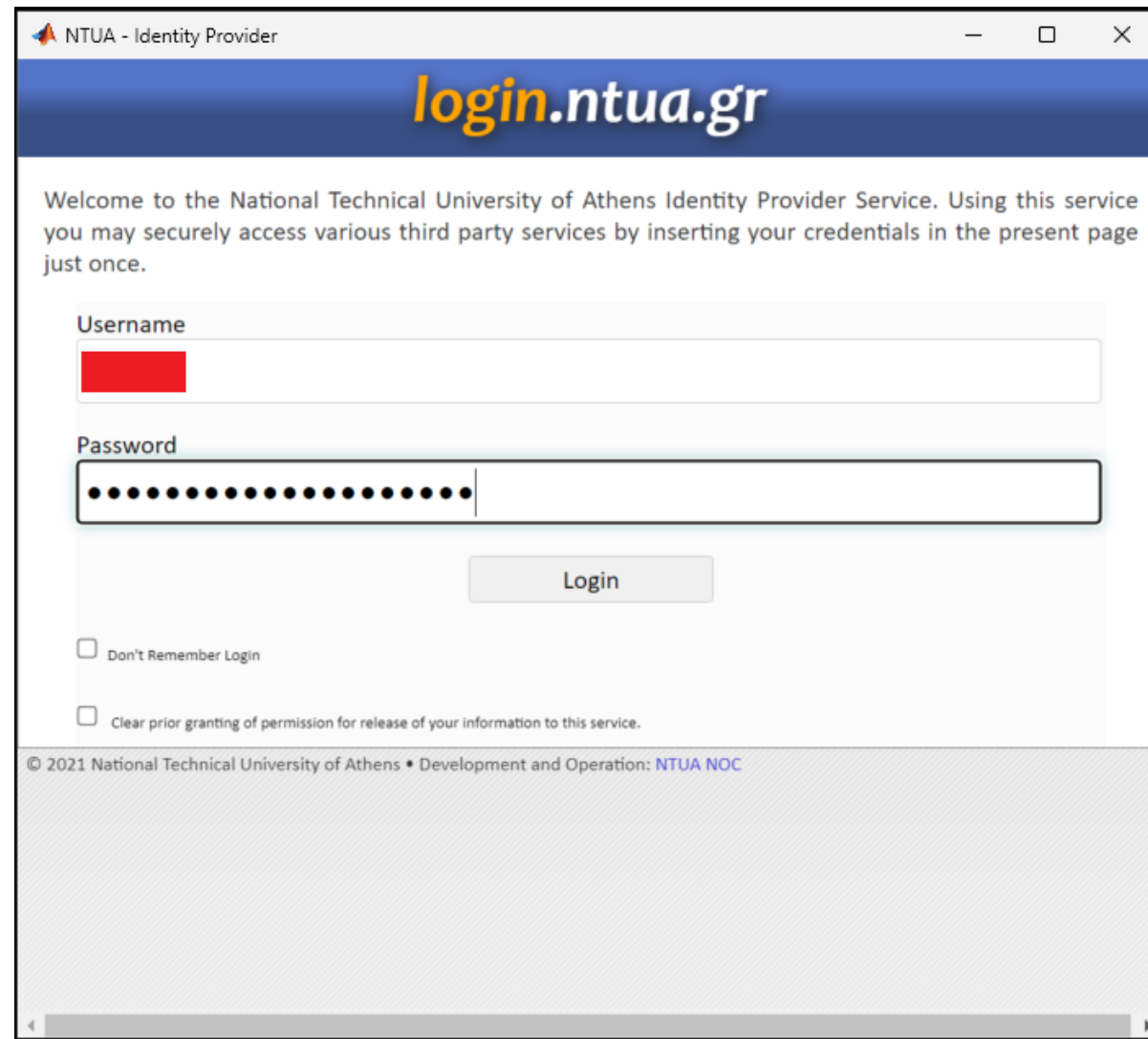
A screenshot of the MathWorks Sign In window. The window has a title bar with the text "Sign In" and standard window controls (minimize, maximize, close). The main content area features the MathWorks logo at the top. Below the logo is the label "Email" followed by a text input field. The input field contains a redacted email address, represented by a red rectangle, followed by "@mail.ntua.gr". Below the input field, there is a link "No account? Create one!" and a line of text stating "By signing in, you agree to our [privacy policy](#)." At the bottom right of the form is a blue button labeled "Next".

Θα μεταφερθείτε στον έλεγχο πρόσβασης
του ΕΜΠ



A screenshot of a web browser window titled "Sign In" with standard window controls (minimize, maximize, close). The page features the MathWorks logo at the top. Below the logo is a light blue information box containing an 'i' icon and the text "Sign into your organization's portal to proceed." Underneath this is the label "Email" followed by a text input field containing a redacted email address (indicated by a red box) and "@mail.ntua.gr". Below the input field, there is a link "No account? Create one!" and a line of text stating "By signing in, you agree to our [privacy policy](#)." A blue "Next" button is positioned in the bottom right corner of the form area.

Δώστε το μυστικό σας κωδικό (password)



The image shows a web browser window titled "NTUA - Identity Provider". The page has a blue header with the text "login.ntua.gr" in orange and white. Below the header, there is a welcome message: "Welcome to the National Technical University of Athens Identity Provider Service. Using this service you may securely access various third party services by inserting your credentials in the present page just once." The login form consists of two input fields: "Username" and "Password". The "Username" field contains a redacted value (a solid red rectangle). The "Password" field contains a series of black dots, indicating that the password is hidden. Below the password field is a "Login" button. There are also two checkboxes: "Don't Remember Login" and "Clear prior granting of permission for release of your information to this service." At the bottom of the page, there is a footer: "© 2021 National Technical University of Athens • Development and Operation: [NTUA NOC](#)".

NTUA - Identity Provider

login.ntua.gr

Welcome to the National Technical University of Athens Identity Provider Service. Using this service you may securely access various third party services by inserting your credentials in the present page just once.

Username

Password

Login

☐ Don't Remember Login


☐ Clear prior granting of permission for release of your information to this service.

© 2021 National Technical University of Athens • Development and Operation: [NTUA NOC](#)

Πατήστε Accept

ΕΜΠ - Υπηρεσία Ταυτοποίησης

login.ntua.gr



MathWorks®

You are about to access the service: **MathWorks Edu Service Provider of The MathWorks, Inc.**

Information to be Provided to Service

common name	
principal identifier	@ntua.gr
email	@mail.ntua.gr
Name	
Math Works eduPersonAffiliation	staff
Math Works Scoped eduPersonAffiliation	staff@ntua.gr
Surname	

[Data privacy information of the service](#)

The information above would be shared with the service if you proceed. Do you agree to release this information to the service every time you access it?

Select an information release consent duration:

☐ Ask me again at next login

☒ Ask me again if information to be provided to this service changes

☐ Do not ask me again


This setting can be revoked at any time with the checkbox on the login page.

Reject

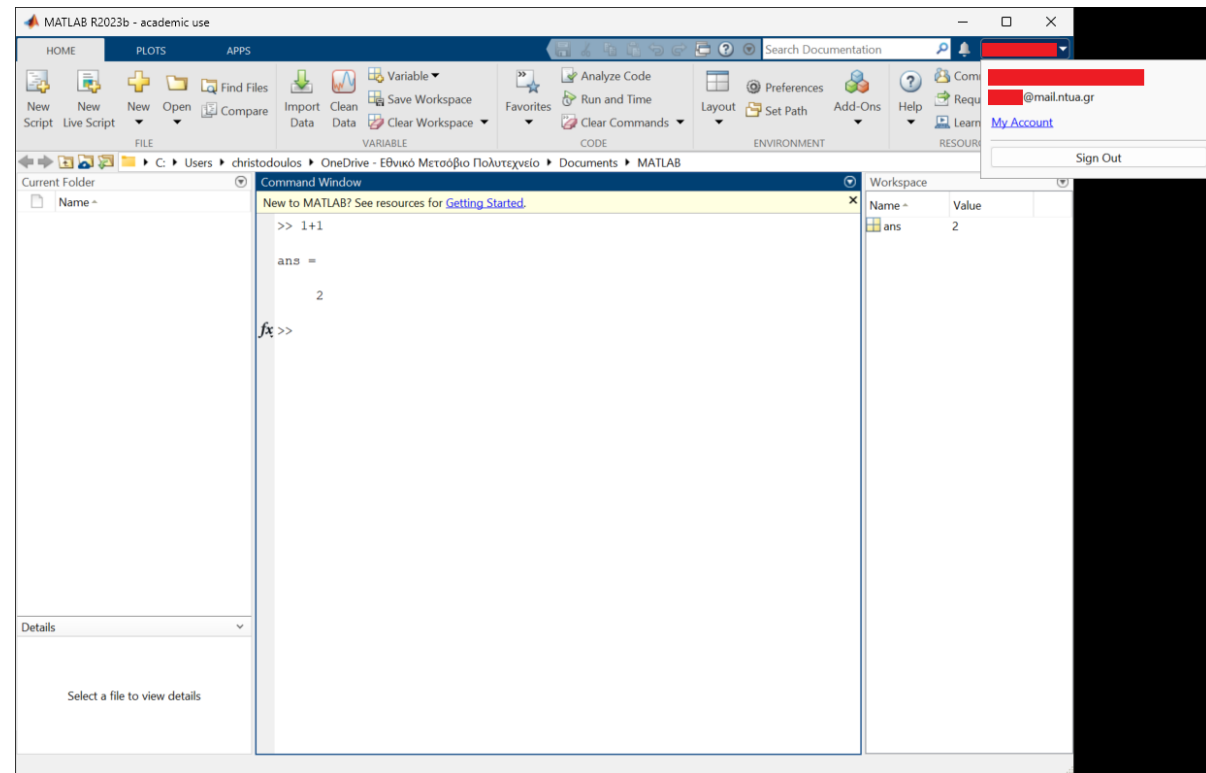
Accept

© 2016 Εθνικό Μετσόβιο Πολυτεχνείο • Ανάπτυξη & λειτουργία: Κέντρο Δικτύων ΕΜΠ

Το Matlab ξεκινά



Το Matlab είναι έτοιμο προς χρήση.



Ανανέωση της πρόσβασης στα τέλη Ιουλίου κάθε έτους

Κάθε χρόνο, τέλη Ιουλίου, η πρόσβαση στην Ιδρυματική άδεια του Matlab λήγει.

Προκειμένου να ανανεώσετε την πρόσβαση σας στην άδεια του Matlab θα πρέπει να κάνετε ξανά login στον Ιδρυματικό σας λογαριασμό χρησιμοποιώντας το μενού στην πάνω δεξιά γωνία του παραθύρου του Matlab.

Με αυτόν τον τρόπο επιβεβαιώνετε την ιδιότητά σας ως μέλος του ΕΜΠ και ανανεώνετε την πρόσβαση σας στην άδεια του Matlab.