

# WORKFORCE INSIGHTS & ATTRITION

Year

Department

Employee Name

City

All

All

All



3.70

Average Performance Rating

1491

No of Left Employees

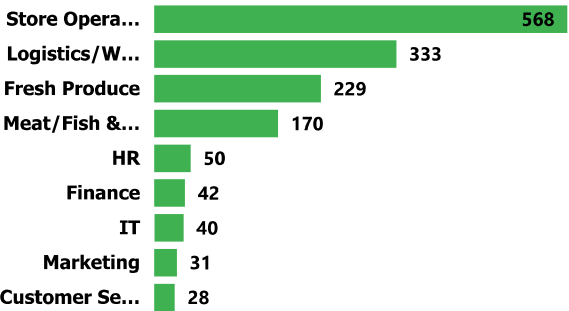
27.25K

Average Annual Base Salary

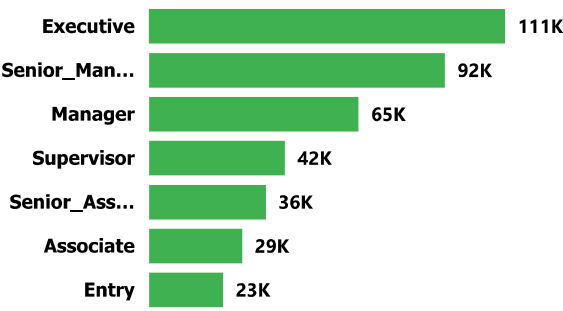
7.24

Average Employee Satisfaction

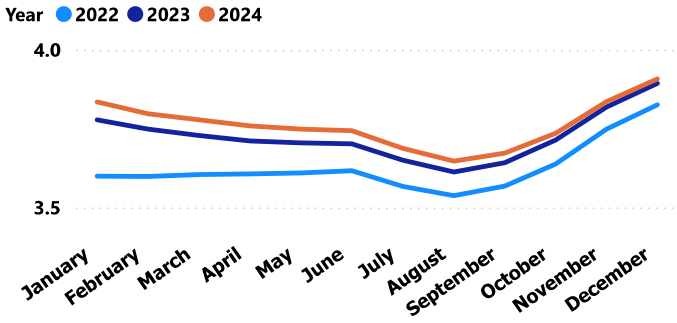
## Left Employees by Department



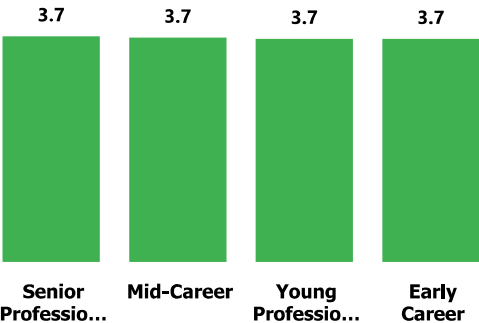
## Average Annual Base Salary by Job Level



## Average Employee Performance by Month



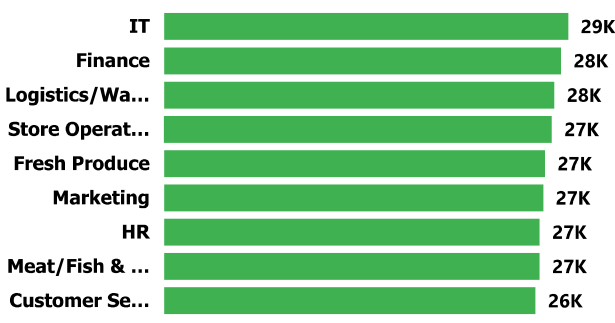
## Average Performance Rating by Age Bands



## Average Employee Satisfaction by Department



## Average Annual Salary by Department





## PERFORMANCE, TRAINING & PRODUCTIVITY



✓

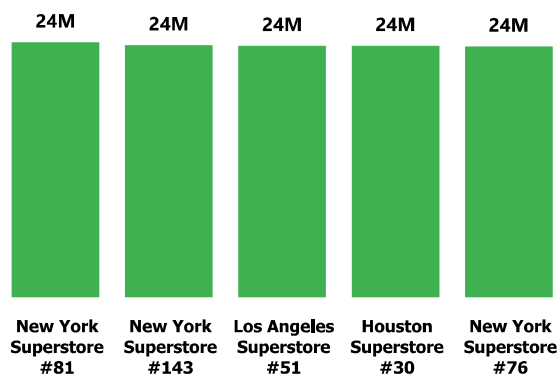
✓

11

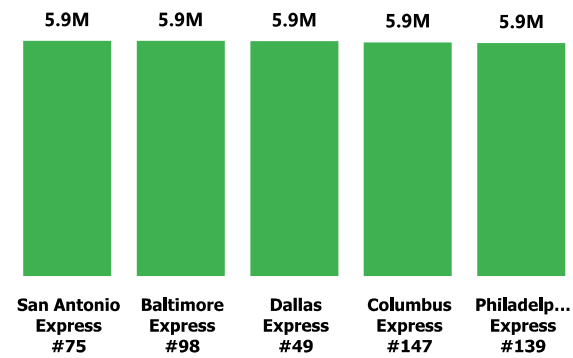
### Top 10 Managers based on team Performance

Manager_Name	Department	Average Performance
Tiffany Johnston	Finance	4.04
Victoria Marshall	Customer Service	3.88
Stephen Parks	IT	3.80
Susan May	Customer Service	3.79
Tiffany Phillips	Customer Service	3.77
Tina Walter	Store Operations	3.77
Zachary Santiago	Store Operations	3.77
Susan May	Marketing	3.76
Tamara Riddle	Store Operations	3.75
Stephen Parks	Marketing	3.73
<b>Total</b>		<b>3.67</b>

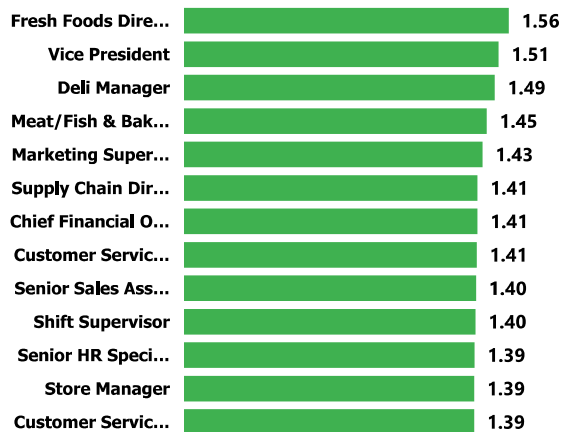
### Top 5 stores by Sales



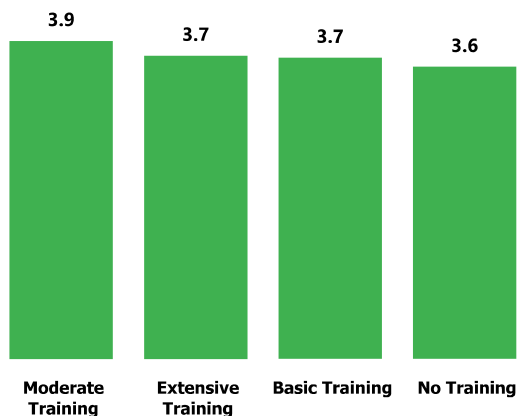
### bottom 5 stores by Sales



### Average of Productivity\_Index by Job\_Role



### Average of Performance Rating by Training Hours Band



Full_Name	Performance	Employee_Satisfaction
Aaron Boyd	5.00	8.50
Aaron Mayer	4.97	9.50
Adam Arnold	5.00	8.70
Alexander Brown	5.00	9.90
Alexandria Wise	4.96	9.30
Alison Livingston	5.00	8.20
Alison Short	5.00	9.60
Allen Martinez	5.00	8.30
Amanda Johnson	5.00	6.80
Amanda Walters	5.00	7.70
Amber Fernandez	4.99	10.00
Ana Jensen MD	5.00	8.50
Andrew Avila	5.00	10.00
Angel Aguirre	5.00	8.70
Anne Wheeler	4.96	9.20