

## HOW TO INSTALL NOHAT RANSOMWARE PROTECTION TOOL

- i. Visit [www.nohat.io](http://www.nohat.io)
- ii. Click on “Get Started”


[Home](#)[About us](#)[Solutions](#)[Contact us](#)[Get Started](#)

### Trusted and Transparent Security Solution.


Discover the essence of true security with our trusted and transparent security solution. We prioritize your safety above all else, offering an unwavering commitment to transparency and reliability. Experience the freedom to live without fear, knowing you have a safeguard you can trust.

[Get Started](#)[Learn More](#)

- iii. Click on Download to download the NoHat Software



### Solutions



### NoHat Monitoring Solution

NoHat Malware Monitoring solution employs advanced algorithms and real-time monitoring to scrutinize every incoming file. Its intelligent system swiftly identifies potential threats, ensuring your computer remains free from malicious intrusions.

#### Key Features:

- Real-time Monitoring
- Malicious File Detection
- Automatic Deletion

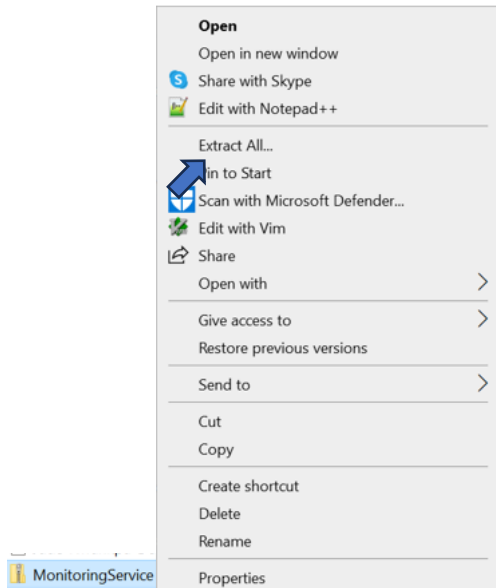
[Get License](#)[Download](#)

MonitoringService.zip

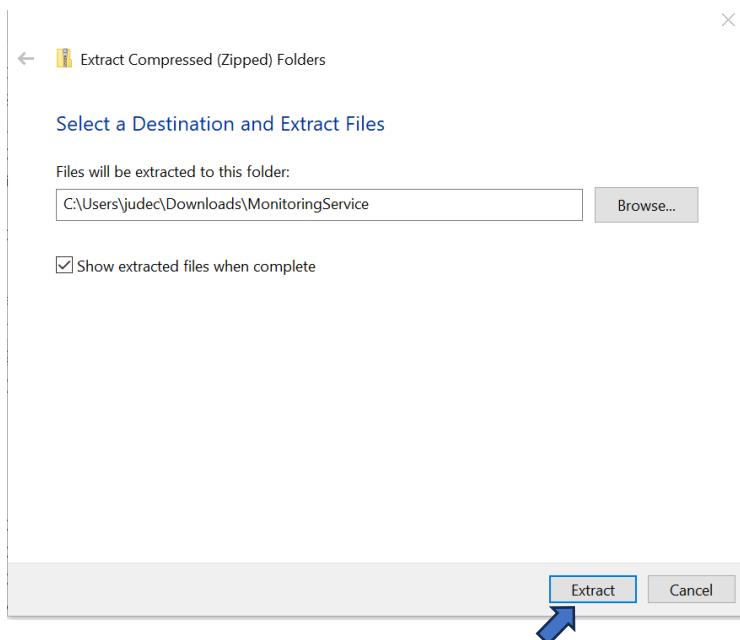
[Open file](#)[See more](#)

## HOW TO INSTALL NOHAT RANSOMWARE PROTECTION TOOL

- iv. right click on the folder and “Extract all”



- v. Extract to any destination of choice. In my case  
“C:\Users\{username}\Downloads\MonitoringService”



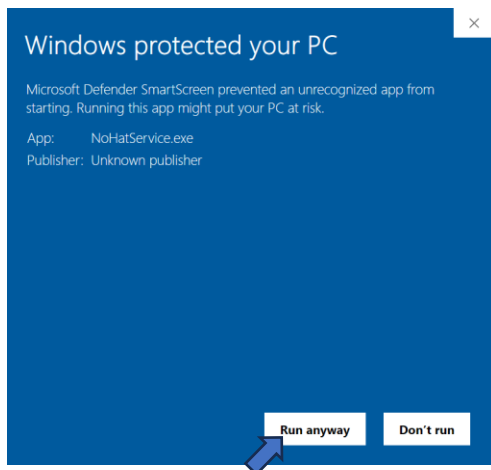
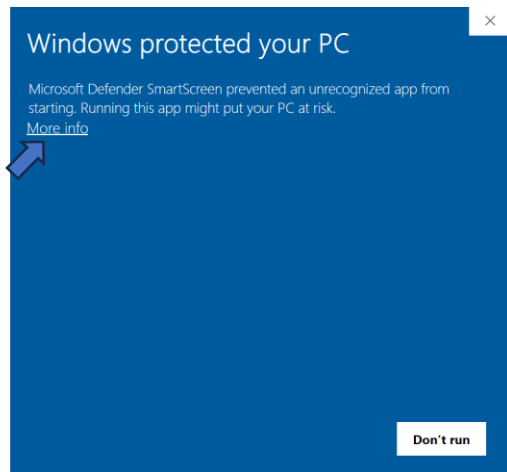
## HOW TO INSTALL NOHAT RANSOMWARE PROTECTION TOOL

- vi. You will see the following completion page.
- vii. Double click on NoHATService to install the software.

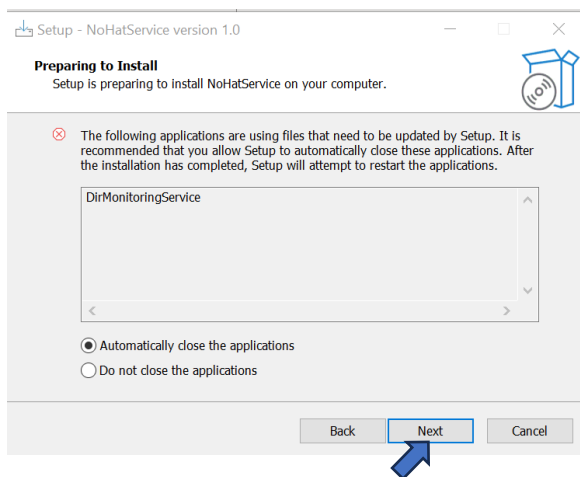
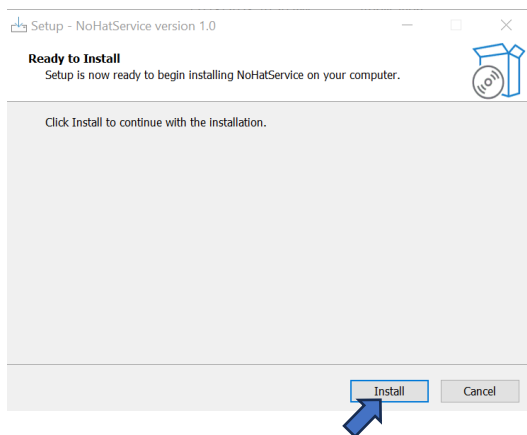
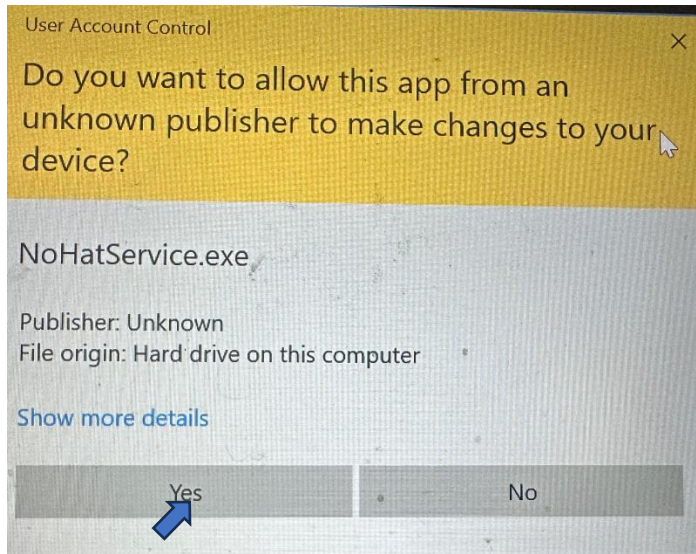
This PC > Downloads > MonitoringService

Name	Date modified	Type	Size
_MACOSX	12/18/2023 10:50 PM	File folder	
NoHatService	12/18/2023 10:50 PM	Application	12,472 KB

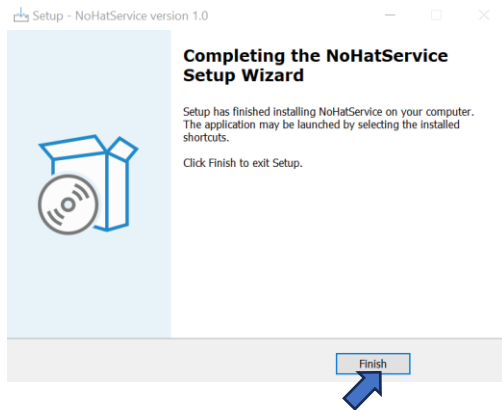
- viii. Click on “more info” and “Run anyways”




## HOW TO INSTALL NOHAT RANSOMWARE PROTECTION TOOL



## HOW TO INSTALL NOHAT RANSOMWARE PROTECTION TOOL



Goto your desktop you will see the following software, double click on NoHATUI



- ix. Check to see if software was installed successfully by going to the Events, License and About tabs

