



Brazilian E-Commerce
(Dataset by Olist)
2016-2018

Product Category



All



Customer State



All



Seller State



All



Order Status



All



\$15.63M

Total Revenue (Sales +
Freight)

\$13.41M

Total Sales

\$2.22M

Total Freight

97.26K

Total Distinct Orders

99.44K

Total Customers

4119

Total Distinct Cities
(Customer)

27

Total Distinct States
(Customer)

23

Total Distinct States
(Sellers)

3033

Total Sellers

4.09

Average of Review Score

611

Total Distinct Cities
(Sellers)

97.05K

Total Distinct Reviews

32K

Total Products

71

Product Categories



Brazilian E-Commerce
(Dataset by Olist)
2016-2018

Product Category

Customer State

Seller State

Order Status

\$15.63M

Total Revenue

\$13.41M

Total Price

\$2.22M

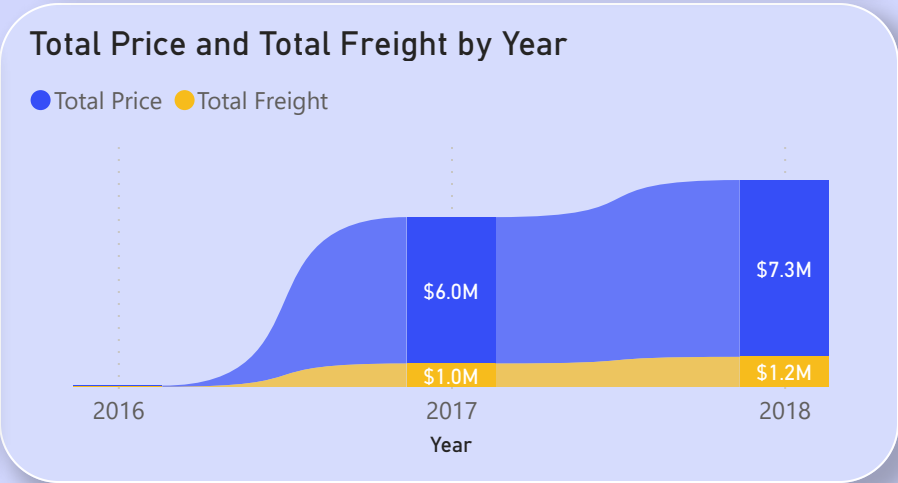
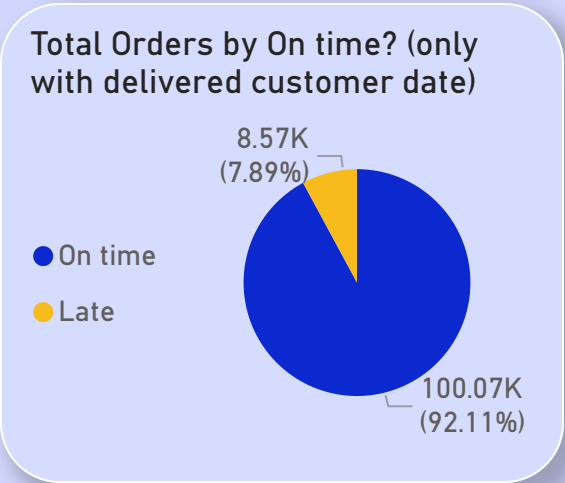
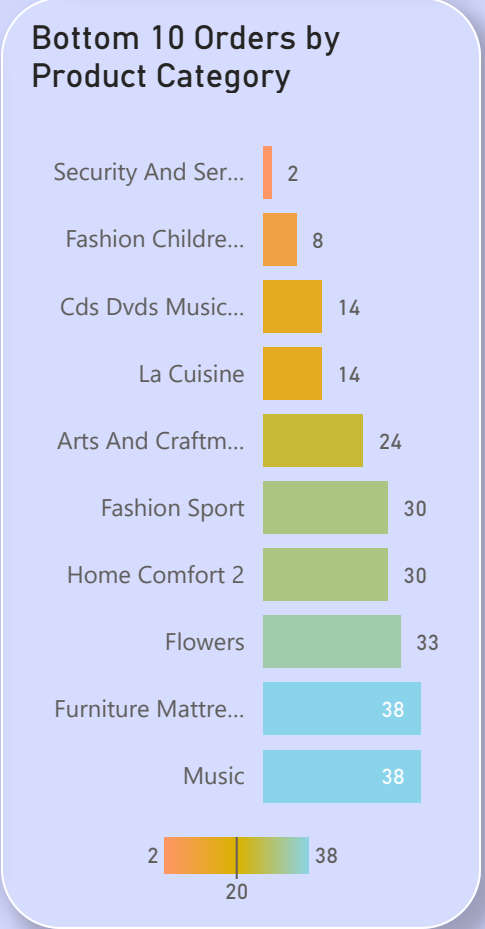
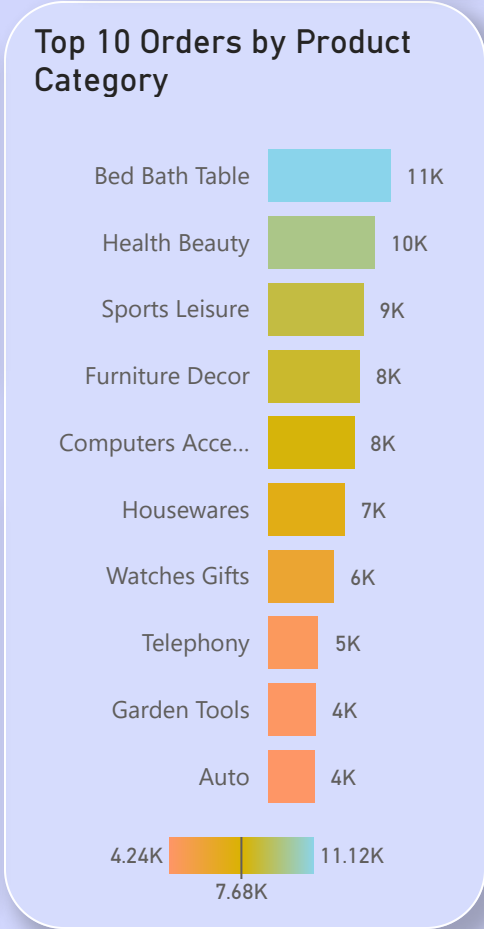
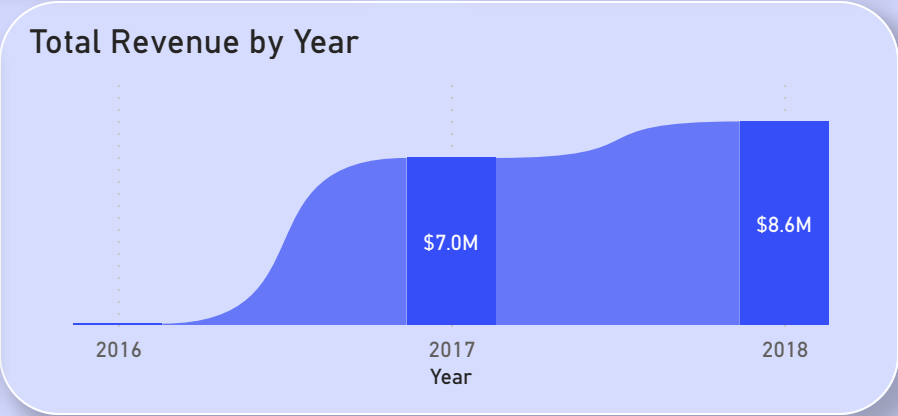
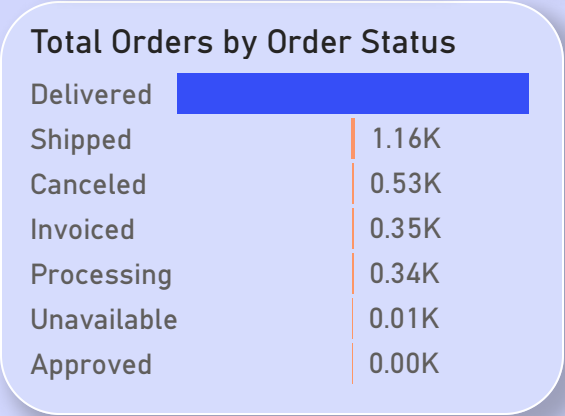
Total Freight

111.02K

Total Orders

97.26K

Total Distinct Orders





Brazilian E-Commerce
(Dataset by Olist)
2016-2018

Product Category
All

Customer State
All

Seller State
All

Order Status
All

\$15.63M

Total Revenue

111.02K

Total Orders

99.44K

Total Customers

97.05K

Total Distinct Reviews

4.09

Average of Review Score

97.26K

Total Distinct Orders

27

Total Distinct States...

4119

Total Distinct Cities (...)

