

Batsman_Name

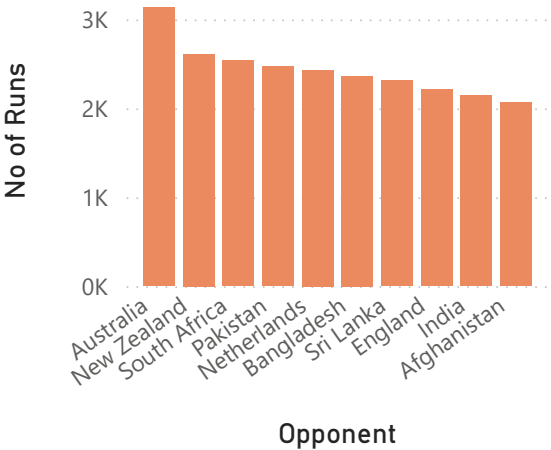
Search

Abdullah Shafique

Adam Zampa

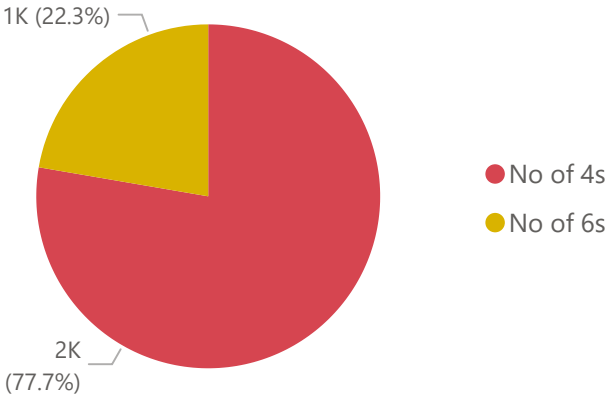
Adil Rashid

No of Runs by Opponent



Type of Dismissal	Opponent
	Bangladesh
	Netherlands
b Adil Rashid	England
b Aiden Markram	South Africa
b Angelo Mathews	Sri Lanka
b Aryan Dutt	Netherlands
b Azmatullah Omarzai	Afghanistan
b Bas de Leede	Netherlands
b Chris Woakes	England
b Colin Ackermann	Netherlands
b David Willey	England

No of 4s and No of 6s



Quick measure

24K

No of Runs

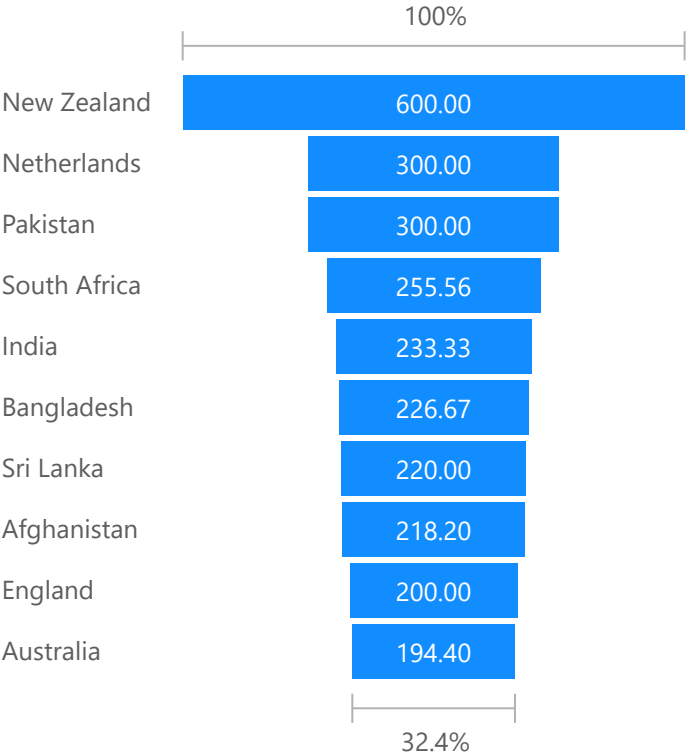
82.50

Average of Strike_Rate

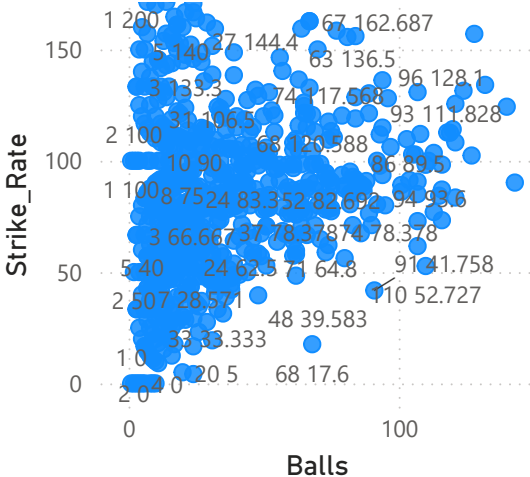
27K

Sum of Balls

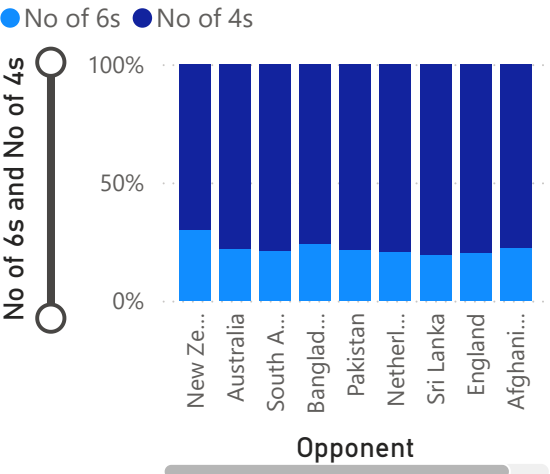
Strike_Rate



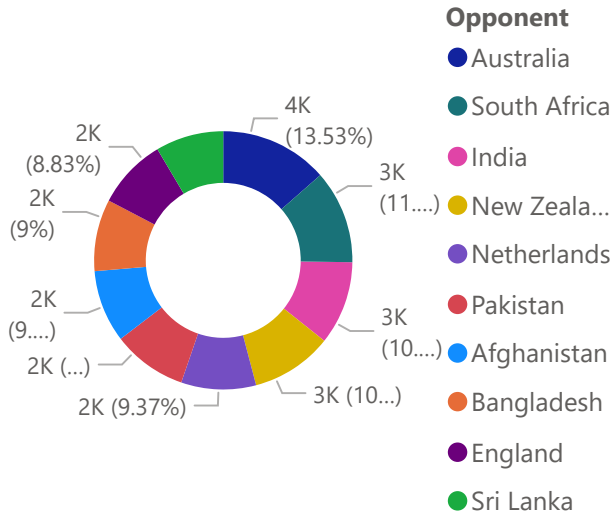
Balls and Strike_Rate



No of 6s and No of 4s



No of Balls played

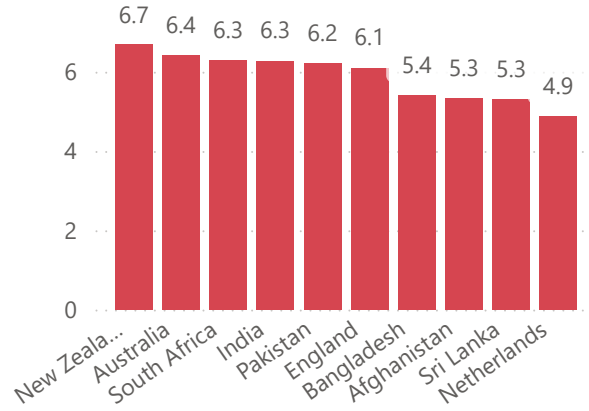


Bowler_Name

Bum

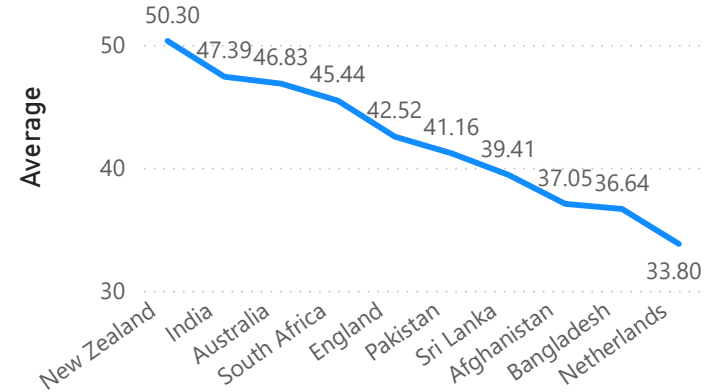
JaspritBumrah

Economy



Opponent

Average

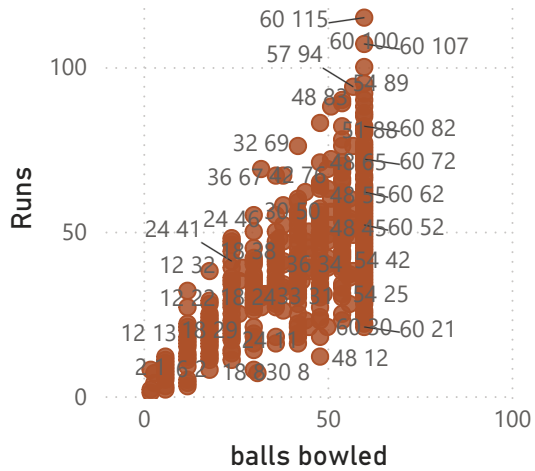


Opponent

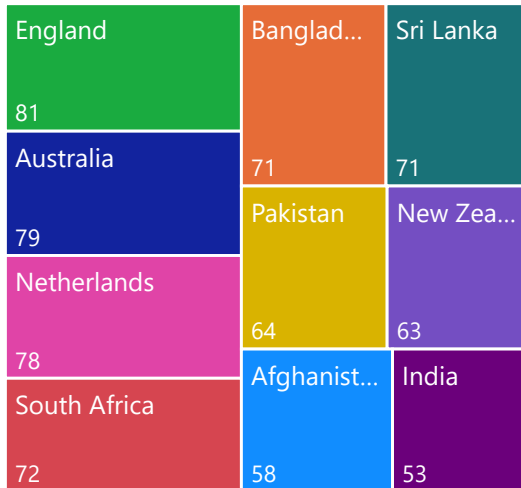
690

Sum of Wickets

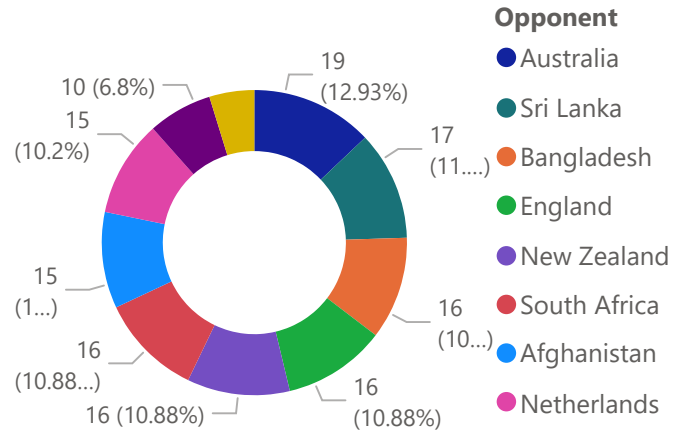
balls bowled and Runs



No of Wickets

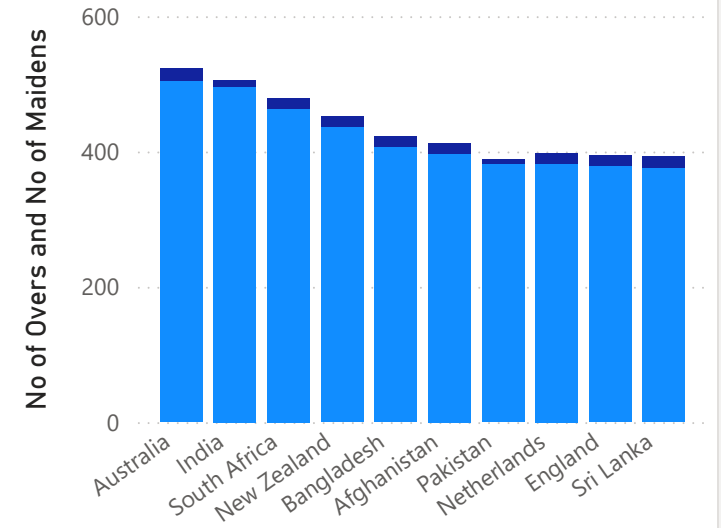


No of Maidens



No of 3W

No of Overs No of Maidens



Opponent

Afghan...	Austra...	Bangla...
England	India	Nether...
New Z...	Pakist...	South ...

Batsman_Name	Sum of Runs
Will Young	206
Wesley Barresi	83
Virat Kohli	765
Vikramjit Singh	98
Usama Mir	0
Trent Boult	21
Travis Head	391
Towhid Hridoy	164
Tom Latham	155
Tim Southee	16
Tenaka Deyvane	180
Total	24284

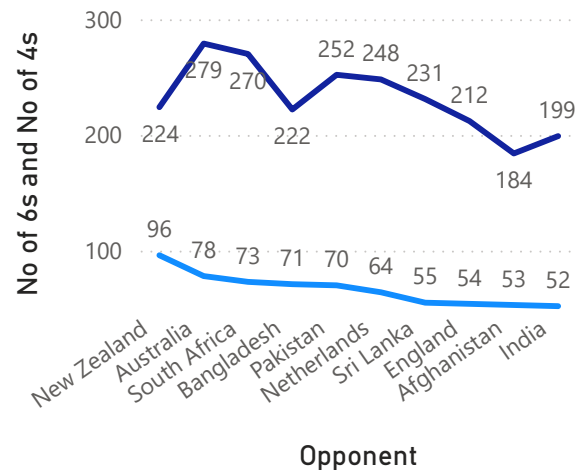
Opponent	Economy
New Zealand	6.7
Australia	6.4
South Africa	6.3
India	6.3
Pakistan	6.2
England	6.1
Bangladesh	5.4
Afghanistan	5.3
Sri Lanka	5.3
Netherlands	4.9

Opponent	Count	Percentage
Australia	19	12.93%
Sri Lanka	17	11.56%
Bangladesh	16	10.88%
England	16	10.88%
New Zealand	16	10.88%
South Africa	15	10.2%
Afghanistan	15	10.2%
Netherlands	10	6.8%
Other	7	4.76%

Sum of Wickets

Sum of Runs

● No of 6s ● No of 4s



Country	Percentage
England	81
Australia	79
Netherlands	78
South Korea	72
Bangladesh	71
Pakistan	64
Afghanistan	58
Sri Lanka	71
New Zealand	63
India	53

[illegible]