

MMMILC Summary Report

2016-04-04 16:56:45

Table 1: Summary Statistics

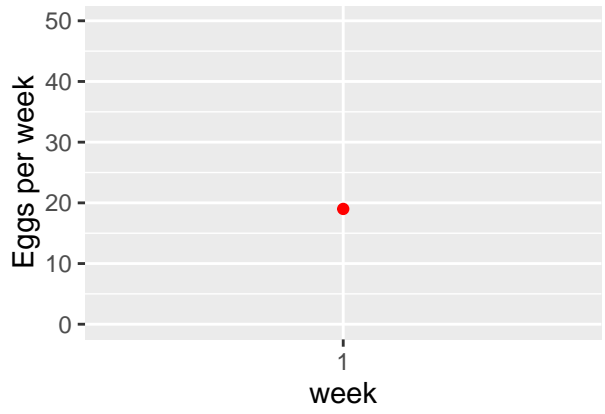
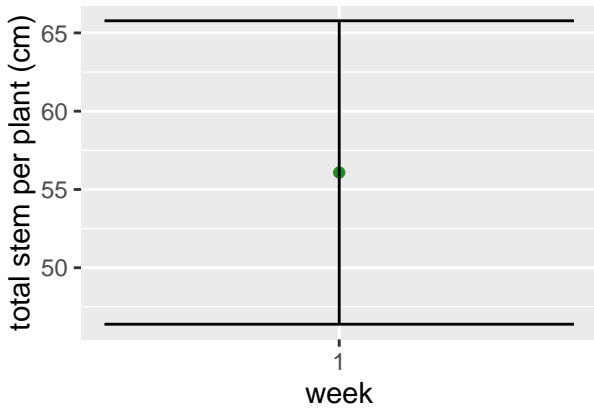
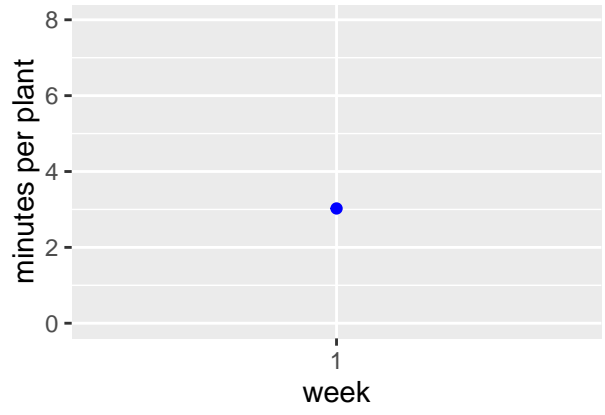
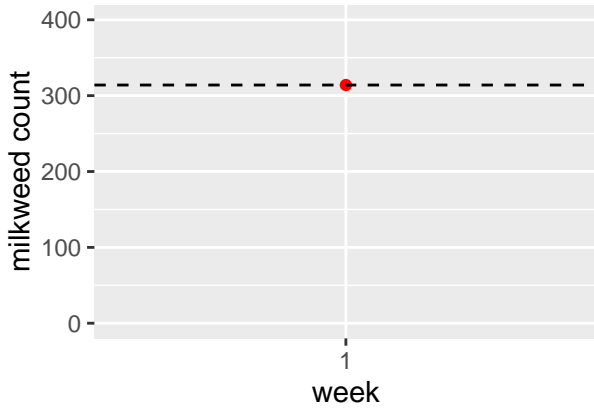
	nObs	avgGreen	larvaePerPlant	eggPerPlant
overall	314	97.92	0	0.06
lastWeek	314	97.92	0	0.06

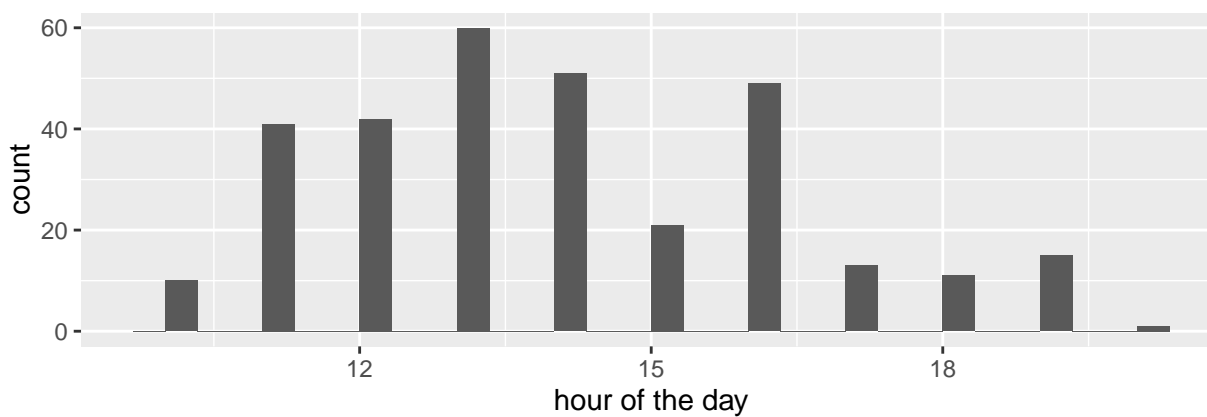
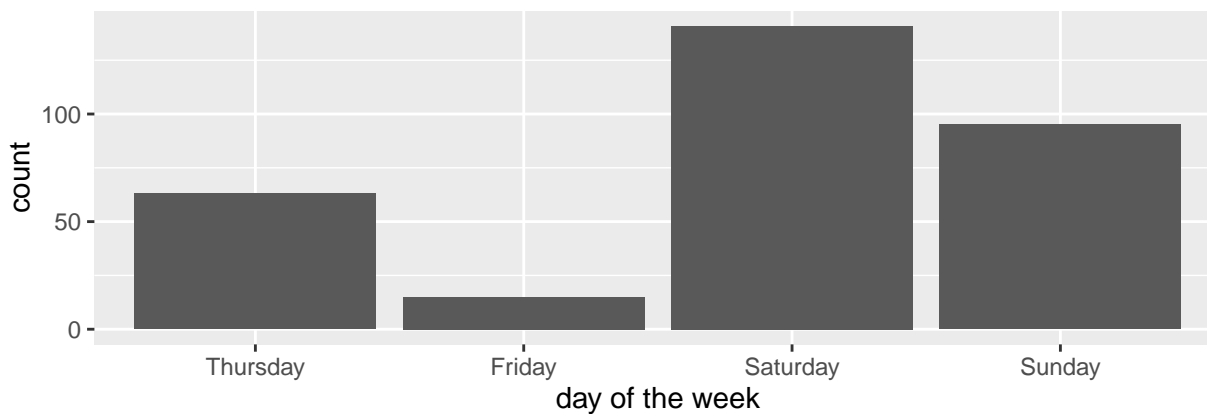
Table 2: Milkweed Status

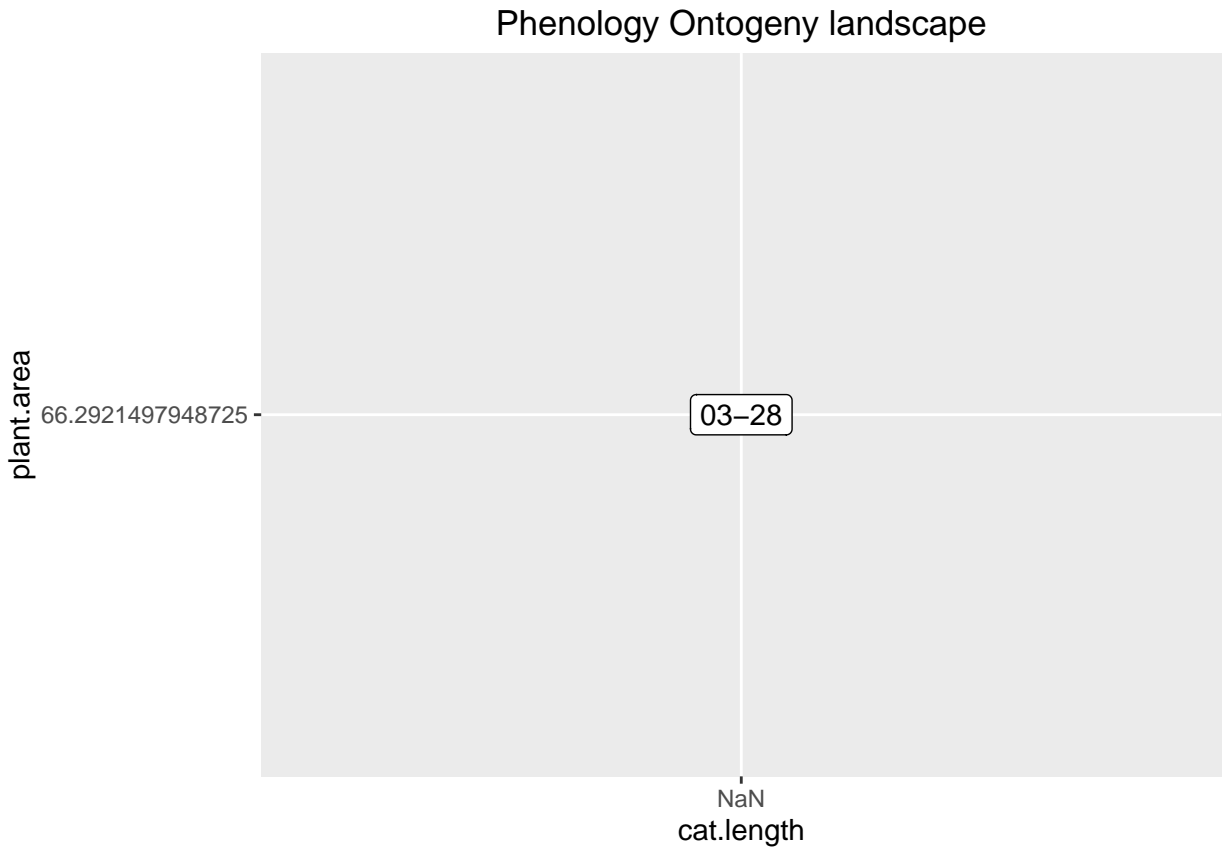
ALIVE	ERROR	N.E.	total
82	9	223	314

Table 3: Student Summary

	larvaeFound	livePlants	totalPlants	timeInField	timePerMilkweed
Sydney.Russo	0	14	48	128	2.666667
Alex.Preisler	0	11	32	147	4.59375
Alyssa.Lengtat	0	11	32	147	4.59375
Clare.Mullin	0	3	32	103	3.21875
Emma.Thomsen	0	13	32	117	3.65625
George.VanVorhis	0	3	32	103	3.21875
Griffin.Duisenberg	0	12	32	94	2.9375
Kyle.Tran	0	4	32	70	2.1875
Morgan.Mooney.McCarthy	0	13	32	117	3.65625
Scott.Soderquist	0	4	32	70	2.1875
Sean.Mahoney	0	14	32	94	2.9375
Zach.Johnson	0	12	32	94	2.9375
Cody.Phipps	0	12	31	77	2.483871
Fiona.O.Keeffe	0	12	31	77	2.483871
Fox.Conner	0	1	31	69	2.225806
Lemuel.Chang	0	1	31	69	2.225806
Paxson.Danzer	0	9	31	104	3.354839
Racha.Elsbach	0	9	31	104	3.354839
Maddie.English	0	0	16	34	2.125
Audrey.Dufresne	0	3	13	41	3.153846







Milkweeds surveyed last week

