



Curso Power BI

Desafio de Projeto DIO

Sales Report

selecione a data

01/09/2013

01/12/2014



118,73 Mi

Total das vendas

1,13 Mi

Unidades vendidas

9,21 Mi

Total dos Descontos

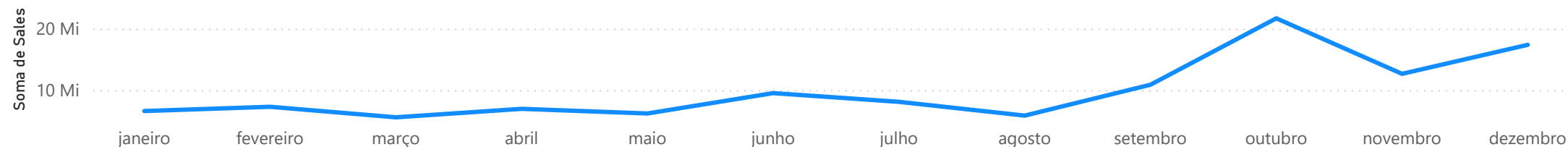
16,89 Mi

Total de Lucros

101,83 Mi

Soma de COGS

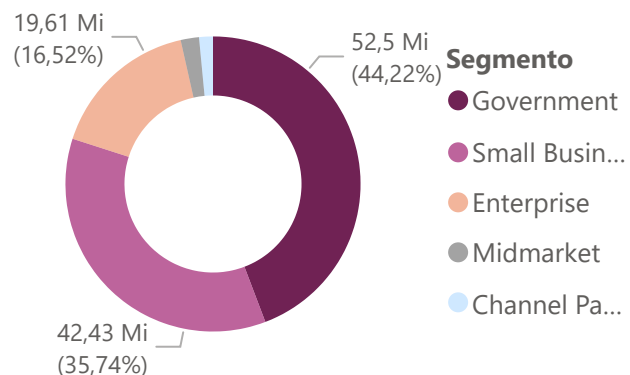
Soma de Vendas por Mês



Vendas x Segmento

rosca

barra



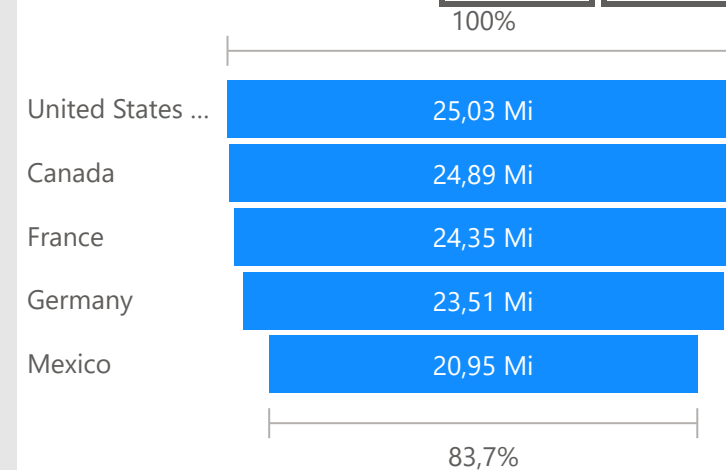
Soma de Vendas por Produto



Vendas x País - funil

funil

mapa





Curso Power BI

Desafio de Projeto DIO

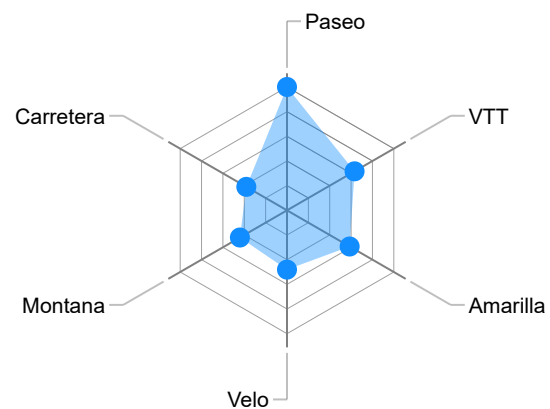
Report de Lucro Detalhado

2013


2014

Soma de Profit por Product

Axis ● Soma de Profit

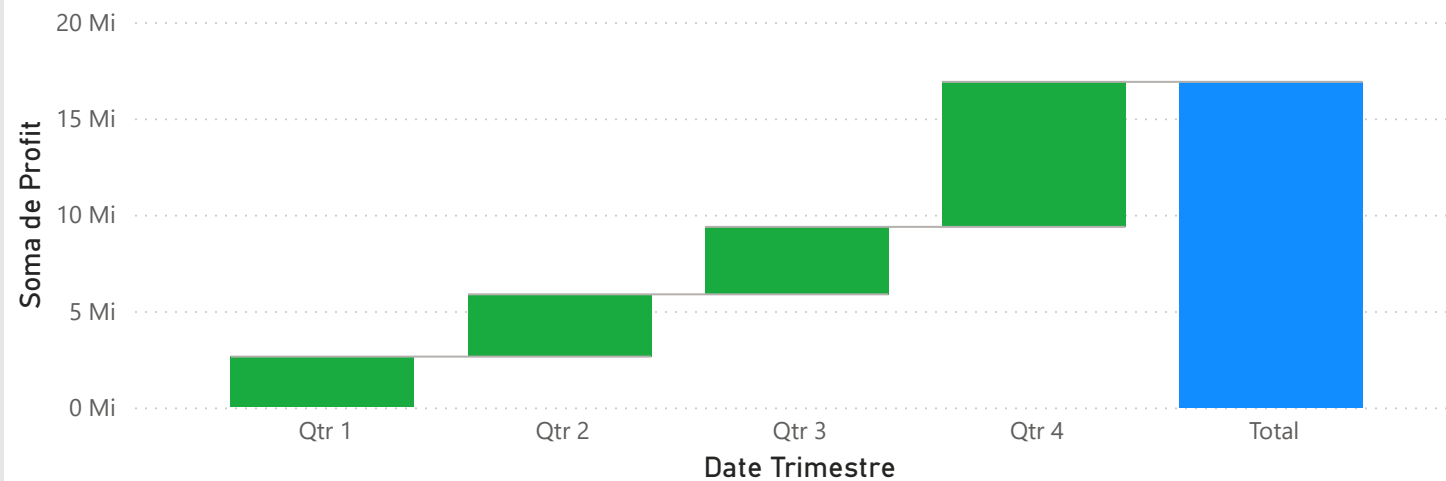


Soma de Profit por Segment



Soma de Profit por Trimestre

● Aumentar ● Diminuir ● Total



Country

Soma de Profit
16.893.702,26

France
3.781.020,78

Germany
3.680.388,82