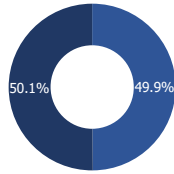


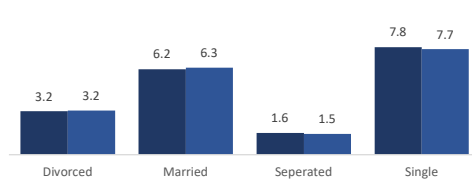
Car Insurance Claim Dashboard

By Gender: Male Female

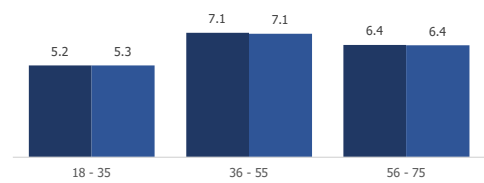
Total Claims by Gender (%)



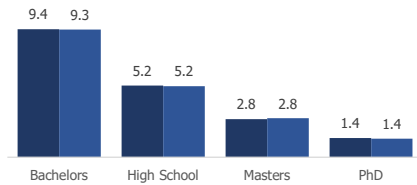
Average Claims by Gender and Marital Status ('000s)



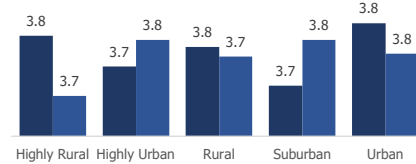
Average Claims by Gender and Age ('000s)



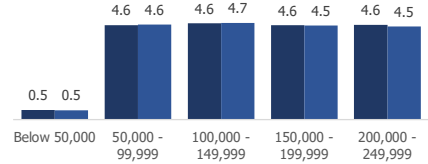
Average Claims by Gender and Education ('000s)



Average Claims by Gender and Coverage Zone ('000s)

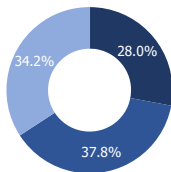


Average Claims by Gender and Household Income ('000s)

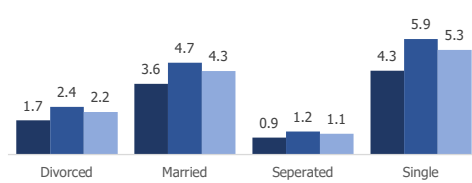


By Age: 18 - 35 36 - 55 56 - 75

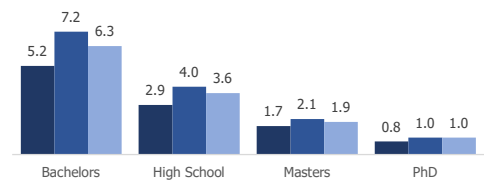
Total Claims by Age (%)



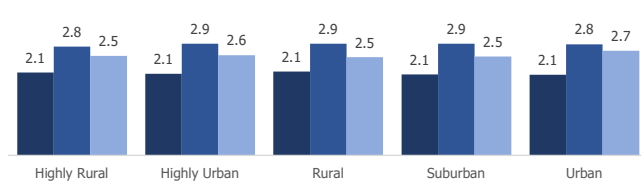
Average Claims by Age Group and Marital Status ('000s)



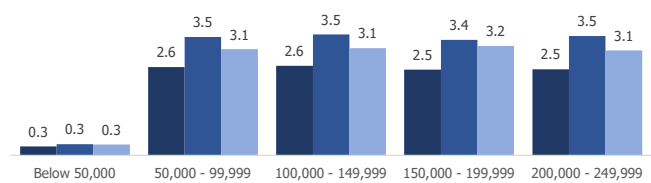
Average Claims by Age Group and Education ('000s)



Average Claims by Age Group and Coverage Zone ('000s)

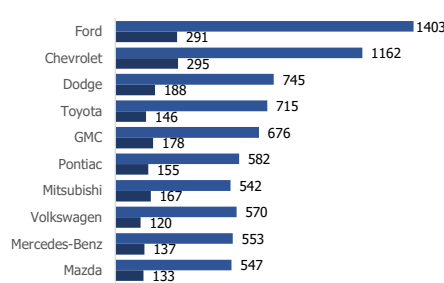


Average Claims by Age Group and Household Income ('000s)

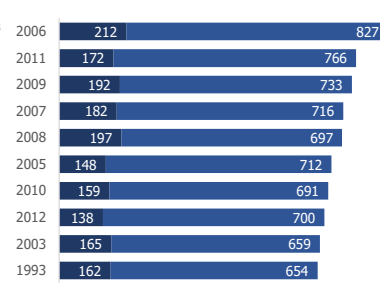


By Use: Commercial Private

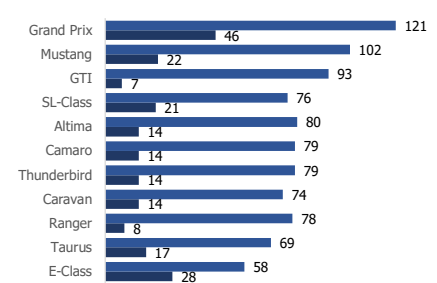
Top 10 Total Claims by Car Make and Use



Top 10 Total Claims by Car Year and Use

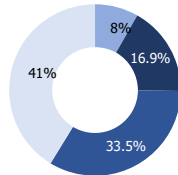


Top 10 Total Claims by Car Model and Use



By Marital Status: Divorced Married Seperated Single

Claims by Marital Status



Average Claims by Marital Status and No of Kids ('000s)

