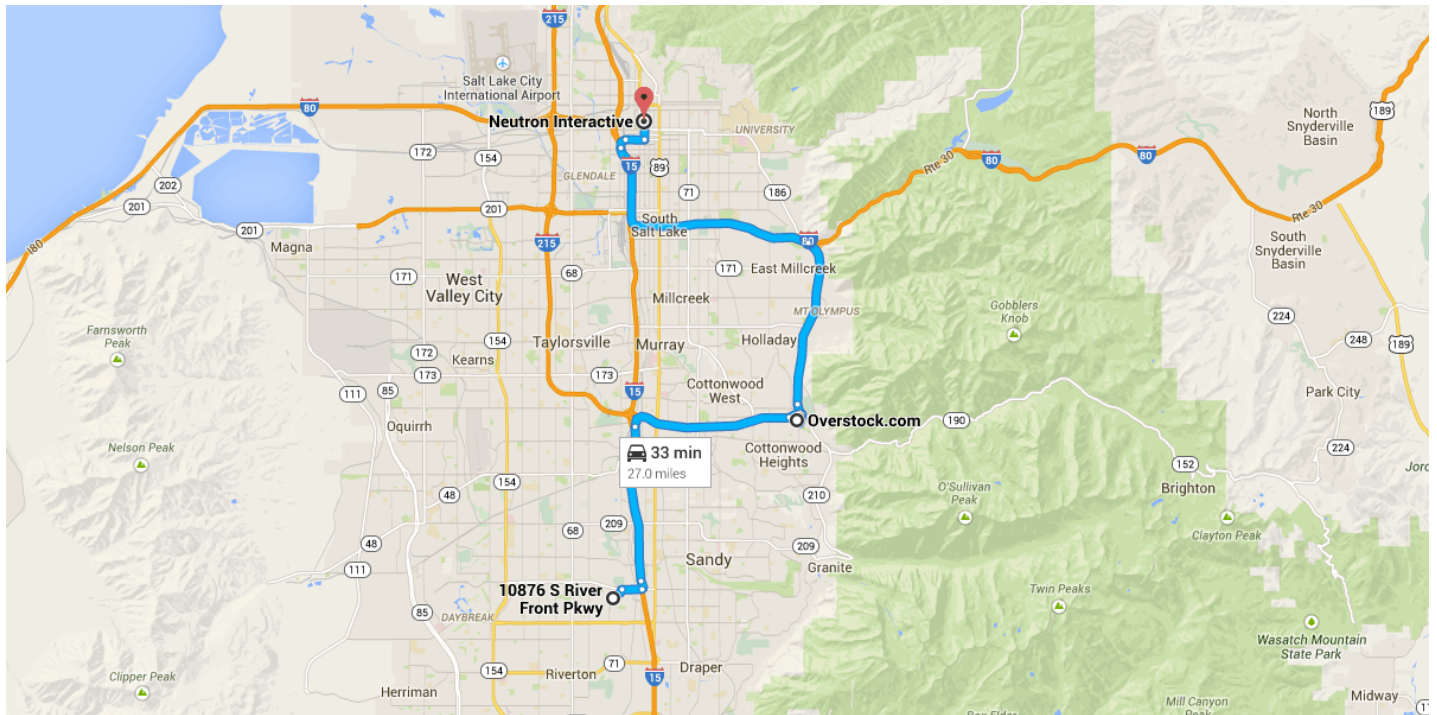


Directions from 10876 S River Front Pkwy to Neutron Interactive



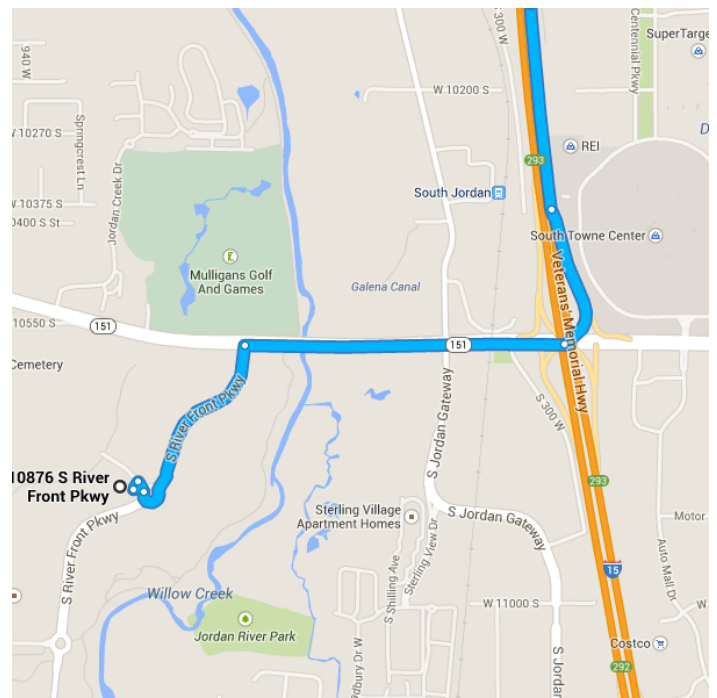
o 10876 S River Front Pkwy

South Jordan, UT 84095

Get on I-15 N in Sandy from S River Front Pkwy and W 10600 S/S Jordan Pkwy W

1.4 mi / 4 min

1. Head **northeast** toward 10840 S/River Stone Way
92 ft
2. Turn **right** at the 1st cross street onto 10840 S/River Stone Way
118 ft
3. At the traffic circle, take the **3rd** exit onto S River Front Pkwy
0.4 mi
4. Turn **right** onto W 10600 S/S Jordan Pkwy W
0.6 mi
5. Slight **left** to merge onto I-15 N toward Salt Lake
0.3 mi

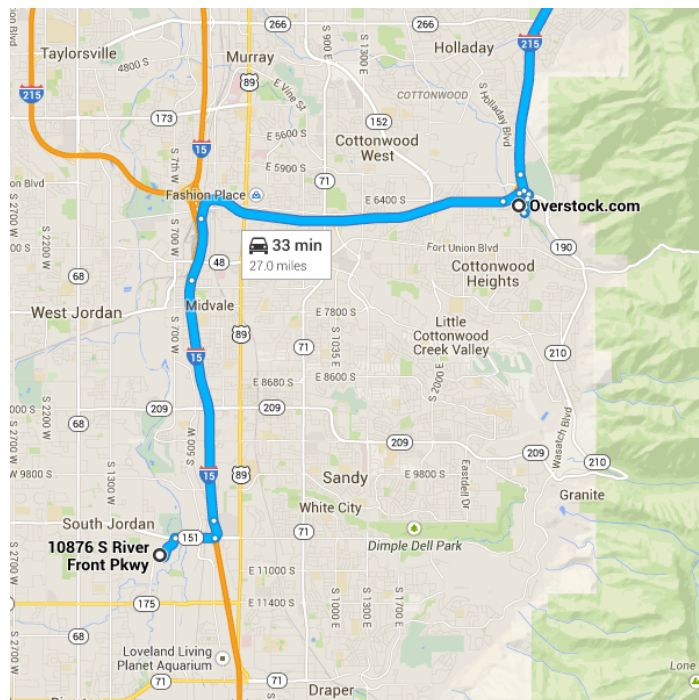


Drive along I-215 E/Belt Route. Take exit 6

from I-215 E/Belt Route

10.3 mi / 10 min

6. Merge onto I-15 N
3.8 mi
7. Take exit 298 for I-215 toward Belt Route
1.0 mi
8. Keep **right** at the fork, follow signs for I-215 E/Belt Route and merge onto I-215 E/Belt Route
5.0 mi
9. Take exit 6 for UT-190 E toward 3000 E
0.3 mi
10. Keep **right**, follow signs for South 3000 East S and merge onto S 3000 E
0.2 mi

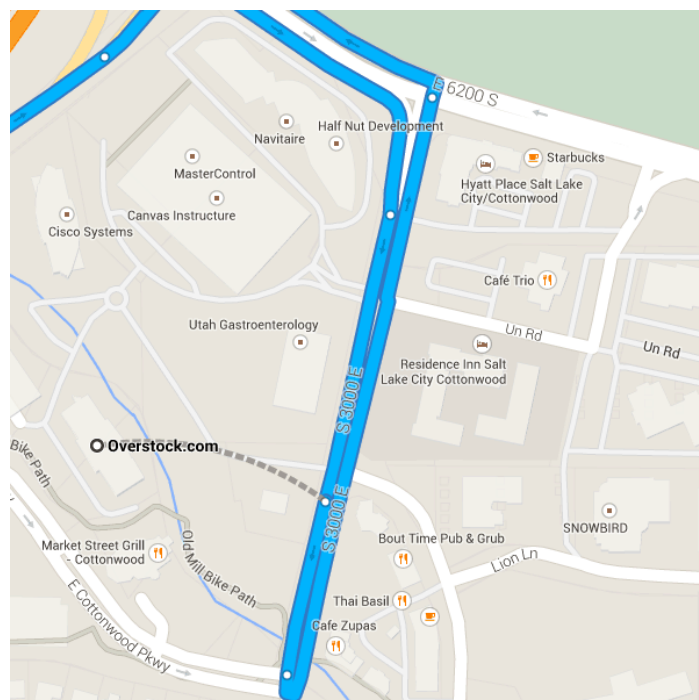


Merge onto S 3000 E

 Destination will be on the right

0.1 mi / 17 s

11.8 mi / 14 min






 Overstock.com

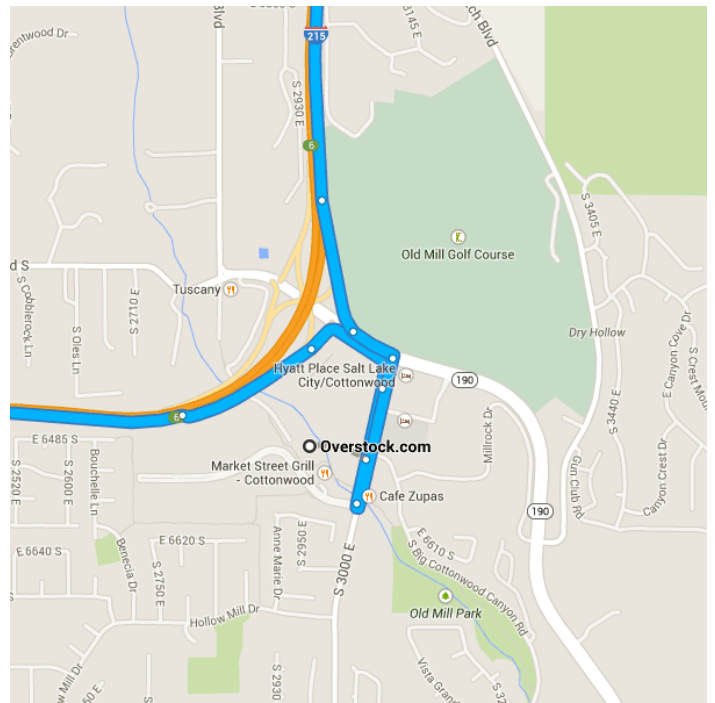
6350 South 3000 East, Cottonwood Heights, UT 84121

Get on I-215 N in Holladay from S 3000 E

0.8 mi / 3 min




12. Head **south** on S 3000 E toward Old Mill Bike Path
456 ft

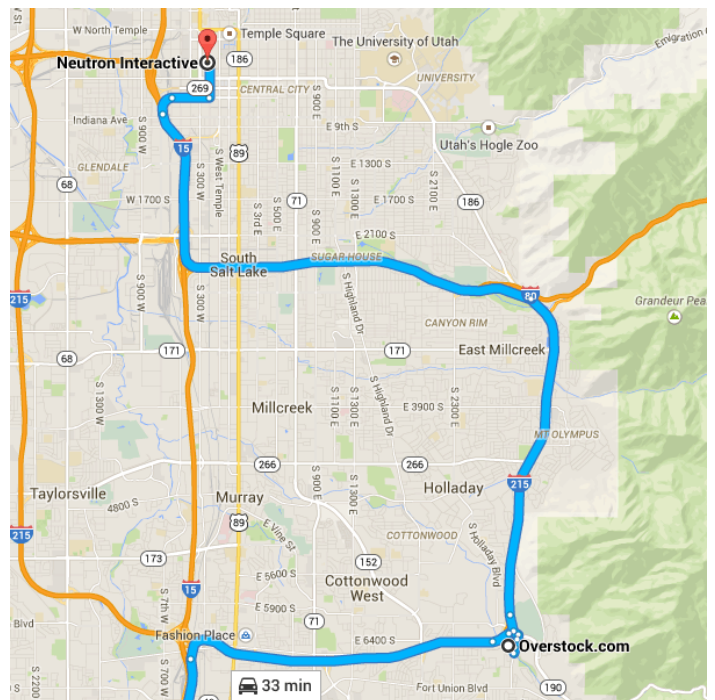
- 
 13. Make a U-turn at E Cottonwood Pkwy
 _____ 0.3 mi
- 
 14. Turn **left** onto UT-190 W/E 6200 S/Big Cottonwood Rd S
 _____ 0.1 mi
- 
 15. Take the ramp onto I-215 N
 _____ 0.3 mi



Follow I-215 N and I-80 W to W 600 S in Salt Lake City. Take exit 306 from I-80 W




_____ 13.4 mi / 12 min

- 
 16. Merge onto I-215 N
 _____ 5.1 mi
- 
 17. Take the exit on the **left** onto I-80 W toward Reno
 _____ 7.9 mi
- 
 18. Take exit 306 for 600 S
 _____ 0.3 mi

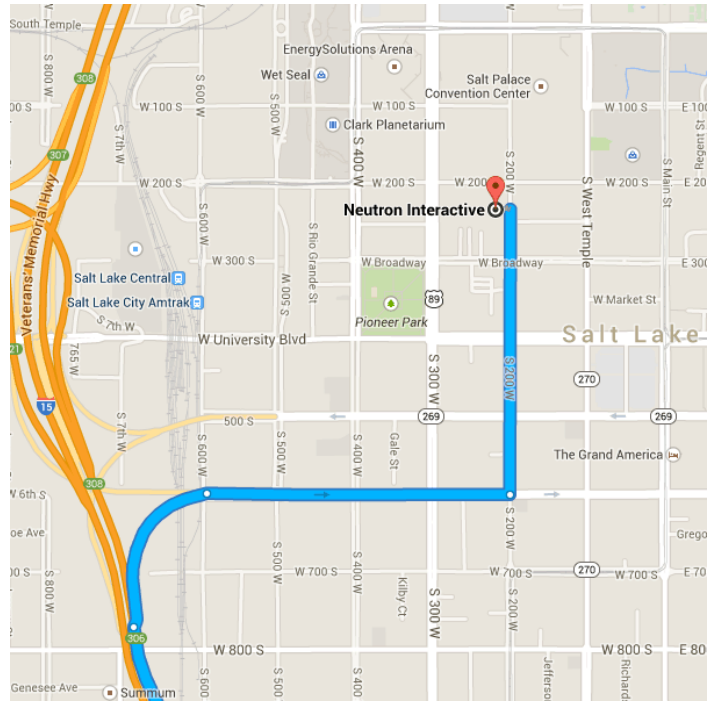


Continue on W 600 S. Drive to S 200 W

_____ 1.1 mi / 3 min

- 
 19. Continue onto W 600 S
 _____ 0.6 mi
- 
 20. Turn **left** onto S 200 W
 Destination will be on the left
 _____ 0.6 mi

15.3 mi / 18 min



📍 Neutron Interactive

224 South 200 West #210, Salt Lake City, UT 84101

These directions are for planning purposes only. You may find that construction projects, traffic, weather, or other events may cause conditions to differ from the map results, and you should plan your route accordingly. You must obey all signs or notices regarding your route.