


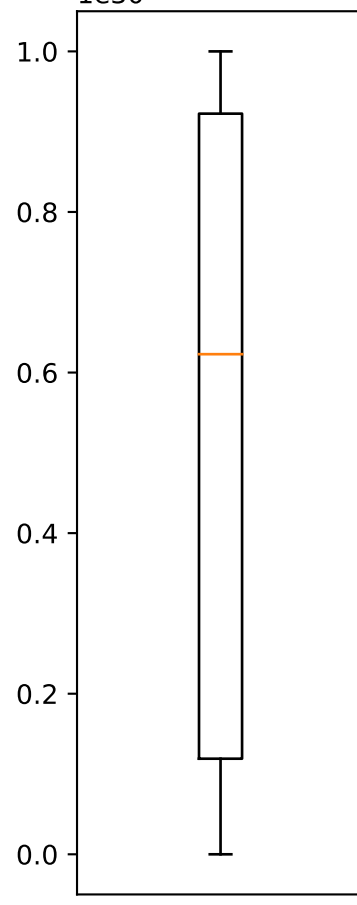


$\alpha$  CPE $K$  CPE $r_{en}$  (k $\Omega$ ) $1e30$   $r_{ex}$  (k $\Omega$ ) $a_m$  (cm<sup>2</sup>)