

Events 7

















+ ADD NEW EVENT

FILTER TAGS

0 / 7

SAVE

...

<input type="checkbox"/>	Title	Type	Specification	Value		
<input type="checkbox"/>	Construction	Industry Impact Analysis (D...	52 - Construction ...	NAICS	Enter Value(s) Below	 ... 
<b>Industry Impact Analysis (Detailed)</b>						
Wage & Salary Employment 51.5		Employee Compensation Enter a value		Total Output \$23,065,646		
Proprietor Employment 0		Proprietor Income \$0		Taxes on Production & Imports Enter a value		Other Property Income Enter a value
Total Employment Enter a value		Total Labor Income Enter a value		Intermediate Inputs Enter a value		SPENDING PATTERN
<input type="checkbox"/>	Lunch	Commodity Output	3510 - Limited-service resta...	\$513,750	  ... 	
<input type="checkbox"/>	Gas	Commodity Output	3408 - Retail services - Gas...	\$171,250	  ... 	
<input type="checkbox"/>	Electrical 514	Industry Impact Analysis (D...	514 - Electronic an...	NAICS	Enter Value(s) Below	 ... 
<b>Industry Impact Analysis (Detailed)</b>						
Wage & Salary Employment 0.7		Employee Compensation \$78,914		Total Output \$164,710		
Proprietor Employment 0		Proprietor Income \$0		Taxes on Production & Imports Enter a value		Other Property Income Enter a value
Total Employment Enter a value		Total Labor Income Enter a value		Intermediate Inputs Enter a value		SPENDING PATTERN
546 Unaggregated						
<input type="checkbox"/>	Electrical 515	Industry Impact Analysis (D...	515 - Commercial a...	NAICS	Enter Value(s) Below	 ... 
<b>Industry Impact Analysis (Detailed)</b>						
Wage & Salary Employment 0.7		Employee Compensation \$78,914		Total Output \$164,710		
Proprietor Employment 0		Proprietor Income \$0		Taxes on Production & Imports Enter a value		Other Property Income Enter a value
Total Employment Enter a value		Total Labor Income Enter a value		Intermediate Inputs Enter a value		SPENDING PATTERN
<input type="checkbox"/>	Electrical 60	Industry Impact Analysis (D...	60 - Maintenance ...	NAICS	Enter Value(s) Below	 ... 
<b>Industry Impact Analysis (Detailed)</b>						
Wage & Salary Employment 1.6		Employee Compensation \$177,173		Total Output \$369,798		
Proprietor Employment 0		Proprietor Income \$0		Taxes on Production & Imports Enter a value		Other Property Income Enter a value
Total Employment Enter a value		Total Labor Income Enter a value		Intermediate Inputs Enter a value		SPENDING PATTERN
<input type="checkbox"/>	Electricity Distribution	Industry Impact Analysis (D...	47 - Electric power...	NAICS	Enter Value(s) Below	 ... 
<b>Industry Impact Analysis (Detailed)</b>						
Wage & Salary Employment Enter a value		Employee Compensation Enter a value		Total Output \$104,388		
Proprietor Employment Enter a value		Proprietor Income Enter a value		Taxes on Production & Imports Enter a value		Other Property Income Enter a value
Total Employment Enter a value		Total Labor Income Enter a value		Intermediate Inputs Enter a value		SPENDING PATTERN
546 Unaggregated						

Groups 1

+ ADD NEW GROUP

MRIO

Title

McKinley County, NM Group

7 ...

Dollar Year

2024

Data Year

2022

Scale

1

...

Region

McKinley County, NM

...

VIEW RESULTS