

### STEP 1:



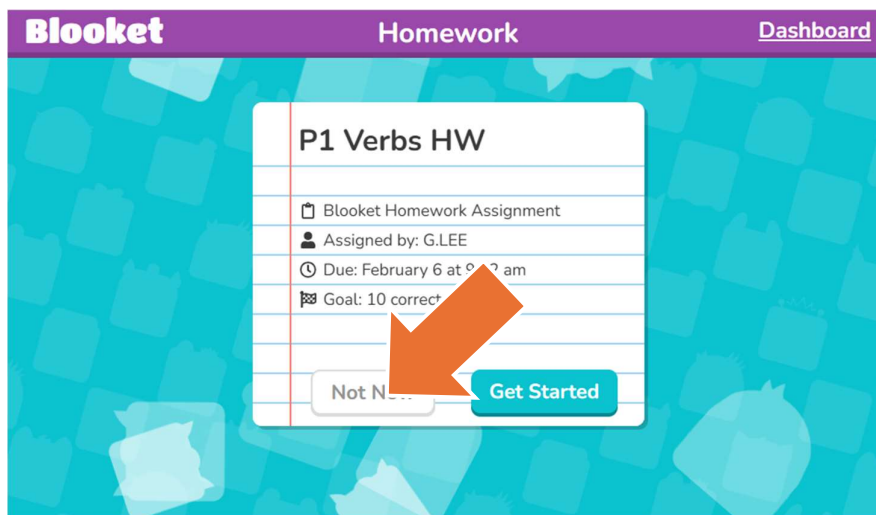
Scan the QR code on the site / at school to join the online exercise you want to join.

掃描網站上 / 學校提供的 QR code，加入你想參加的線上練習。

**Do not turn on the translation function on the browser.**

切勿使用瀏覽器的翻譯功能。



### STEP 2:



Click “Get Started”. **Log In is not needed** unless you want to save your statistics and customise your own character.

點擊「Get Started」。無需登入，除非你想儲存個人統計資料或自訂角色。

### STEP 3:



Click “Study” (or other modes if there are) and “Play”.

點擊「Study」（或選擇其他模式，如有）。點擊「Play」（播放/開始）。

## STEP 4: !!!Important!!!

# Enter Nickname

6G01 Brad Pitt



Type “Class+number” and “Name” in the **correct** order.

以正確順序填寫「班級+班號」和「名字」。

Example:

**6G01 Brad Pitt**


There should be **no space between class and number**, but **space after the number**.

班級和數字之間不要留空格 | 數字和姓名之間要留一個空格

**If the Nickname is not typed correctly, your name cannot be displayed on the leaderboard.**

如果格式輸入錯誤，你的姓名將無法正確顯示在排行榜上。

## STEP 5:



Let's Go

Click “Play” and then click “Let’s Go”!

點擊「Play」，然後點擊「Let’s Go」！

## STEP 6:

### Homework Complete!

You've completed the homework assignment! You can stop now or keep going (your teacher will see the extra effort)!

Keep Going

End Now

When you complete the “Homework”, you may **“End Now”** or **“Keep Going”** and try to be No.1!  
完成「Homework」(作業)後，你可以選擇：「**End Now**」結束遊戲，或「**Keep Going**」繼續挑戰，爭取成為全校第1名！