



LIKELION SKU

GROWL TO GROWTH
LIKELION SUNGKYUL UNIV.

Frontend

Next Level

Nav and Lottie

Nav

Nav 적용

Lottie

Lottie 적용

Nav

Nav

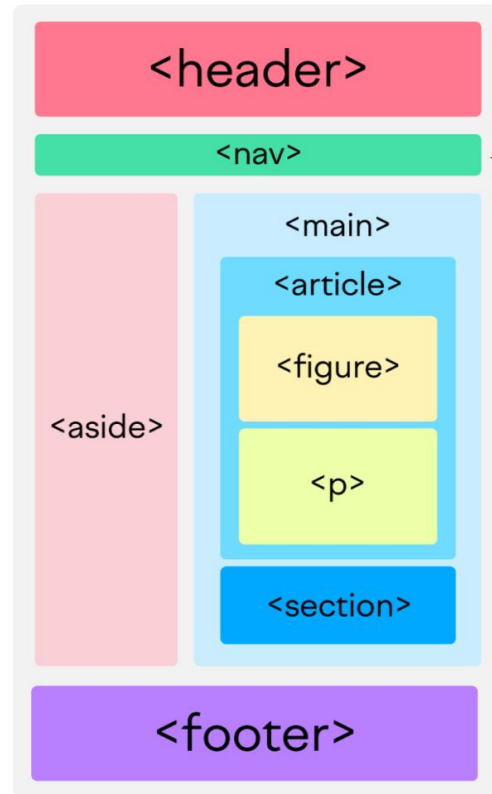
Nav 적용

Lottie

Lottie 적용



Semantic HTML



네비게이션을 정의하는 태그

- Logo
- 메뉴
- 링크
- 검색

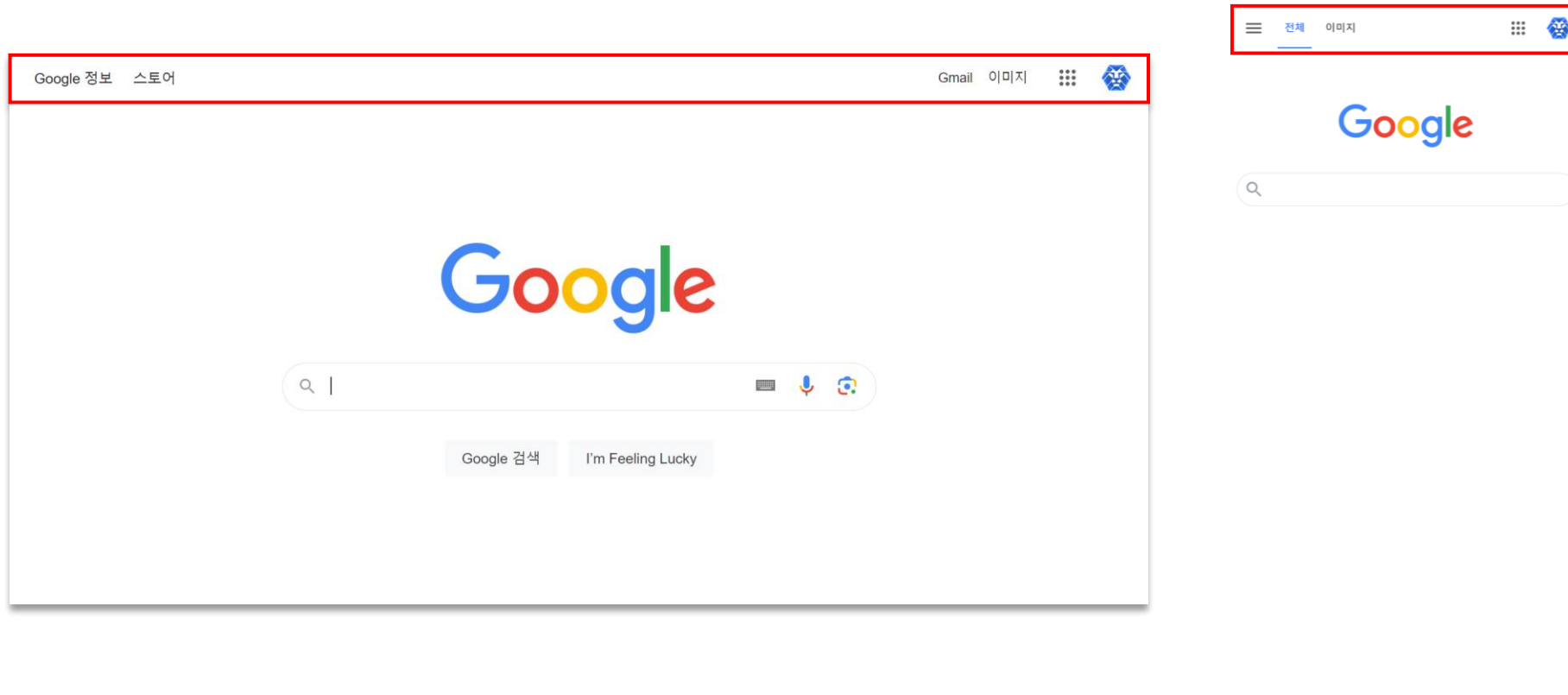
Nav

Nav 적용

Lottie

Lottie 적용

Navbar 예시

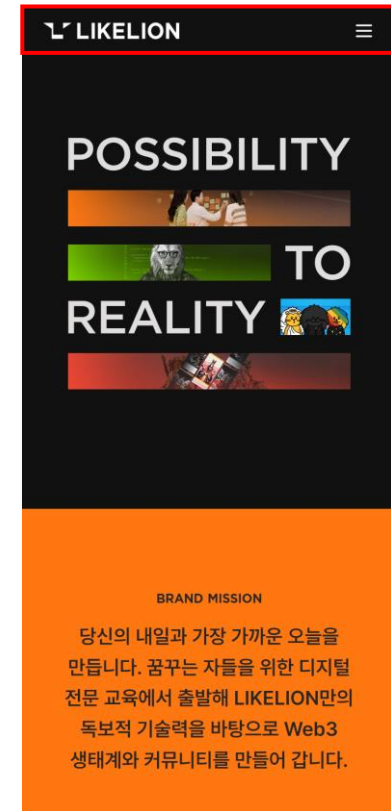
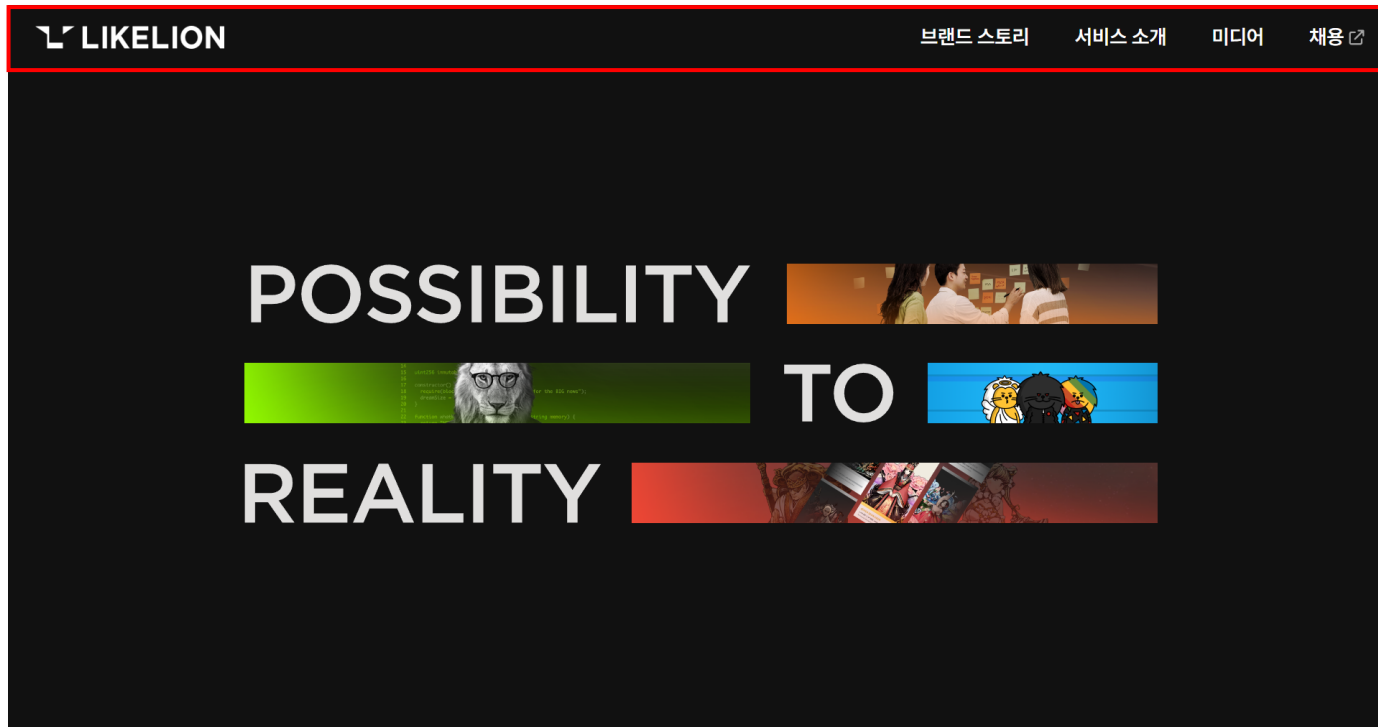
**Nav**

Nav 적용

Lottie

Lottie 적용

Navbar 예시



Nav

Nav 적용

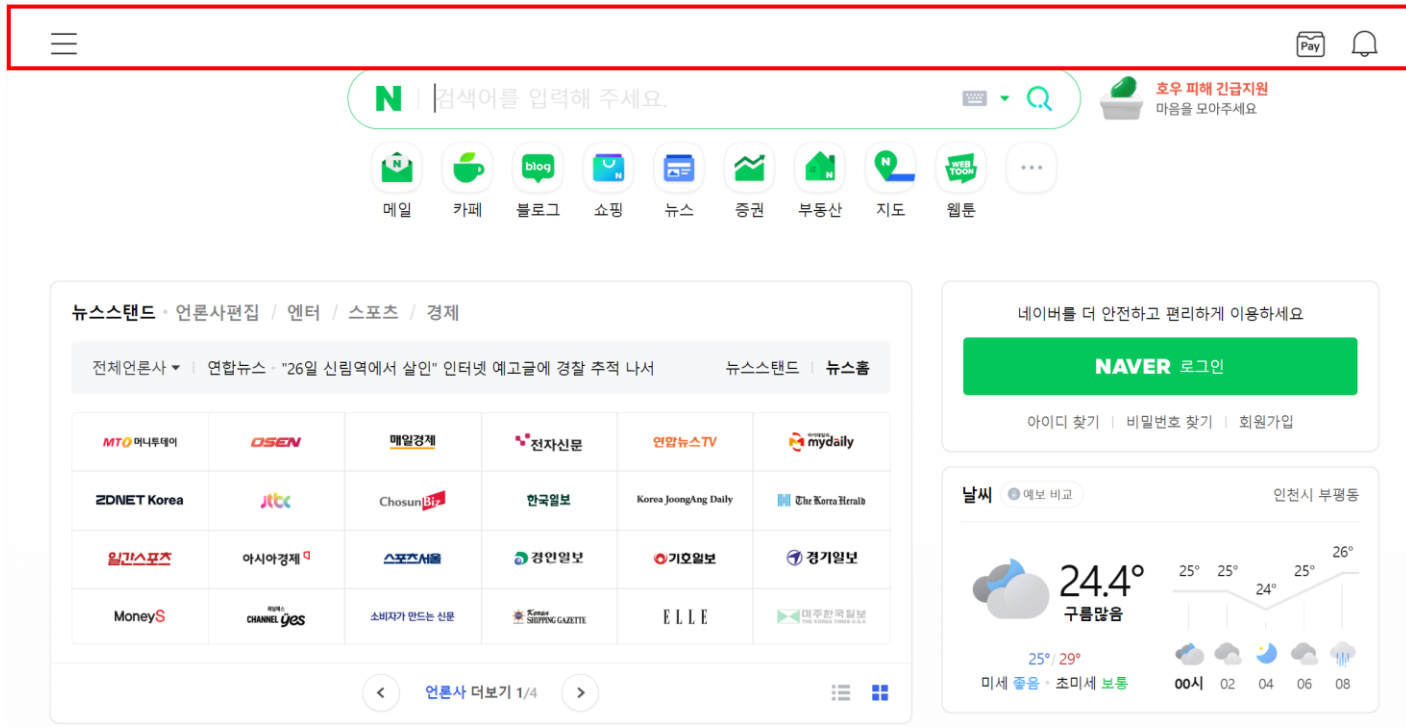
Lottie

Lottie 적용

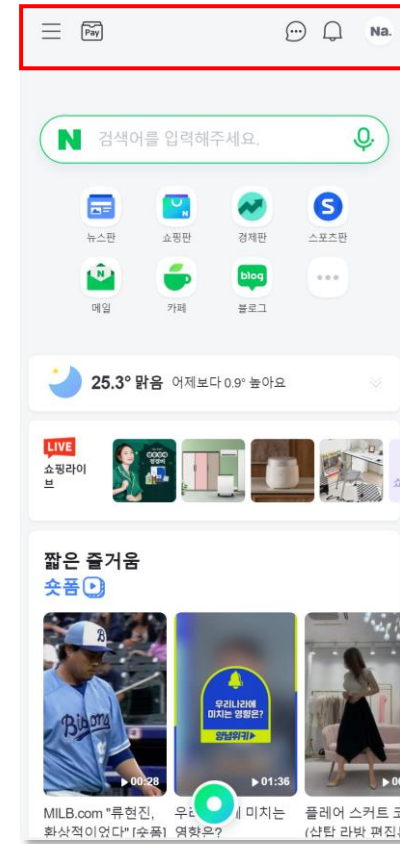


LIKELION SKU

Navbar 예시



GROWL TO GROWTH LIKELION SUNGKYUL UNIV.



Nav

Nav 적용

Lottie

Lottie 적용



이거 뭐라고 부를까요?

Nav

Nav 적용

Lottie

Lottie 적용



Nav

Nav 적용

Lottie

Lottie 적용

지금부터 실습해 봅시다.

Nav

Nav 적용

Lottie

Lottie 적용

팁 리마인드

Nav

Nav 적용

Lottie

Lottie 적용



LIKELION SKU

GROWL TO GROWTH
LIKELION SUNGKYUL UNIV.



“구현하고 싶은 기능 + generator”

Nav

Nav 적용

Lottie

Lottie 적용



LIKELION SKU

GROWL TO GROWTH
LIKELION SUNGKYUL UNIV.



“구현하고 싶은 기능 + CSS or JS”

Nav

Nav 적용

Lottie


Lottie 적용







이미지 동영상 쇼핑 도서 뉴스 지도 항공편 금융

검색결과 약 8,810,000개 (0.32초)

 **alvarotrigo.com**
<https://alvarotrigo.com/blog/hamburger-menu-css>
10+ Hamburger Menu Examples [CSS Only] - Alvaro Trigo
 2021. 12. 14. — A **Hamburger Menu** is a way to display navigation links on a website, usually for mobile devices and smaller screens. However, **CSS hamburger menus** ...

 **codepen.io**
<https://codepen.io/erikterwan/pen/EVzeRP>
Pure CSS Hamburger fold-out menu - CodePen
 I came up with this idea to use the :checked selector to activate a **hamburger menu**. This is it, no js to toggle a class....

 **w3schools.com**
https://www.w3schools.com/howto_js_mobile_navbar
How To Create a Mobile Navigation Menu - W3Schools
 Click on the **hamburger menu** (three bars) in the top right corner, to toggle the menu. Note that this example should'nt be used if you have a lot of links, as ...

10+ Hamburger Menu Examples [CSS Only]

by Luke Embrey
 Dec 14, 2021

On today's menu are CSS hamburgers. A responsive way to display an off-canvas menu, using only HTML and CSS.

Every website needs to be responsive if it wants to be successful. Having a mobile-supported menu is vital to appeal to all audiences and devices. This is something which we will learn about in this article with how **CSS responsive hamburger menus** can help.

What Is A Hamburger Menu?

A **Hamburger Menu** is a way to display navigation links on a website, usually for mobile devices and smaller screens. However, **CSS hamburger menus** can be used for desktop websites as well. Once you click the "hamburger" icon, a sliding menu will appear, displaying on top of the main content.

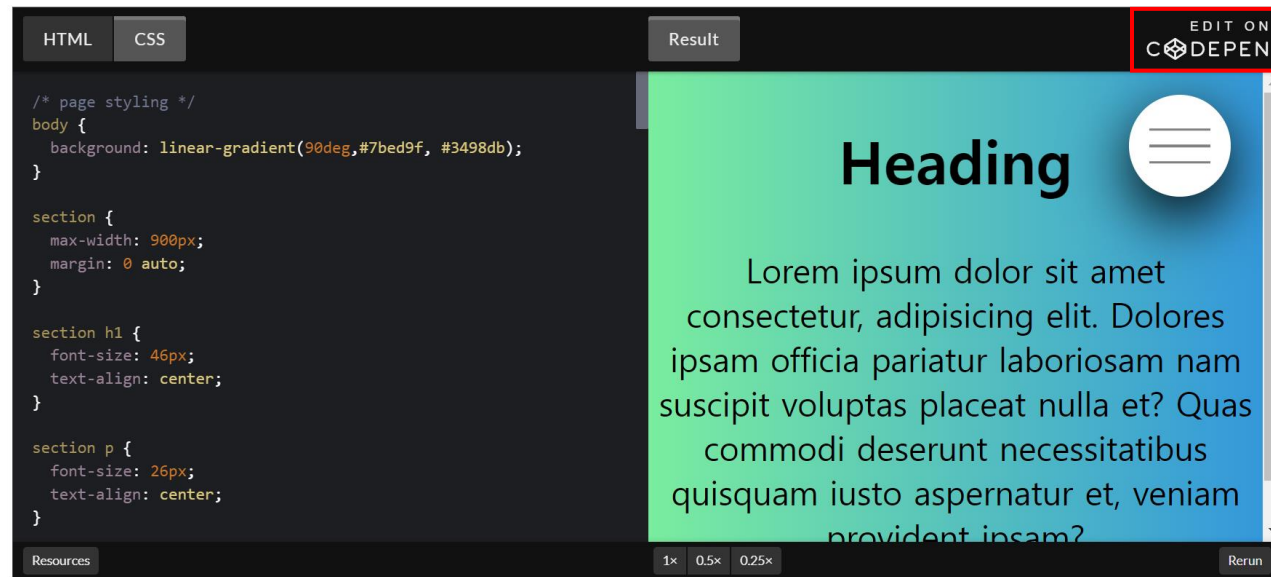
Nav

Nav 적용

Lottie

Lottie 적용

9. Animated Full Screen Hamburger Menu_



Nav

Nav 적용

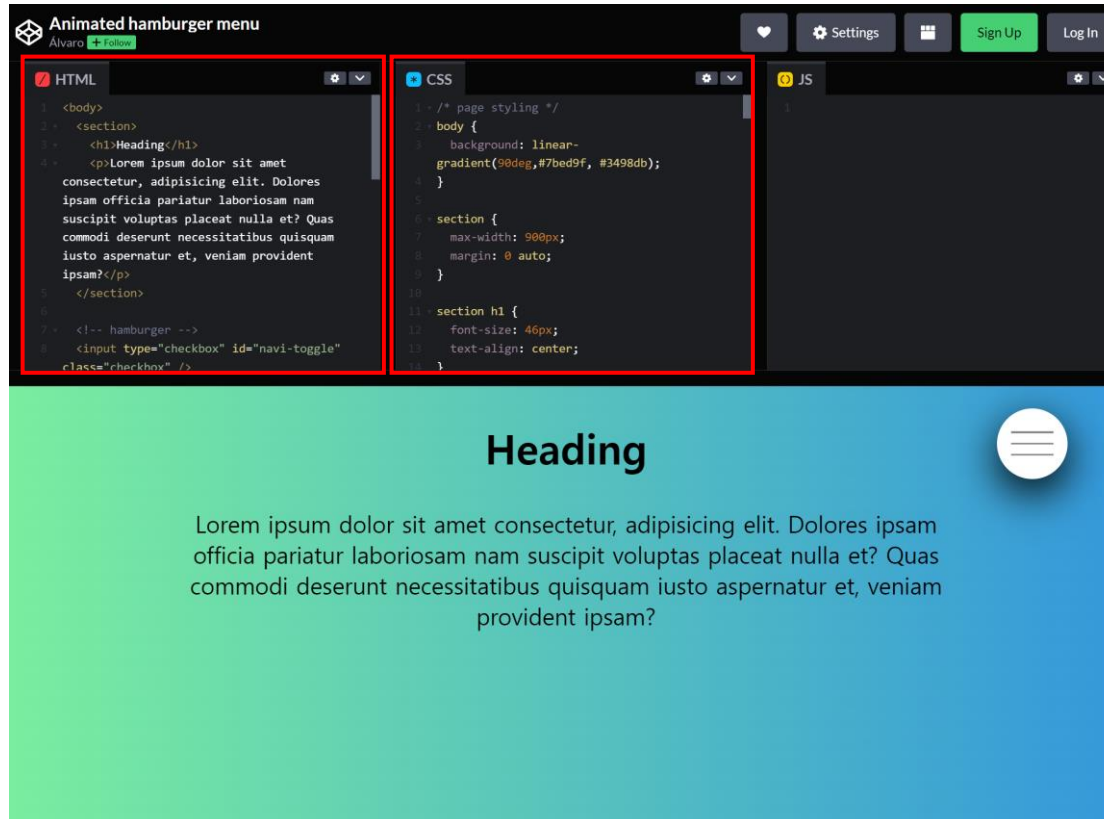
Lottie

Lottie 적용



LIKELION SKU

GROWL TO GROWTH
LIKELION SUNGKYUL UNIV.



코드를 무작정 복사하는 것은 **X**
코드를 먼저 분석하고 사용하자!

Nav

Nav 적용

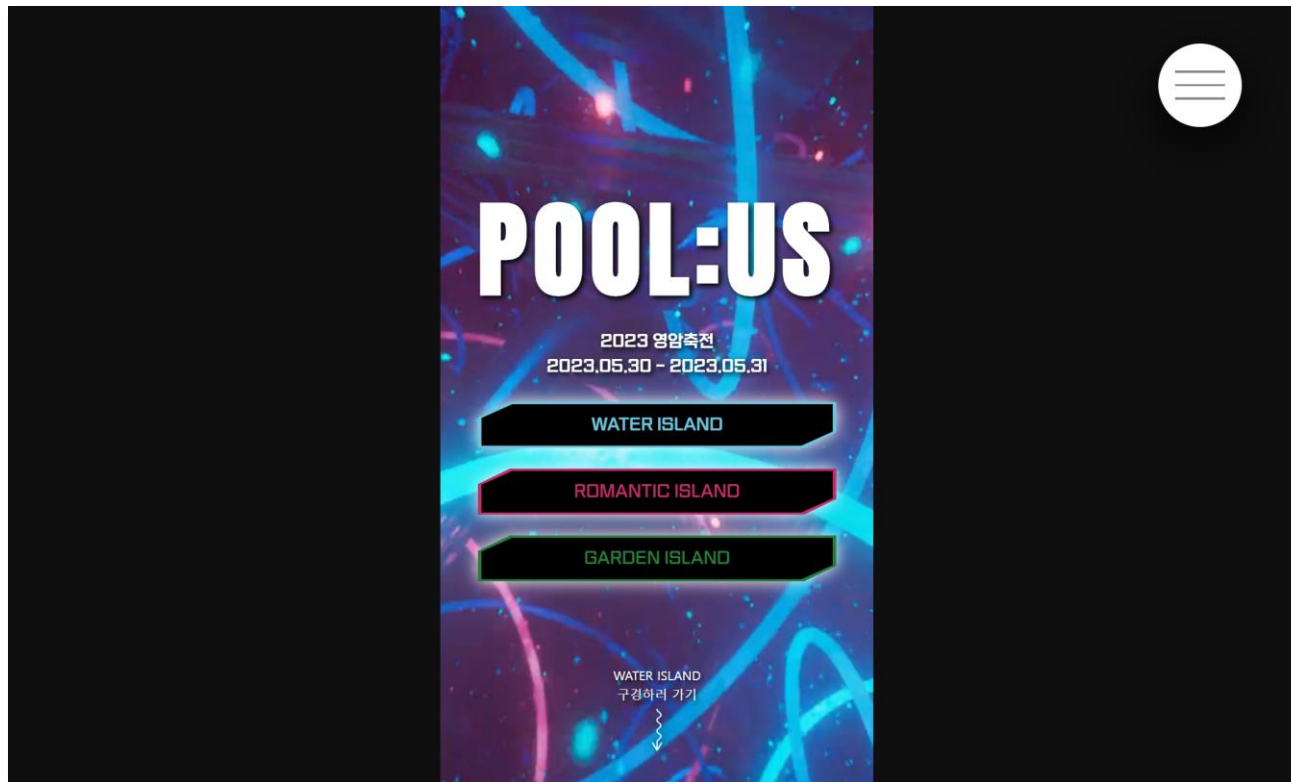
Lottie

Lottie 적용



LIKELION SKU

GROWL TO GROWTH LIKELION SUNGKYUL UNIV.



Nav

Nav 적용



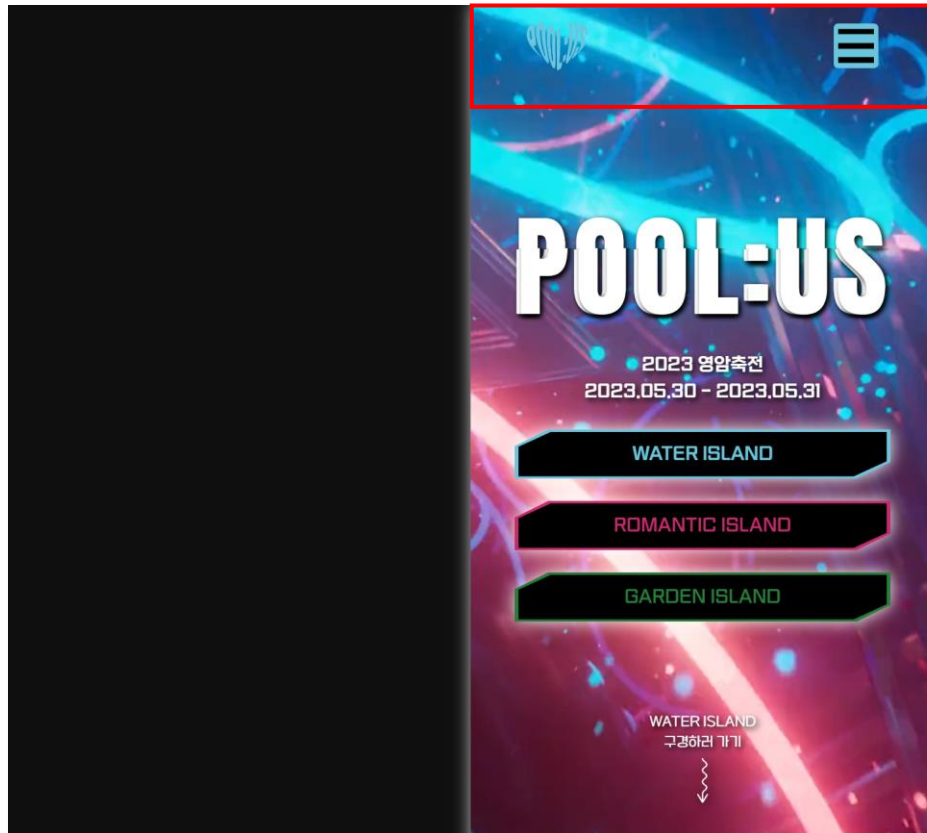
Lottie

Lottie 적용



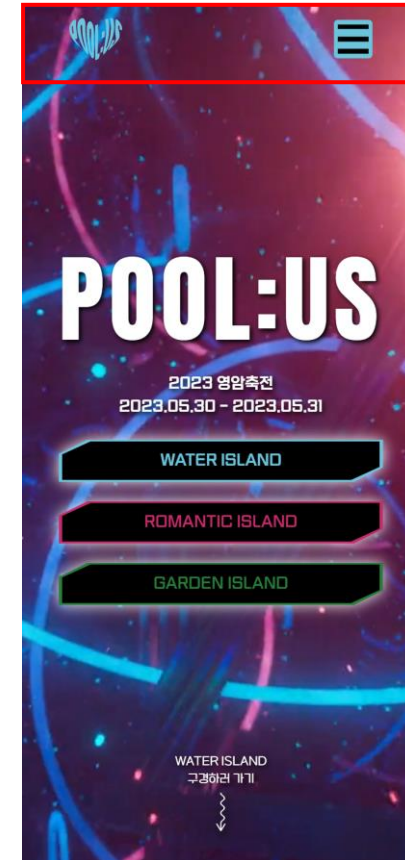
LIKELION SKU

GROWL TO GROWTH LIKELION SUNGKYUL UNIV.



Nav

Nav 적용



Lottie

Lottie 적용



LIKELION SKU

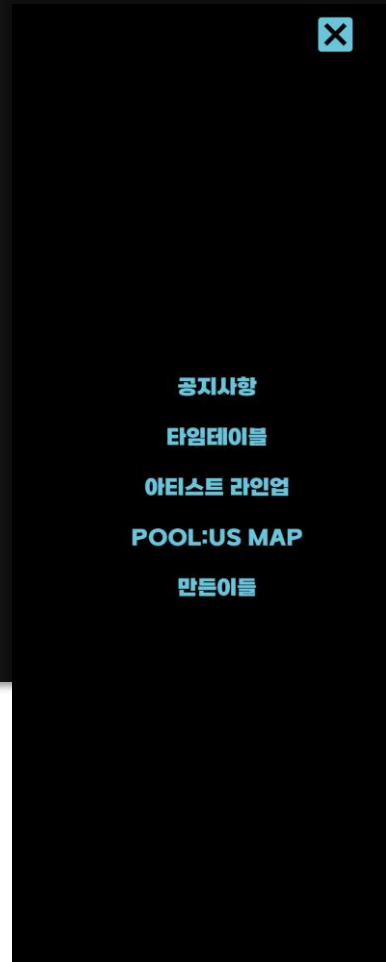
GROWL TO GROWTH
LIKELION SUNGKYUL UNIV.



미션! 햄버거 메뉴 수정해서 적용하기

조건

1. 네브바를 만들고 왼쪽에는 로고
오른쪽에는 햄버거 메뉴 넣기
2. 메뉴 화면과 같이 내용 넣고, 폰트
및 색 수정하기



Nav

Nav 적용

Lottie

Lottie 적용

Lottie

Nav


Nav 적용

Lottie

Lottie 적용

웹을 있어 보이게 만들기 위해서는 어떤 방법이 있을까?

폰트 이미지 동영상 애니메이션

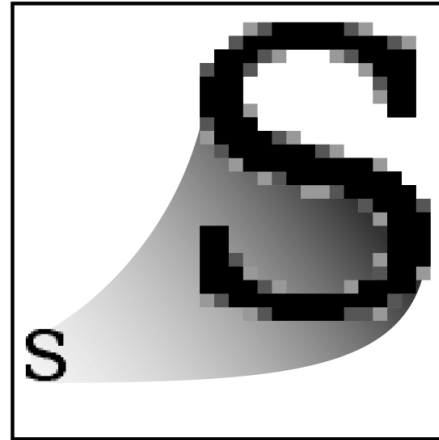






LIKELION SKU

GROWL TO GROWTH
LIKELION SUNGKYUL UNIV.



Raster
GIF, JPEG, PNG



Vector
SVG

높은 퀄리티(해상도 저하 X) 용량이 작다

Nav

Nav 적용

Lottie

Lottie 적용



LIKELION SKU

GROWL TO GROWTH
LIKELION SUNGKYUL UNIV.



LottieFiles

<https://lottiefiles.com/kr/what-is-lottie>

Nav

Nav 적용

Lottie

Lottie 적용

Lottie를 직접 사용해 보자

Nav

Nav 적용

Lottie

Lottie 적용



Lightweight, scalable animations for your **ads** and **social media**

LottieFiles takes away the complexity from motion design. It lets you create, edit, test, collaborate and ship a Lottie in the easiest way possible.

[Go to My Dashboard](#)



dotLottie 5.1 KB

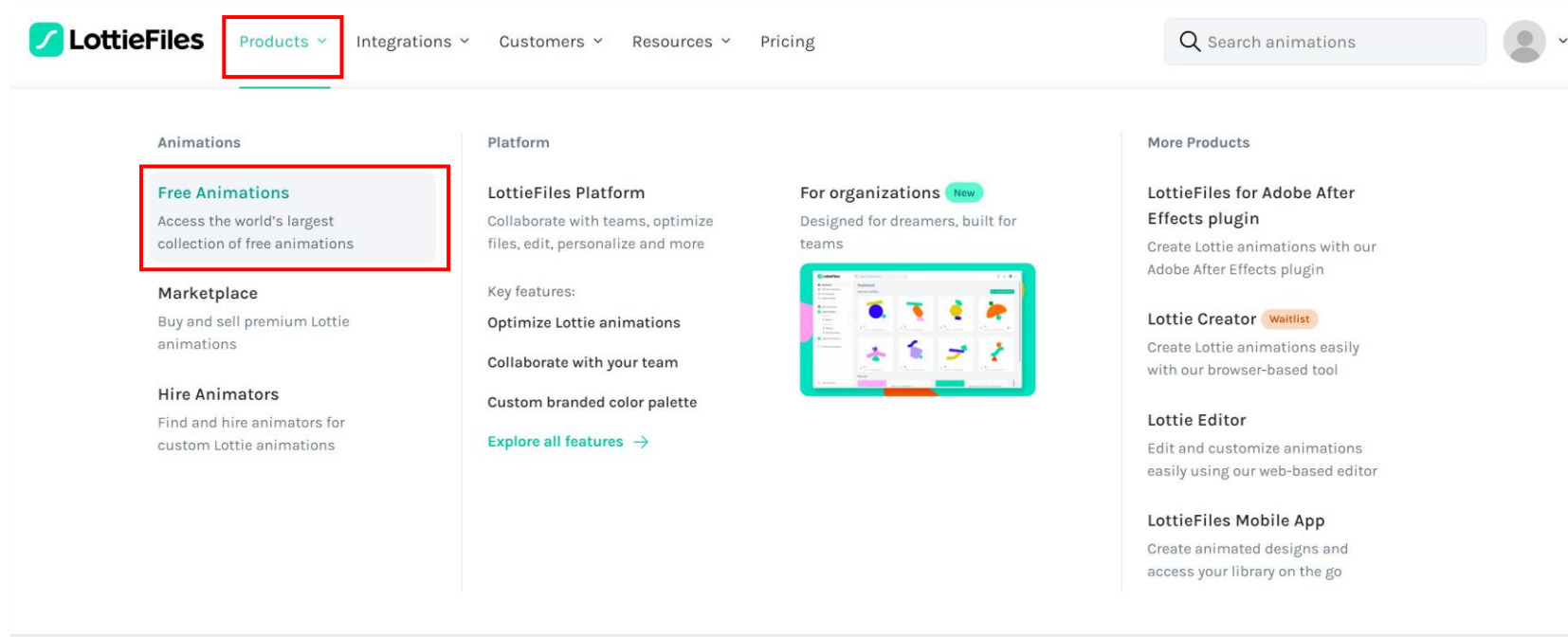
Lottiefiles 접속 후 회원가입

Nav

Nav 적용

Lottie

Lottie 적용



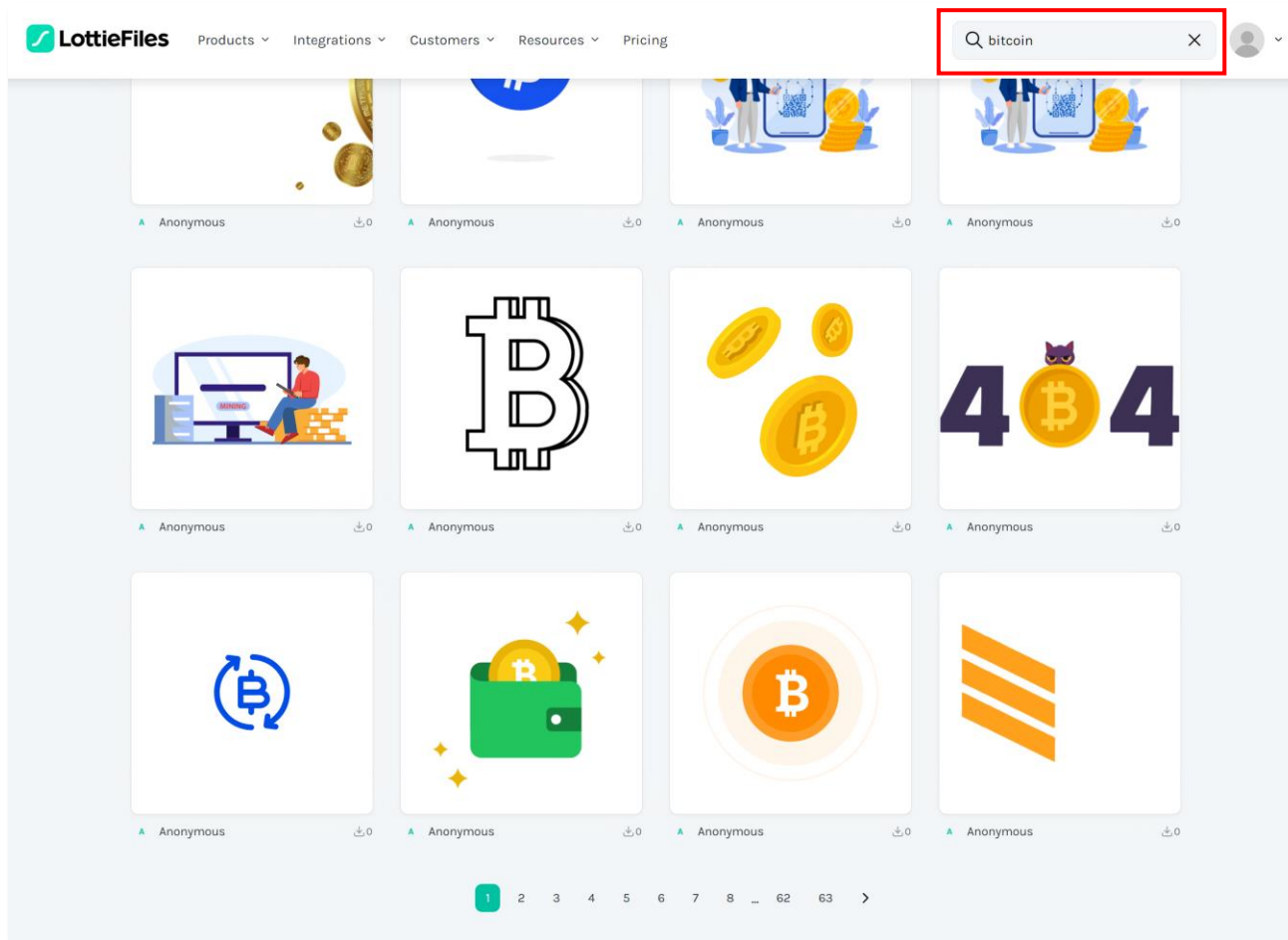
무료 애니메이션 목록을 볼 수 있다.

Nav

Nav 적용

Lottie

Lottie 적용



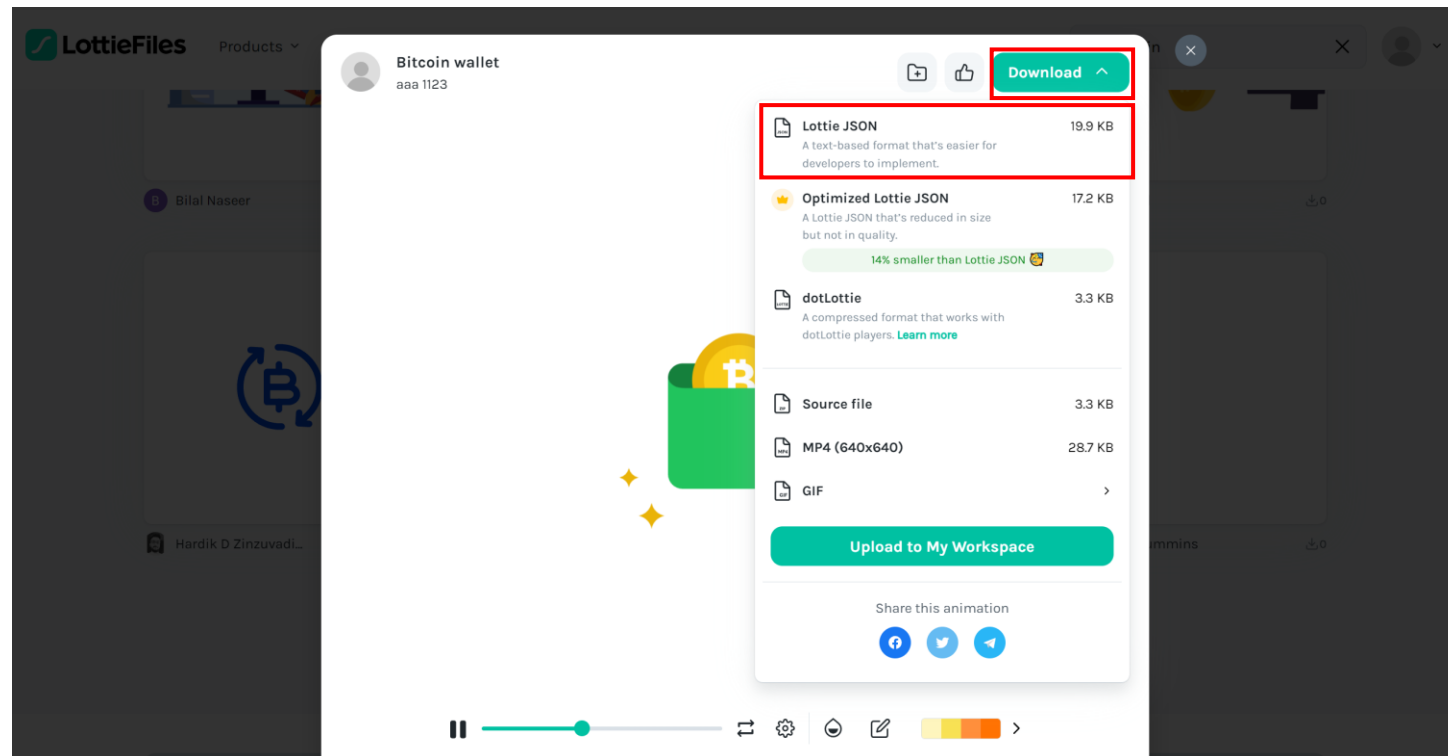
검색을 해서 원하는 애니메이션을 찾아보자

Nav

Nav 적용

Lottie

Lottie 적용



Lottie Json 파일을 받기

Nav

Nav 적용

Lottie

Lottie 적용



Web에서 Lottie 사용하기

<https://lottiefiles.com/kr/blog/about-lottie/kr-how-to-add-lottie-animation-in-web-page-html>

1. LottieFiles 웹 플레이어 구성요소의 스크립트 태그 추가하기

LottieFiles는 웹페이지 어디에나 Lottie 플레이어를 쉽게 추가할 수 있게 해주는 <lottie-player> 웹 구성요소를 지원합니다. 이 웹 구성요소를 추가하려면 플레이어의 스크립트 URL을 페이지 HTML의 <head> 섹션(또는 페이지의 아무 곳이나)에 추가하면 됩니다.

```
<script src="https://unpkg.com/@lottiefiles/lottie-player@latest/dist/lottie-player.js"></script>
```

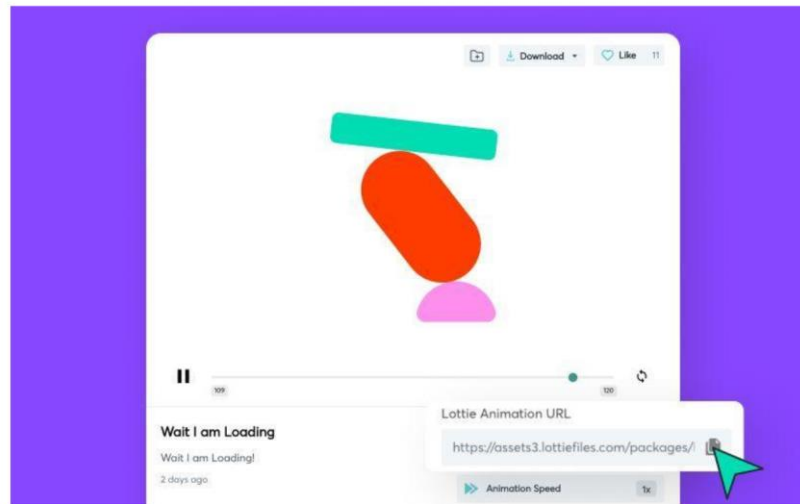


2. 애니메이션의 URL 확인하기

애니메이션의 URL을 확인하는 방법은 두 가지예요.

- 직접 호스팅하기 - Lottie 애니메이션을 생성했거나 다운로드한 후 직접 호스팅하고 싶다면, 웹사이트에 Lottie JSON 파일을 업로드해 해당 파일에 연결되는 URL을 확인할 수 있어요.
- LottieFiles에서 확인하기 - LottieFiles에서 모든 Lottie 애니메이션의 공개 URL을 확인할 수 있어요.

우리는 lottie json 파일을 직접 다운로드 함



Nav

Nav 적용

Lottie

Lottie 적용





3. 애니메이션 URL에 연결되는 <lottie-player> 요소 추가하기

URL을 확인했다면 코드를 복사해 웹페이지의 HTML에 붙여 넣습니다.

<URL HERE>를 Lottie 파일의 URL로 바꾸세요. Lottie URL은 아래와 같이 큰따옴표 안에 있어야 합니다.

```
<lottie-player src="<URL HERE>" background="transparent" speed="1" style="width: 300px;
```





Nav

Nav 적용

Lottie

Lottie 적용

Buy Bitcoin!



미션! 로티를 활용해 간단한 페이지 만들기

조건

1. 로티를 사용해 애니메이션을 넣는다
2. 텍스트나 다른 이미지 등을 추가한다
3. 모바일 반응형으로 만든다

Nav

Nav 적용

Lottie

Lottie 적용



LIKELION SKU

GROWL TO GROWTH
LIKELION SUNGKYUL UNIV.

Frontend

Next Level

The End

Nav

Nav 적용

Lottie

Lottie 적용