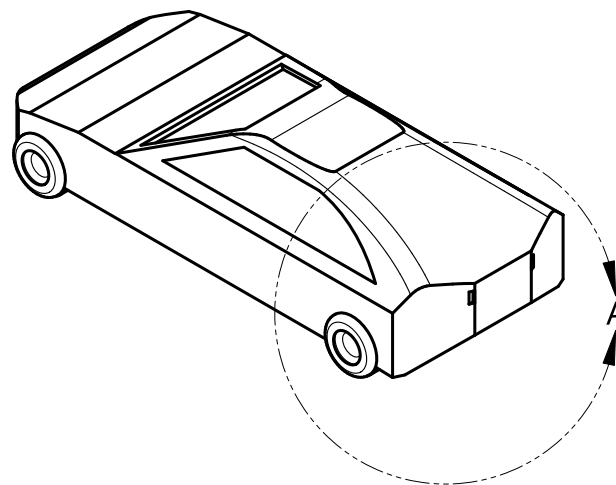
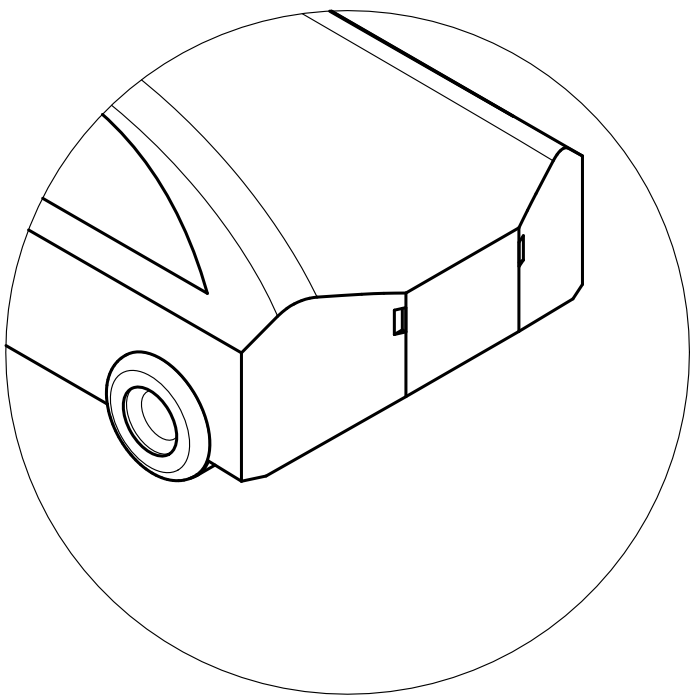
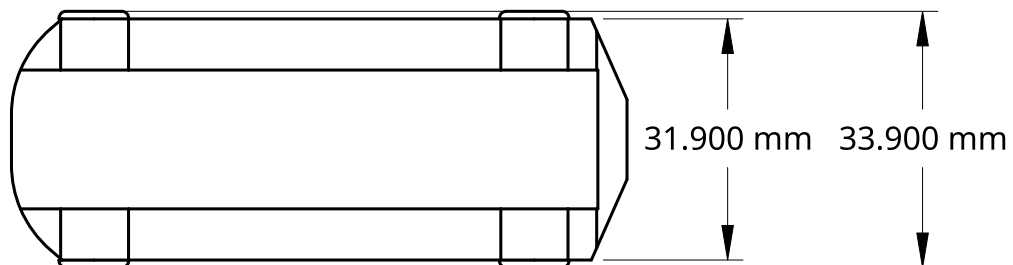
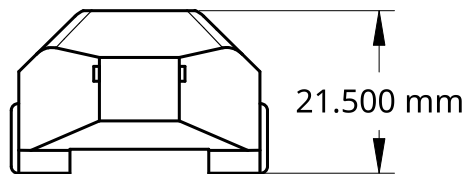
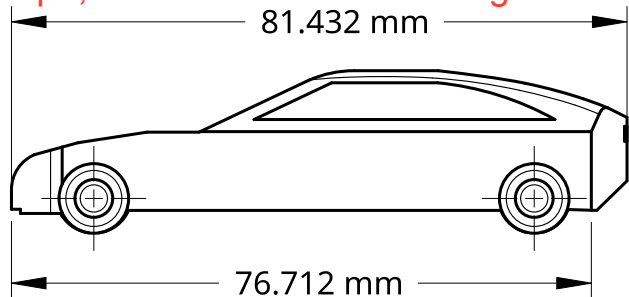


2

1

Scale 1.07:1

Explanation: when it got imported into on shape, an extra 5.5 millimeters got added on.

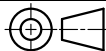


UNLESS OTHERWISE SPECIFIED,
DIMENSIONS ARE IN INCHES
.XX = ±.0-
.XXX = ±.00-
.XXXX = ±.000-
ANGULAR = ± °
FRACTIONAL = ±
SURFACE FINISH ✓

DO NOT SCALE DRAWING

BREAK ALL SHARP EDGES AND
REMOVE BURRS

THIRD ANGLE PROJECTION



NAME DATE

DRAWN CLAIRE FUGELSANG 02/19/2025

CHECKED

APPROVED

TITLE

Blue Racer

SIZE

A

DWG NO.

REV.

SCALE 1:1

WEIGHT

SHEET

1 of 1

DETAIL A
SCALE 2:1

1