

YTD Sales Dashboard

\$9.4M

Total Sales

\$4.3M

Total Cost

\$5.1M

Total Profit

54.2%

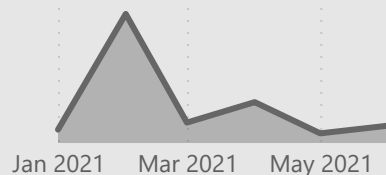
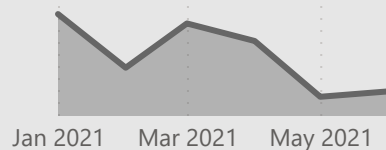
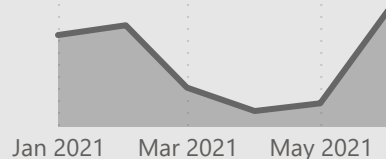
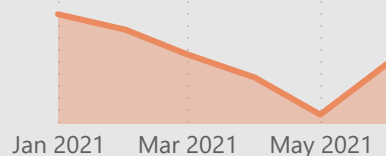
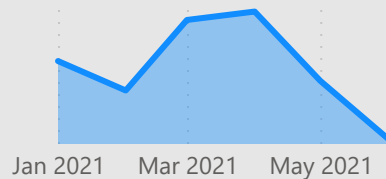
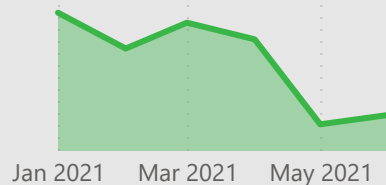
Profit %

378K

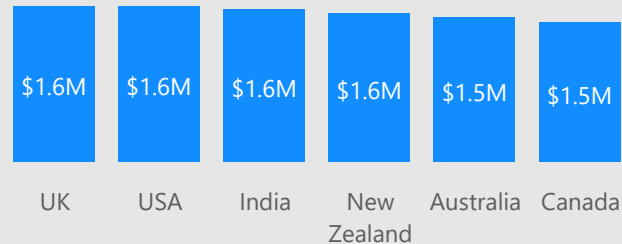
Total Customers

\$24.7










Sales per Customer



Sales by Country



Our People

Picture	Sales person	Total Profit	Profit %	Performance
	Husein Augar	\$297,919	55.30%	👍
	Kaine Padly	\$294,063	60.78%	👍
	Rafaelita Blaksland	\$277,668	57.49%	👍
	Jan Morforth	\$275,605	57.02%	👍
	Beverie Moffet	\$274,411	54.22%	👍
	Andria Kimpton	\$273,213	54.62%	👍
	Gigi Bohling	\$269,699	57.27%	👍
	Ches Bonnell	\$267,442	53.44%	👍
	Brien Boise	\$265,030	57.84%	👍

Team

- ☐ Delish
- ☐ Jucies
- ☐ Yummies

Our Products

Product	Total Profit	Profit %
Smooth Sliky Salty	\$417,826	87.07%
Peanut Butter Cubes	\$366,241	87.67%
Choco Coated Almonds	\$362,928	84.09%
Orange Choco	\$344,734	75.06%
Fruit & Nut Bars	\$332,561	76.68%
Mint Chip Choco	\$301,536	69.81%
Raspberry Choco	\$284,808	74.92%
99% Dark & Pure	\$275,984	62.78%
70% Dark Bites	\$262,586	62.35%
Milk Bars	\$262,368	63.57%
Caramel Stuffed Bars	\$255,048	59.57%
White Choc	\$246,455	57.80%
Almond Choco	\$246,173	63.34%
Manuka Honey Choco	\$227,118	52.62%
Drinking Coco	\$195,967	43.21%
50% Dark Bites	\$192,970	51.43%
Eclairs	\$158,341	40.62%
85% Dark Bars	\$138,926	31.87%
Organic Choco Syrup	\$130,400	28.54%
Spicy Special Slims	\$65,730	15.31%
Baker's Choco Chips	\$28,686	7.25%
After Nines	(\$27,148)	-6.24%