

Credit Card Transaction Report

Average of Client_Num by Income



Revenue

55.3M

Total Interest

7.8M

Transaction Amount

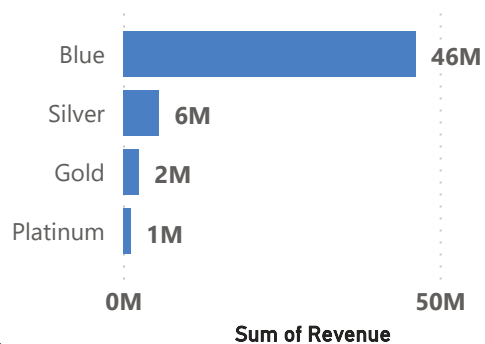
44.5M

Transaction Count

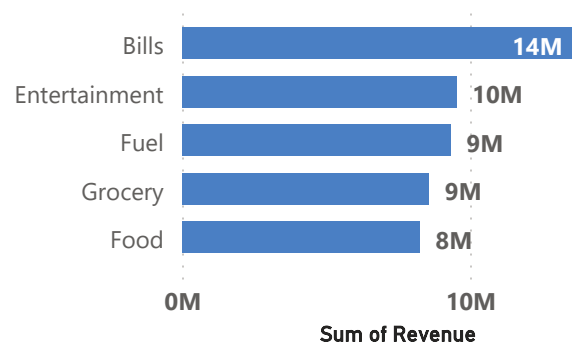
655.7K

Card_Category	Sum of Revenue	Sum of Total_Trans_Amt	Sum of Interest_Earned
Blue	46139398	36957875	64,95,887.74
Gold	2454072	2024078	3,73,784.16
Platinum	1135608	953314	1,61,629.05
Silver	5586332	4586746	8,12,081.28
Total	55315410	44522013	78,43,382.23

Revenue by Card_Category



Revenue by Expenditure_Type



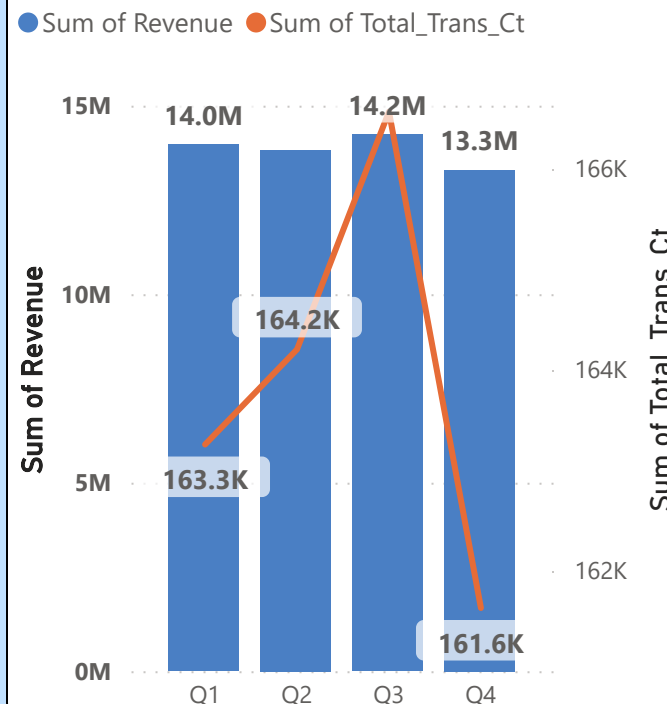
Average of Client_Num by Qtr



Week_Start_Date

All

QTR Revenue and total trans count



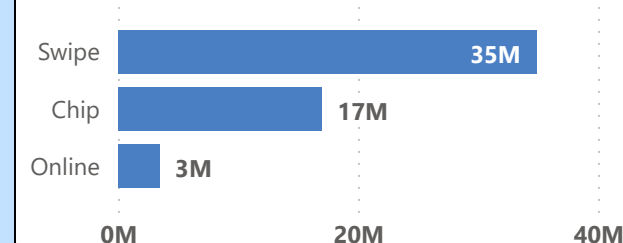
Client_Num by Gender



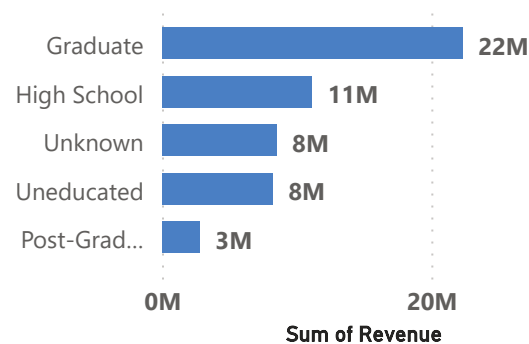
Average of Client_Num by Card



Revenue by Use_Chip



Revenue by Education_Level



Revenue by Customer_Job

