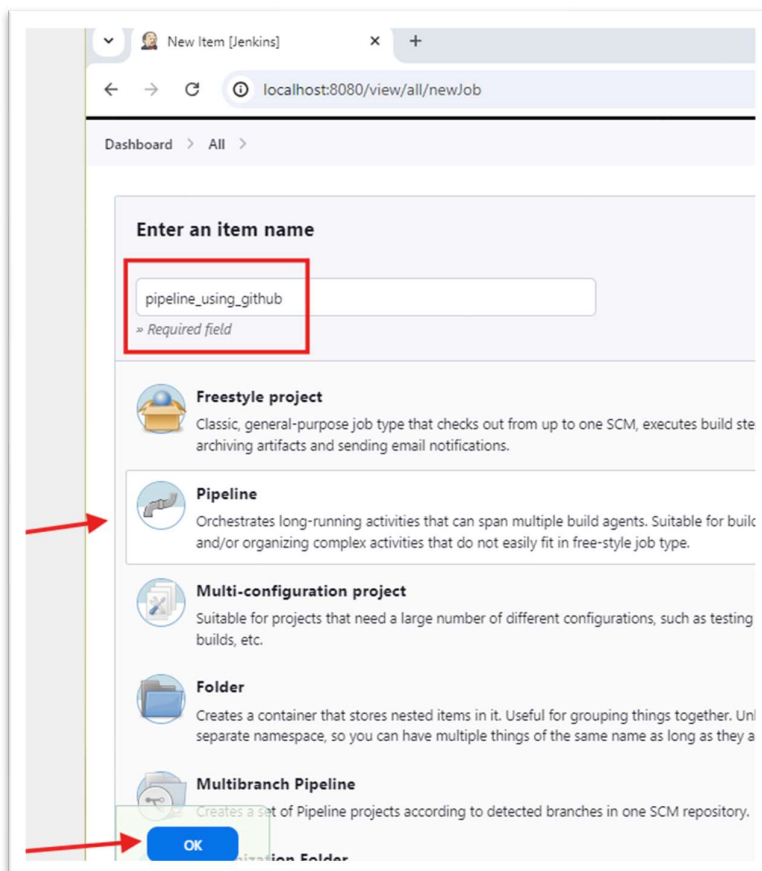
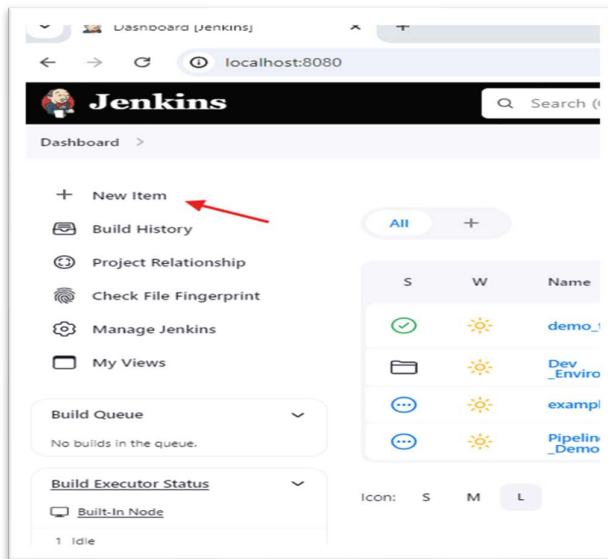
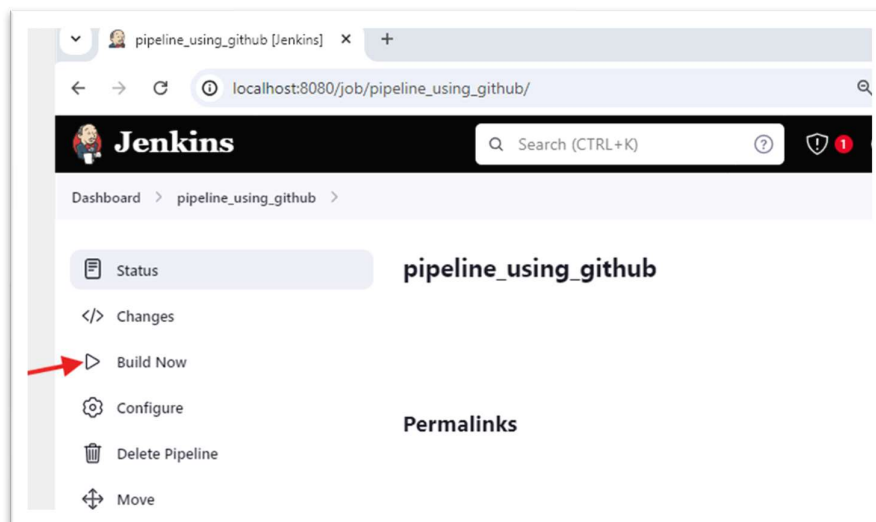
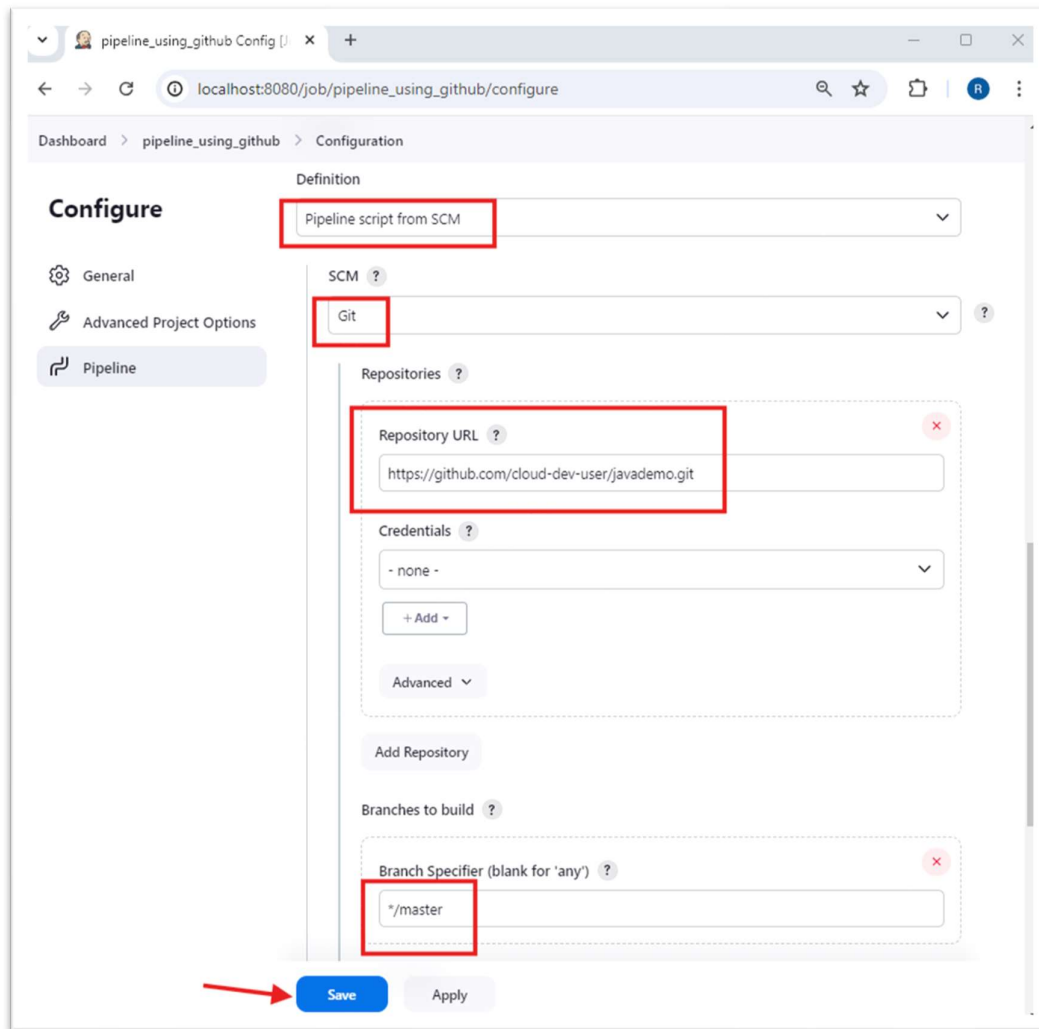


Pipeline job creation from GITHUB

Pre-requisite:

1. Github repository with Jenkinsfile.
2. Fork this sample repository (<https://github.com/cloud-dev-user/javademo.git>)






pipeline_using_github [Jenkins] x +

localhost:8080/job/pipeline_using_github/

Jenkins

Dashboard > pipeline_using_github >

 Status


</> Changes

▶ Build Now

⚙️ Configure

🗑️ Delete Pipeline

↔️ Move

 Stages

✎️ Rename

❓ Pipeline Syntax

🟢 pipeline_using_github

Permalinks

- [Last build \(#1\), 22 sec ago](#)
- [Last stable build \(#1\), 22 sec ago](#)
- [Last successful build \(#1\), 22 sec ago](#)
- [Last completed build \(#1\), 22 sec ago](#)

☀️ Build History trend ▾

🔍 Filter... /

🟢 #1

Jul 29, 2024, 4:24 PM

📡 Atom feed for all 📡 Atom feed for failures

Stages [pipeline_using_github] x +

localhost:8080/job/pipeline_using_github/multi-pipeline-graph/

Jenkins

Dashboard > pipeline_using_github > Stages

Build pipeline_using_github

id	pipeline
#1	<div><div>Start</div><div>Checkout SCM</div><div>Build package</div><div>build notification</div><div>Post Actions</div><div>End</div></div>