

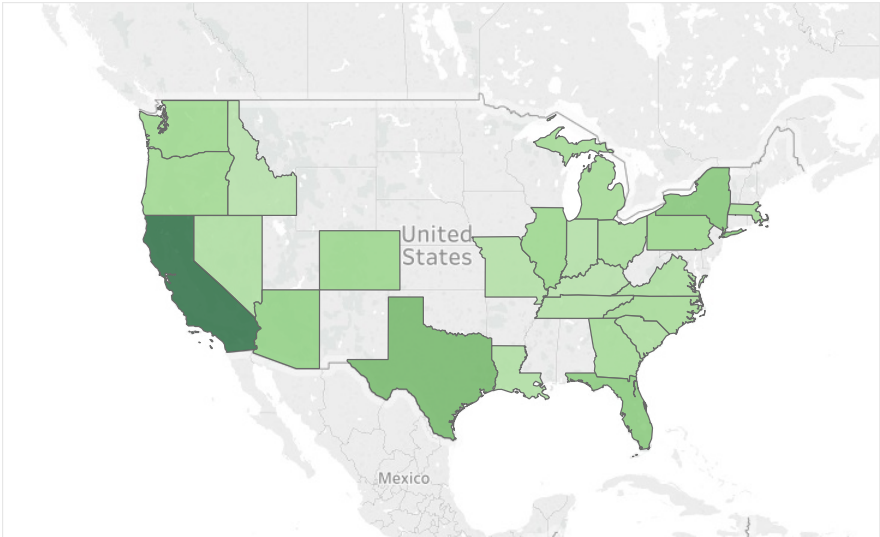
Hass Avocados (2015)

Total number sold	Average price by state	Cost of 1 avocado (state by month)	Type of avocado sold	Bag size by state
-------------------	------------------------	------------------------------------	----------------------	-------------------

Total number sold  
by state (Table)

States	
California	1,028,981,653
Texas	411,587,154
New York	290,707,066
Florida	251,128,472
Arizona	195,643,312
Colorado	138,902,536
Illinois	133,702,339
Pennsylvania	132,454,003
Washington	124,779,453
Oregon	110,552,212
Massachusetts	97,273,985
Michigan	93,634,155
Georgia	88,605,119
North Carolina	83,758,276
Ohio	74,515,369
Virginia	67,272,862
South Carolina	60,753,773
Nevada	54,376,906
Louisiana	45,695,137
Tennessee	35,612,089
Missouri	32,072,833
Indiana	30,263,391
Kentucky	16,097,002
Idaho	14,413,188
Grand Total	3,612,782,286

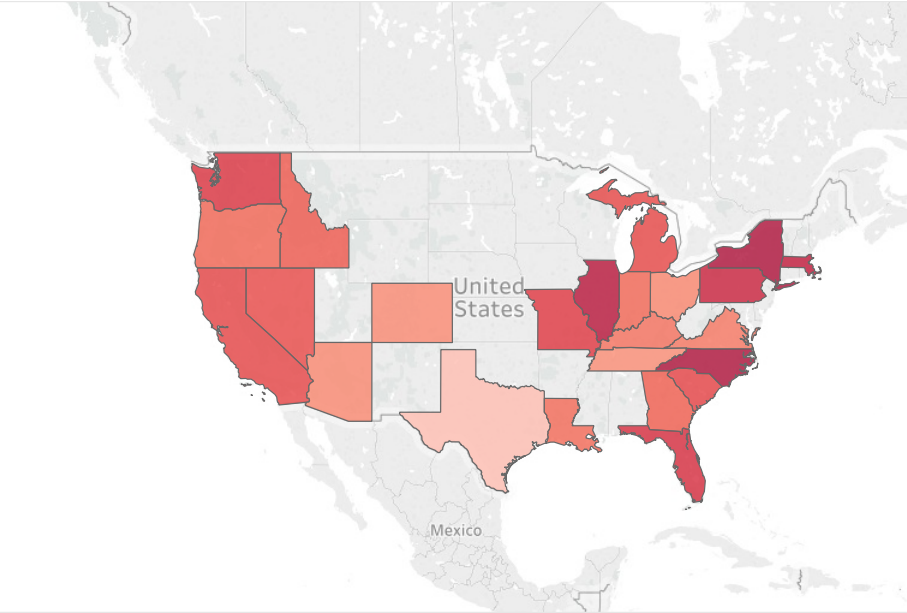
Total number sold by state



Hass Avocados (2015)

Total number sold	Average price by state	Cost of 1 avocado (state by month)	Type of avocado sold	Bag size by state
-------------------	------------------------	------------------------------------	----------------------	-------------------

Average price by state



Average price by state (Table)

States	
New York	1.58
North Carolina	1.58
Illinois	1.56
Massachusetts	1.53
Pennsylvania	1.50
Florida	1.46
Washington	1.44
Missouri	1.43
South Carolina	1.40
California	1.40
Michigan	1.39
Nevada	1.38
Idaho	1.35
Georgia	1.34
Oregon	1.32
Indiana	1.31
Louisiana	1.30
Kentucky	1.29
Virginia	1.27
Ohio	1.23
Arizona	1.22
Colorado	1.22
Tennessee	1.21
Texas	1.07
Grand Total	1.39

Hass Avocados (2015)

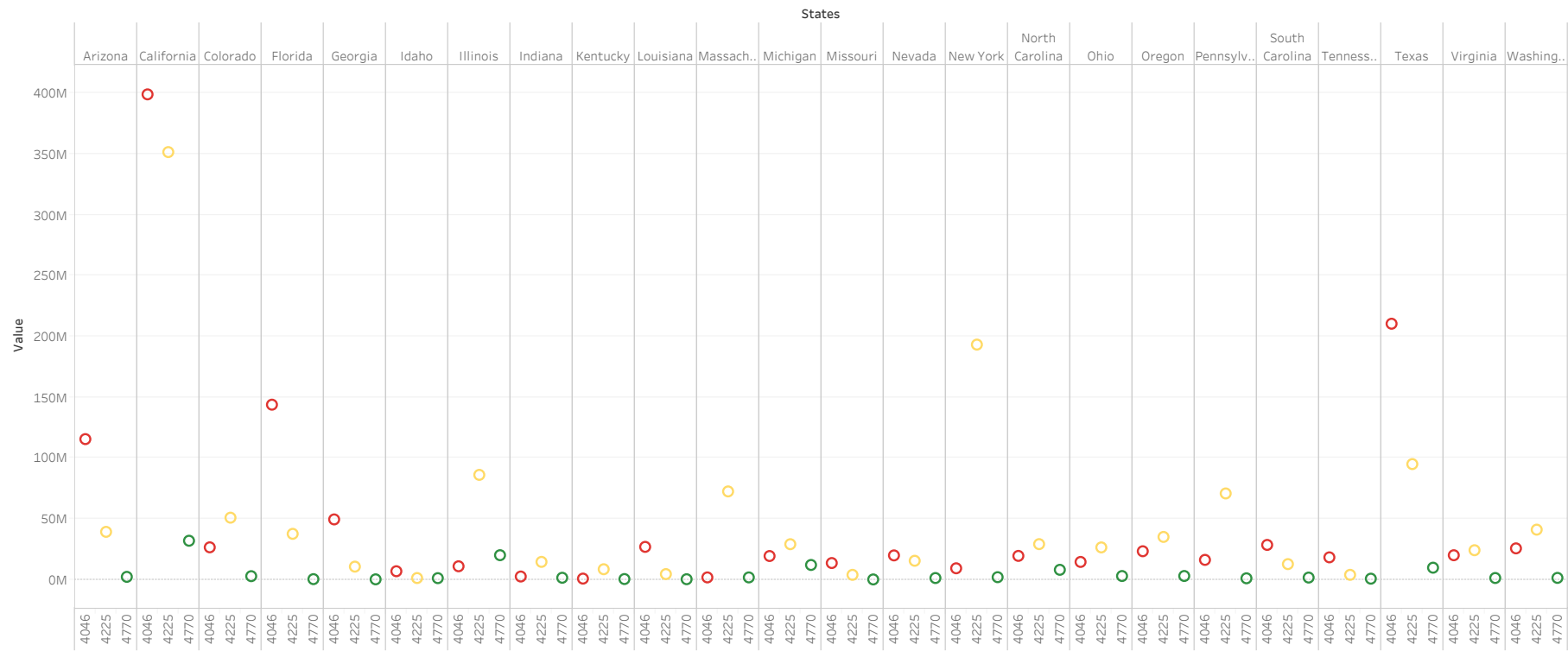
Total number sold	Average price by state	Cost of 1 avocado (state by month)	Type of avocado sold	Bag size by state
-------------------	------------------------	---------------------------------------	----------------------	-------------------

States	Date												Grand To..
	January	February	March	April	May	June	July	August	Septemb..	October	November	December	
Arizona	1.1039	1.0347	1.0541	1.0635	1.1218	1.1746	1.3646	1.3992	1.4625	1.5125	1.3312	1.2027	1.2244
California	1.2183	1.1919	1.2818	1.3069	1.2639	1.3600	1.5029	1.5835	1.6263	1.7239	1.5273	1.2988	1.3953
Colorado	1.0422	1.0988	1.1303	1.0823	1.0821	1.2917	1.3529	1.4146	1.3821	1.3914	1.3212	1.1612	1.2186
Florida	1.3433	1.3566	1.4744	1.5227	1.4113	1.4973	1.4580	1.5128	1.5809	1.6616	1.4826	1.3305	1.4636
Georgia	1.3511	1.1784	1.2200	1.2850	1.2643	1.1563	1.2979	1.4592	1.6379	1.5993	1.3992	1.2727	1.3380
Idaho	1.2206	1.2413	1.2159	1.1535	1.1757	1.2888	1.4346	1.5865	1.6713	1.6700	1.4408	1.1954	1.3481
Illinois	1.4369	1.3931	1.4791	1.5158	1.4607	1.5488	1.6368	1.6800	1.7692	1.8414	1.6485	1.3738	1.5568
Indiana	1.2372	1.1966	1.2750	1.2988	1.2136	1.2263	1.2682	1.4431	1.5392	1.4907	1.3712	1.2850	1.3140
Kentucky	1.2792	1.1853	1.1762	1.2692	1.1936	1.1779	1.2682	1.3885	1.5038	1.5186	1.3173	1.2219	1.2867
Louisiana	1.1786	1.1481	1.2524	1.3158	1.3246	1.4183	1.2989	1.3185	1.4296	1.4564	1.3785	1.2442	1.3048
Massachusetts	1.4589	1.5022	1.5529	1.5904	1.5450	1.6367	1.6118	1.5369	1.6004	1.4493	1.4465	1.4796	1.5309
Michigan	1.3097	1.2400	1.3290	1.4365	1.4139	1.3988	1.4264	1.4110	1.5135	1.5523	1.4269	1.3063	1.3905
Missouri	1.3136	1.2941	1.3509	1.3919	1.4643	1.4963	1.4982	1.6277	1.6650	1.4729	1.3550	1.3508	1.4306
Nevada	1.2447	1.1941	1.2188	1.1696	1.2279	1.2621	1.5079	1.5469	1.7525	1.7529	1.4681	1.3638	1.3809
New York	1.5188	1.5054	1.5425	1.6324	1.6323	1.7032	1.6433	1.5922	1.6018	1.5921	1.5827	1.4858	1.5814
North Carolina	1.4435	1.4528	1.5176	1.6187	1.5413	1.5713	1.5886	1.7046	1.7677	1.7316	1.6435	1.4919	1.5806
Ohio	1.1656	1.0691	1.1528	1.1923	1.1639	1.1273	1.2659	1.3867	1.4819	1.4229	1.2198	1.2094	1.2310
Oregon	1.1456	1.1638	1.1647	1.1154	1.1425	1.3113	1.4782	1.6050	1.6475	1.6400	1.3962	1.1527	1.3177
Pennsylvania	1.4519	1.4159	1.4448	1.5495	1.5245	1.6035	1.5863	1.5179	1.5201	1.5350	1.5101	1.4358	1.5032
South Carolina	1.3369	1.2581	1.3121	1.4235	1.4029	1.3863	1.4086	1.4950	1.5696	1.5607	1.4569	1.3150	1.4033
Tennessee	1.2481	1.0853	1.1359	1.1565	1.1007	1.1358	1.1811	1.2835	1.3975	1.4146	1.2635	1.1854	1.2121
Texas	1.0231	0.9733	1.0010	0.9721	0.9938	1.0029	1.0705	1.1248	1.1998	1.2600	1.1704	1.0638	1.0668
Virginia	1.2636	1.1791	1.2212	1.1931	1.1311	1.2023	1.2829	1.4035	1.4504	1.3880	1.2900	1.2779	1.2696
Washington	1.2408	1.2405	1.2587	1.2513	1.2905	1.4633	1.6591	1.7388	1.7710	1.7493	1.5346	1.3115	1.4441
Grand Total	1.3029	1.2676	1.3206	1.3614	1.3369	1.3951	1.4437	1.4969	1.5609	1.5611	1.4338	1.3157	1.3926



Hass Avocados (2015)

Total number sold	Average price by state	Cost of 1 avocado (state by month)	Type of avocado sold	Bag size by state
-------------------	------------------------	------------------------------------	----------------------	-------------------



Hass Avocados (2015)

Total number sold	Average price by state	Cost of 1 avocado (state by month)	Type of avocado sold	Bag size by state
-------------------	------------------------	------------------------------------	----------------------	-------------------

