

Headers

Header

header

header

header

header

header

Unordered list

- unordered lists
- unordered lists
 - subset unordered list

Manual line break

^that was a manual line break

Links

<https://lvash.github.io/Bio381/>

[a very useful website][<https://lvash.github.io/Bio381/>]

Images



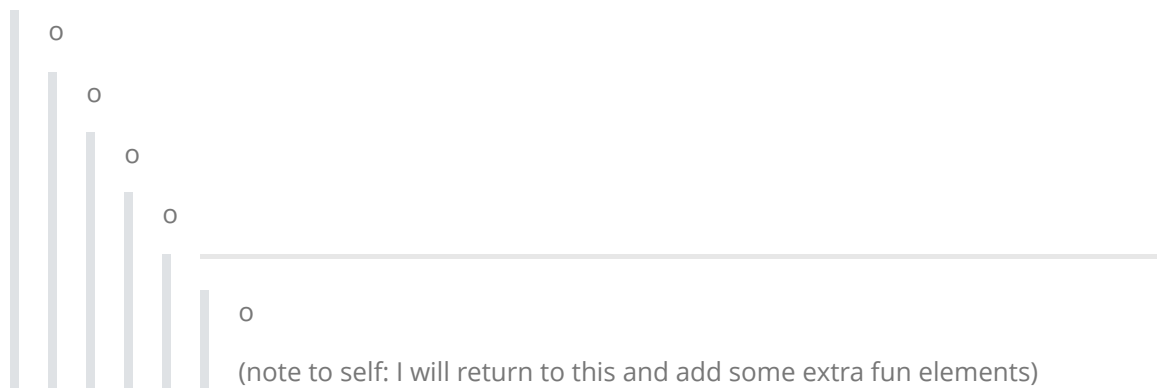
Block quotes

In this first paragraph, it should be noted that Blockquote is a 10 letter word.

I did another sideways carat for fun. I wonder if you can make a rainbow?

This is another, second paragraph just for the heck of it.

I separated out the blockquote just now, using the enter button multiple times to exit from each block quote.



Code blocks...

(Fenced) Code Blocks == Plain code blocks

I just made a blank box (similar to a text box)--need 6 back ticks ` or you can use tildas ~

Code span // non "pre-formatted code block"? == In line blocks

```
printf()
```

```
maybe?
```

```
insert text between backtick quotes
```

```
function test() {console.log("notice the blank line before this function?");}
```

R code block

** this is coded for R language specific*

LaTeX equation fun

In line LaTeX equation

$$z_{n+1} = z * n^2 + c$$

Centered LaTeX equation

$$z_{n+1} = z * n^2 + c$$

Horizontal rule

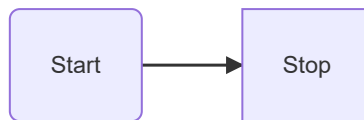
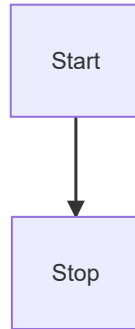
Simple table

First header	Second Header
this is one sleek looking table :)	

Diagrams!

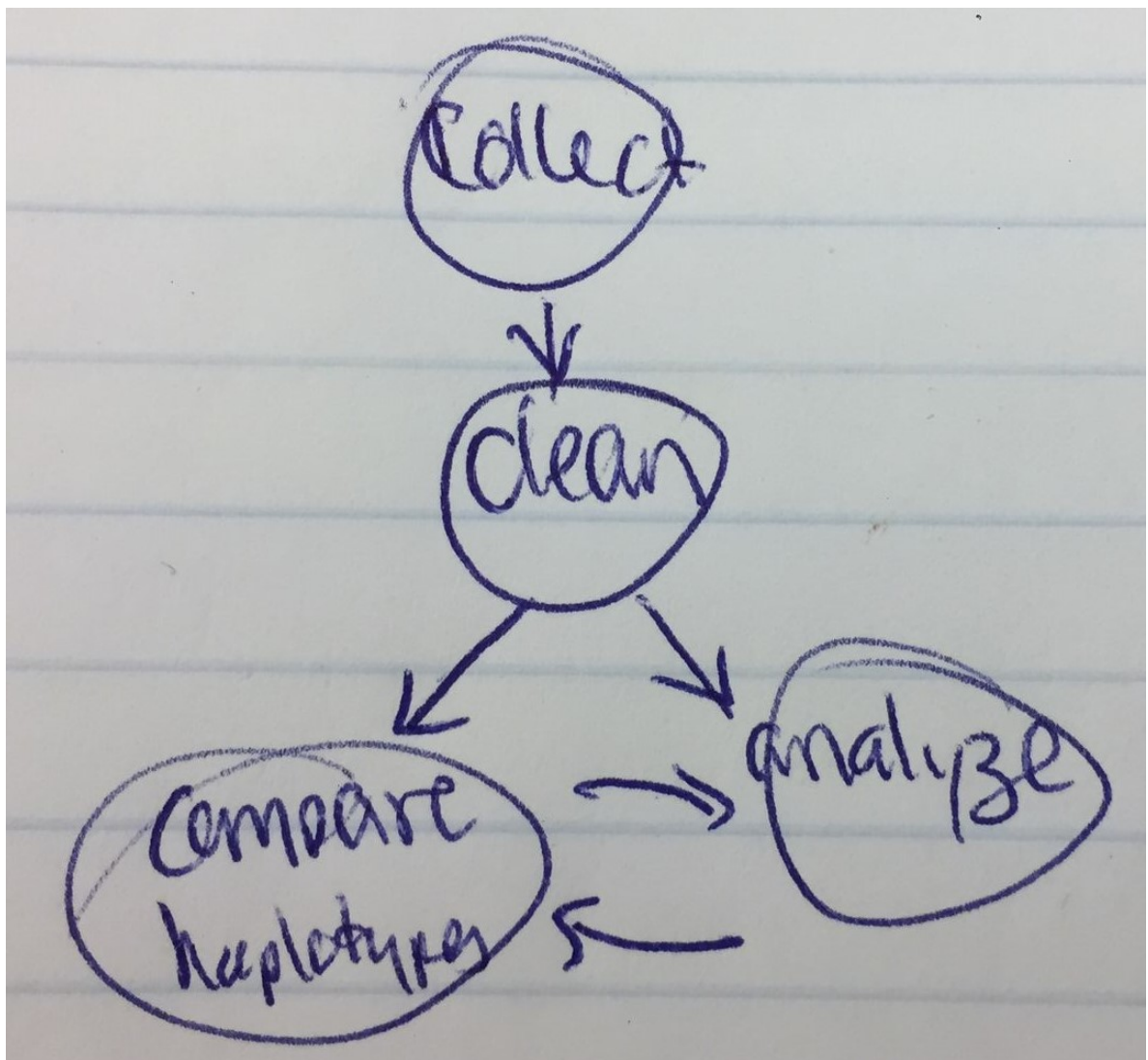
* *This is in Mermaid*

We ran through some examples together in class



Ok, now my attempt:

Before:



After:

