

# HR ANALYTIC DASHBOARD

Pankai Nikumbh

Over Time

No

Yes

Gender

Female

Male

Overall Employees

1470

Attrition

237

Attrition Rate

16.12%

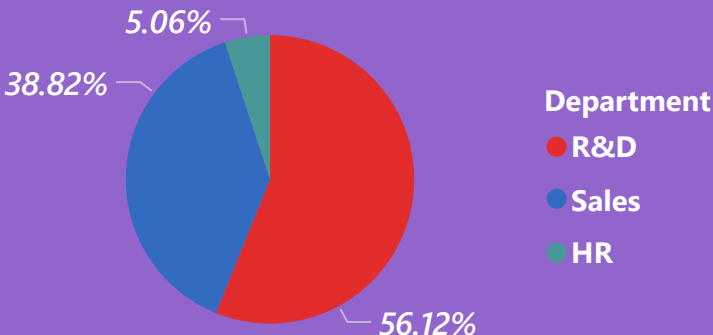
Active Employees

1233

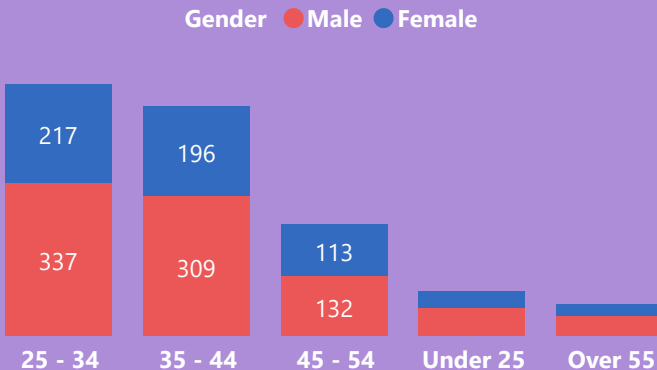
Average Age

37

## Department Wise Attrition



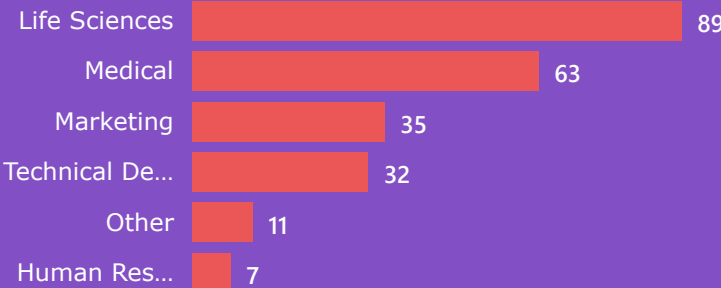
## No of Employees by Age Group



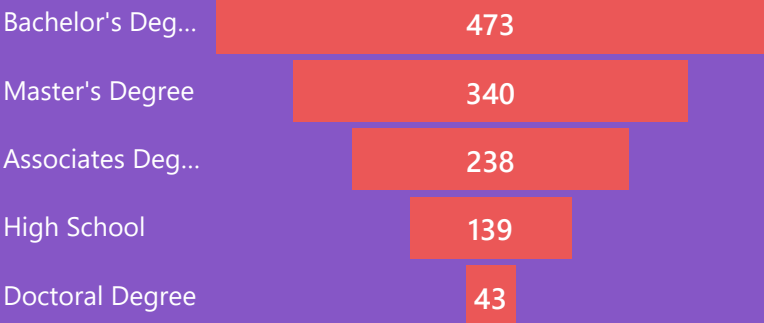
## Job Satisfaction Rating

Job Role	1	2	3	4	Total
Healthcare Representative	17	20	54	40	131
Human Resources	4	13	19	16	52
Laboratory Technician	53	69	74	63	259
Manager	11	39	27	25	102
Manufacturing Director	28	35	49	33	145
Research Director	12	20	31	17	80
Research Scientist	46	63	90	93	292
Total	280	374	431	385	1470

## Education Field Wise Attrition



## Active Employees by Education



## Active Employees by Job Role

