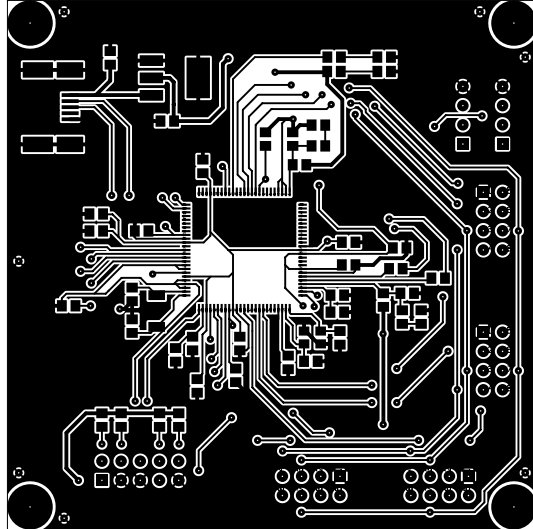
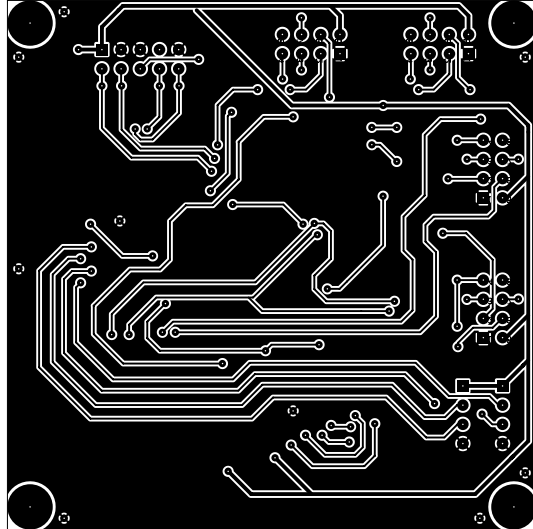


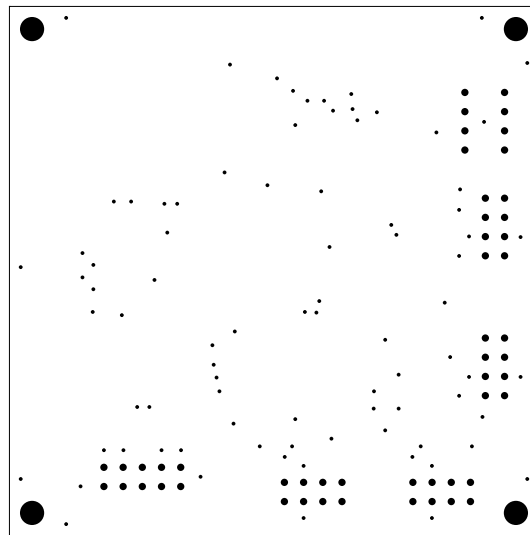
1. Table of Contents (This Page)


Created on Tue Jan 28 19:36:57 2014


- 2. top
- 3. bottom
- 4. plated-drill
- 5. componentmask
- 6. soldermask
- 7. topsilk
- 8. bottomsilk
- 9. toppaste
- 10. topassembly
- 11. bottomassembly
- 12. fab

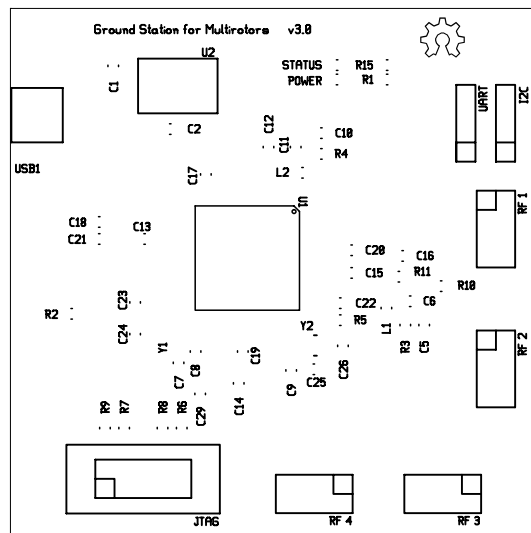





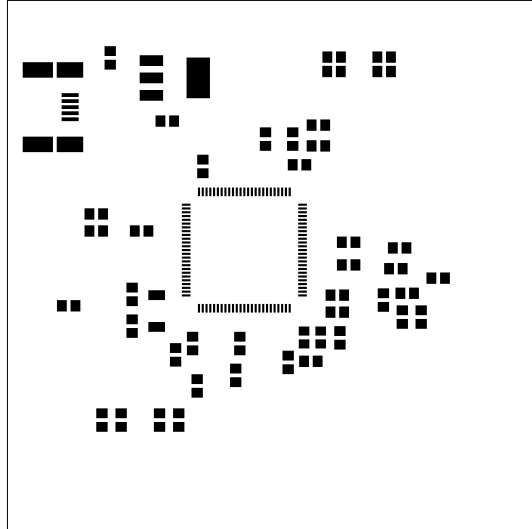


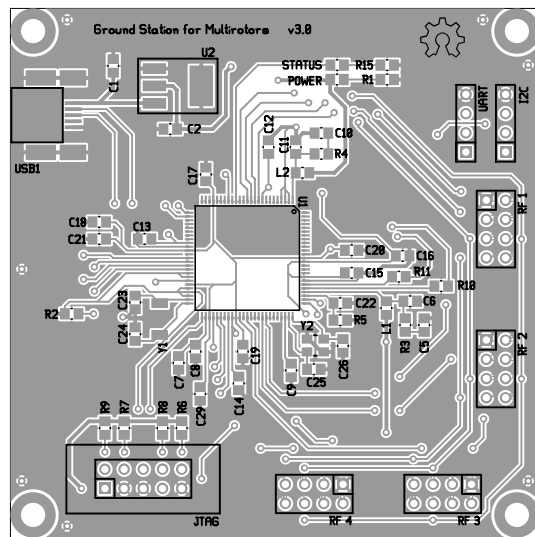









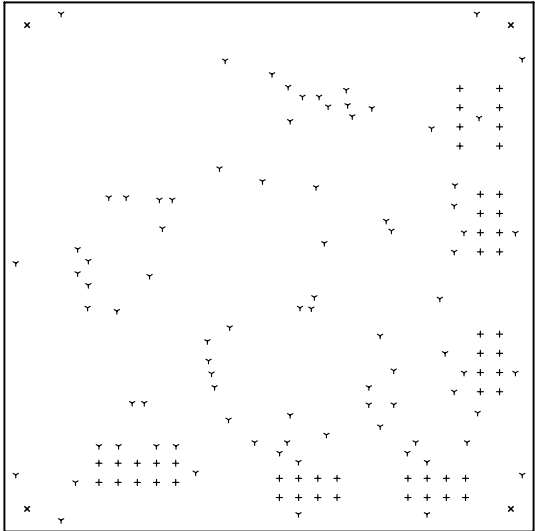






There are 3 different drill sizes used in this layout, 138 holes total

Symbol	Diam. (Inch)	Count	Plated?	
Y	0.020	84	YES	Title: Ground Station - Fabrication Drawing
+	0.038	50	YES	Author: root
x	0.126	4	YES	Date: Wed 29 Jan 2014 12:36:57 AM GMT UTC
				Maximum Dimensions: 2755.910000 mils wide, 2755.910000 mils high



Board outline is the centerline of this 8.000000 mil rectangle - 0,0 to 2755.910000,2755.910000 mils