

ASSIGNMENT 3

- 1) Create a Simple SignUp page with four EditText and one Button once if user entered all the values and click the Button, all the values which is entered should be transferred to the Second Activity (Profile Screen) then the values must be displayed in a text view. You should also handle the exception. The Signup page should contain the following EditText Name (Input type Text), Age (Input type number), Bio (Input type String), Mobile number (Input type number), Location (Input type String).

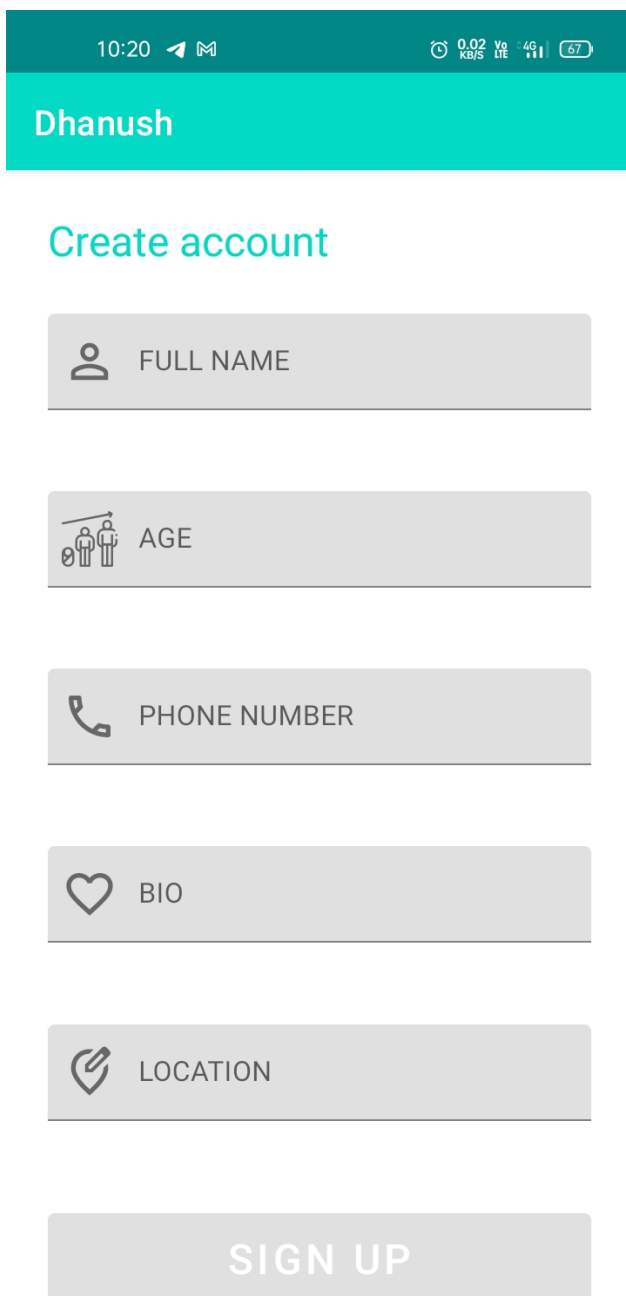


Figure 1. App's UI.

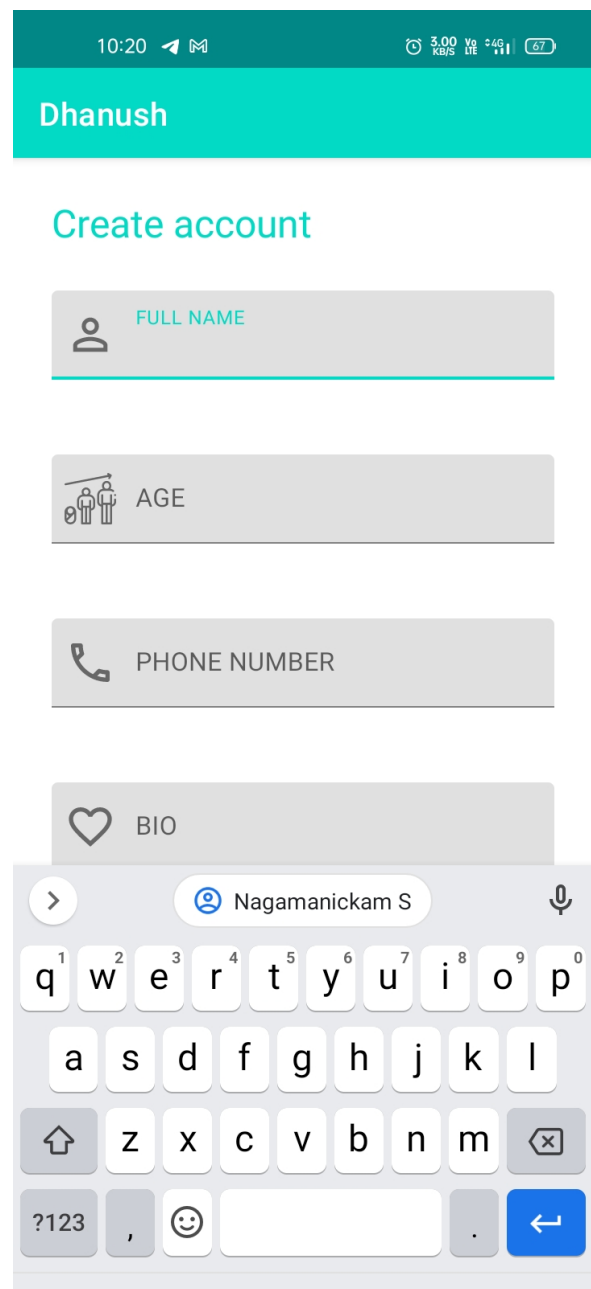


Figure 2. Color change on Focus.

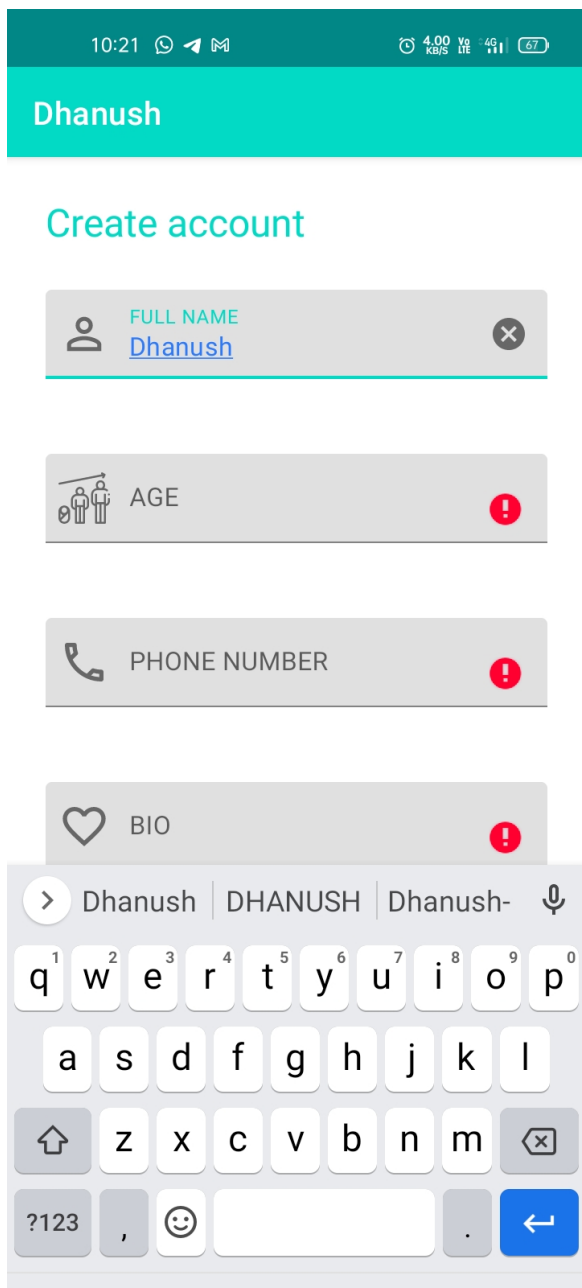


Figure 3. Error message on Empty fields.

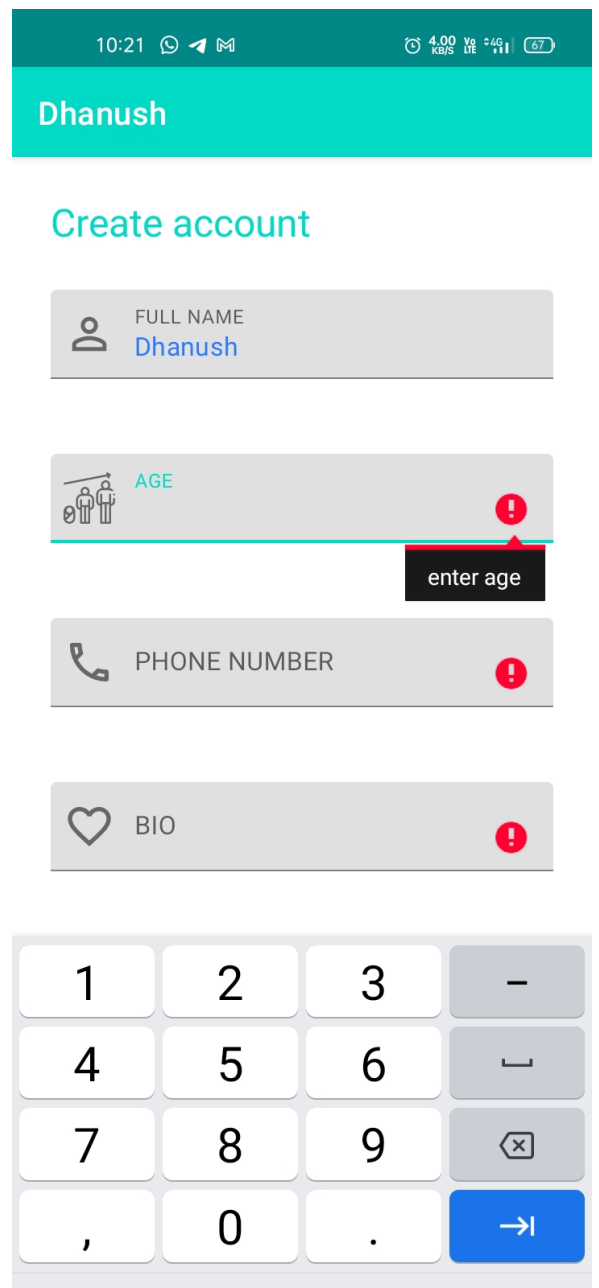



Figure 4. Accepts Only integer input for age and phone number.


Type to enter text


10:22 3.00 KB/S 4G 67


Dhanush


Create account


 FULL NAME
 Dhanush


 AGE
 !


 PHONE NUMBER
 +91 8248827748


 BIO
 Programming lover


 LOCATION
 INDIA

SIGN UP


enter age


Figure 5. Sign up button is disabled when at least one field is empty.


10:22 5.00 KB/S 4G 67


Dhanush


Create account


 FULL NAME
 Dhanush


 AGE
 19


 PHONE NUMBER
 +91 8248827748


 BIO
 Programming lover


 LOCATION
 INDIA

SIGN UP

Figure 6. Sign up Button gets enabled only when all the inputs are given.

10:22

5.00 KB/S

VOLTE


4G

67

←

back

DHANUSH



Age

19

Mobile Number

8248827748

Location

INDIA

Bio

INDIA

Figure 7. Display Pages Ui.