

# Employee Attrition Analysis and Monitoring Dashboard

Attrition Rate

16.92%

Environment  
Satisfaction

2.72/4

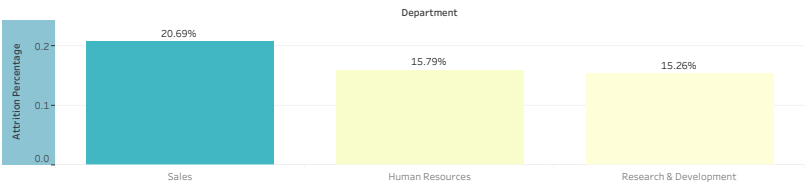
Job Satisfaction

2.73/4

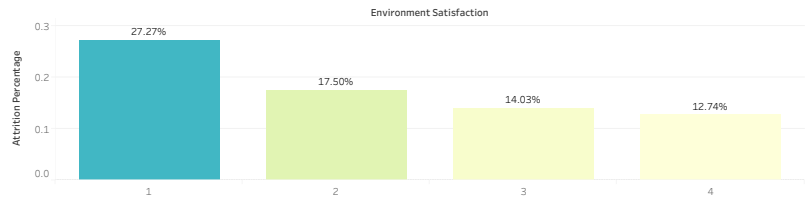
Work Life Balance

2.76/4

Attrition Percentage by Department



Attrition Percentage by Environment Satisfaction



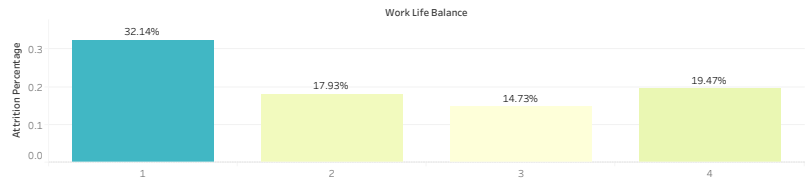
Environment Satisfaction by Department

Department	Environment Satisfaction				Grand Total
	1	2	3	4	
Human Resources	11	12	26	14	63
Research & Development	187	177	292	305	961
Sales	86	98	135	127	446
Grand Total	284	287	453	446	1,470

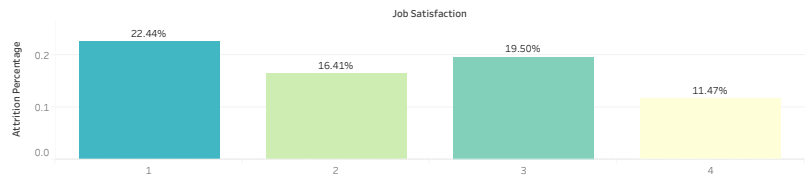
Job Satisfaction Levels by Department

Department	Job Satisfaction				Grand Total
	1	2	3	4	
Human Resources	11	20	15	17	63
Research & Development	192	174	300	295	961
Sales	86	86	127	147	446
Grand Total	289	280	442	459	1,470

Attrition Percentage by Work Life Balance



Attrition Percentage by Job Satisfaction



Work Life Balance by Department

Department	Work Life Balance				Grand Total
	1	2	3	4	
Human Resources	4	7	42	10	63
Research & Development	60	235	575	91	961
Sales	16	102	276	52	446
Grand Total	80	344	893	153	1,470