

# State of Affordable Housing in Durham

We want to ensure Durham remains a community with enough housing near employment for everyone. Our vision is to support Durham by aggregating and organizing housing related information to move community consensus and investment decisions forward.

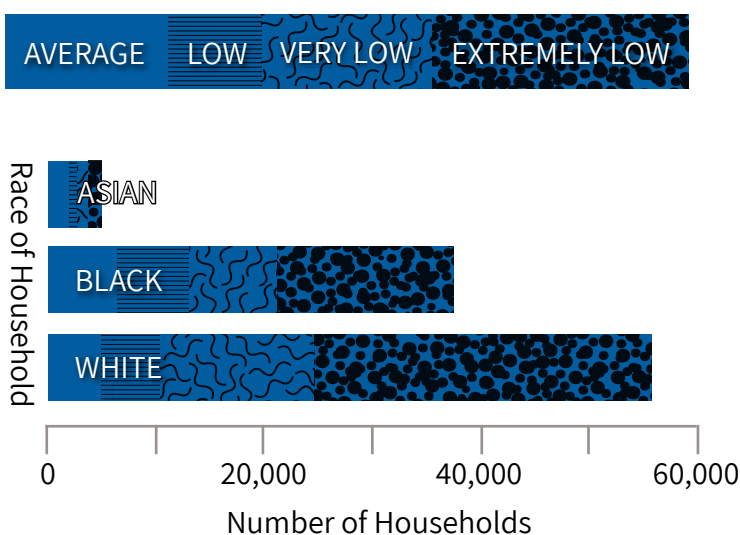


View Graphs & Maps by Topic

## Number of Housing Units per Resident

## Percentage of Household Income Burdened by Housing Costs

## Household Income by Race



Breakdown of income level by race. Explanation of the data. Where did it come from, how does this affect Durham. What defines low vs very low and extremely low income levels?

[Data source](#)

## Poverty Level by Census Tract

# State of Affordable Housing in Durham

We want to ensure Durham remains a community with enough housing near employment for everyone. Our vision is to support Durham by aggregating and organizing housing related information to move community consensus and investment decisions forward.

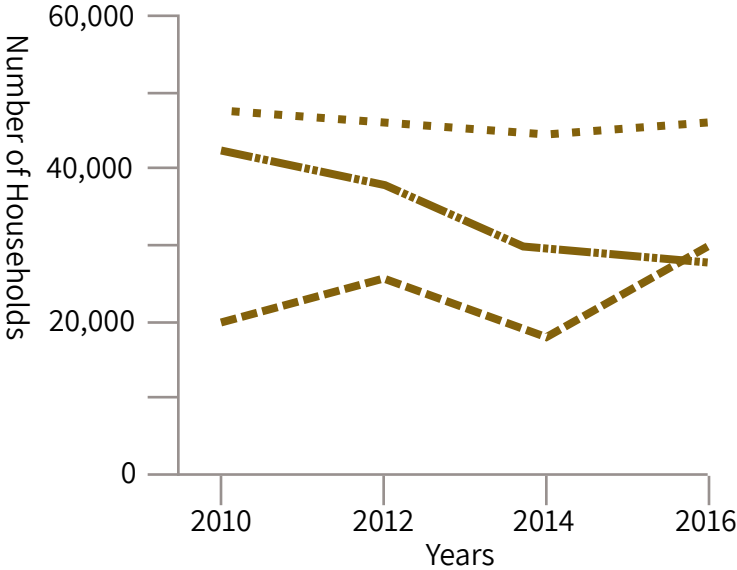
View Graphs & Maps by Topic

- ✓ First Topic
- ✓ Second Topic
- ✓ Third Topic
- ✓ Fourth Topic
- Fifth Topic

## Number of Housing Units per Resident

## Percentage of Household Income Burdened by Housing Costs

- LESS THAN 30%
- BETWEEN 31 & 50%
- MORE THAN 50%

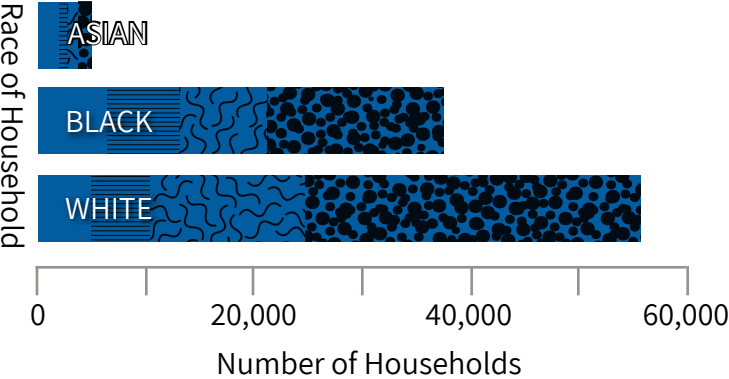


Total housing costs as percentage of gross household income. Explanation of the data. Where did it come from, how does this affect Durham.

[Data source](#)

## Household Income by Race

- AVERAGE
- LOW
- VERY LOW
- EXTREMELY LOW



Breakdown of income level by race. Explanation of the data. Where did it come from, how does this affect Durham. What defines low vs very low and extremely low income levels?

[Data source](#)

## Poverty Level by Census Tract

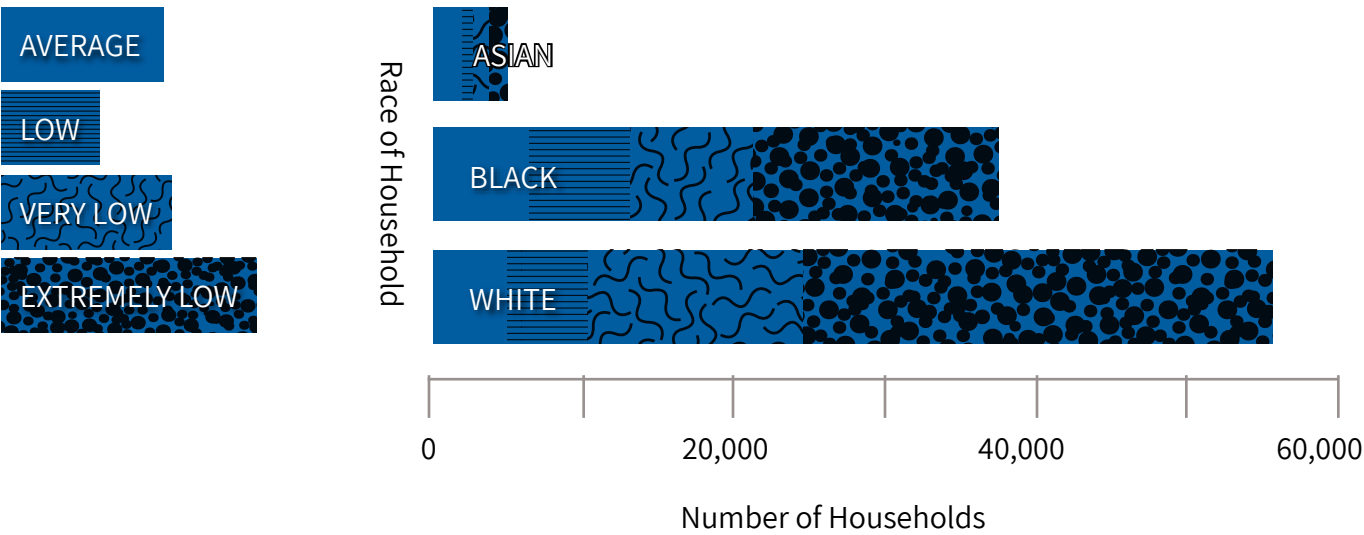
# State of Affordable Housing in Durham

We want to ensure Durham remains a community with enough housing near employment for everyone. Our vision is to support Durham by aggregating and organizing housing related information to move community consensus and investment decisions forward.

-  View Graphs & Maps by Topic
-  First Topic
-  Second Topic
-  Third Topic
-  Fourth Topic
-  Fifth Topic

## Number of Housing Units per Resident

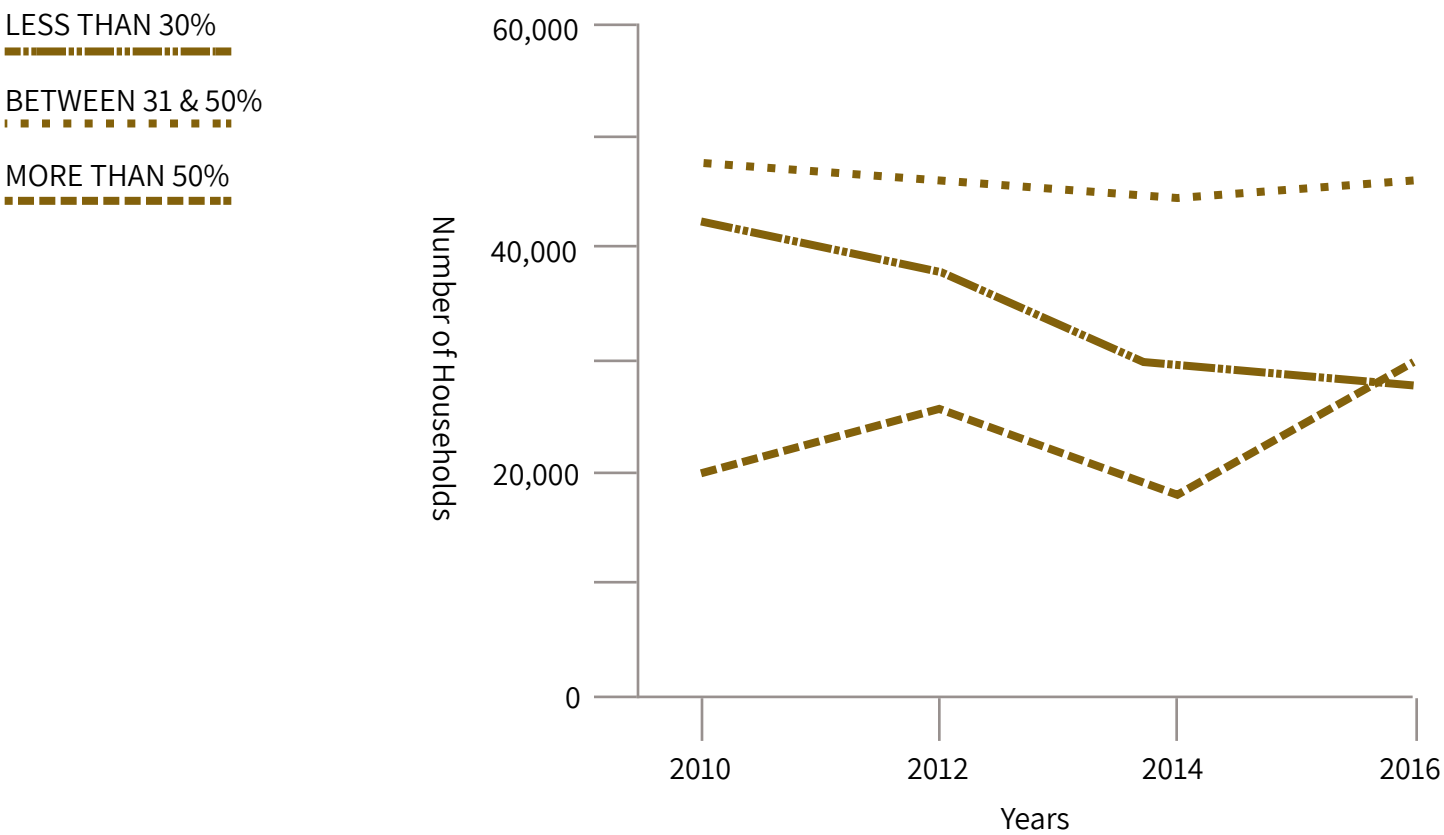
### Household Income by Race



Breakdown of income level by race. Explanation of the data. Where did it come from, how does this affect Durham. What defines low vs very low and extremely low income levels?

[Data source](#)

## Percentage of Household Income Burdened by Housing Costs



Total housing costs as percentage of gross household income. Explanation of the data. Where did it come from, how does this affect Durham.

[Data source](#)

## Poverty Level by Census Tract