

MONTHLY RETAIL SALES SUMMARY REPORT

REPORTING MONTH

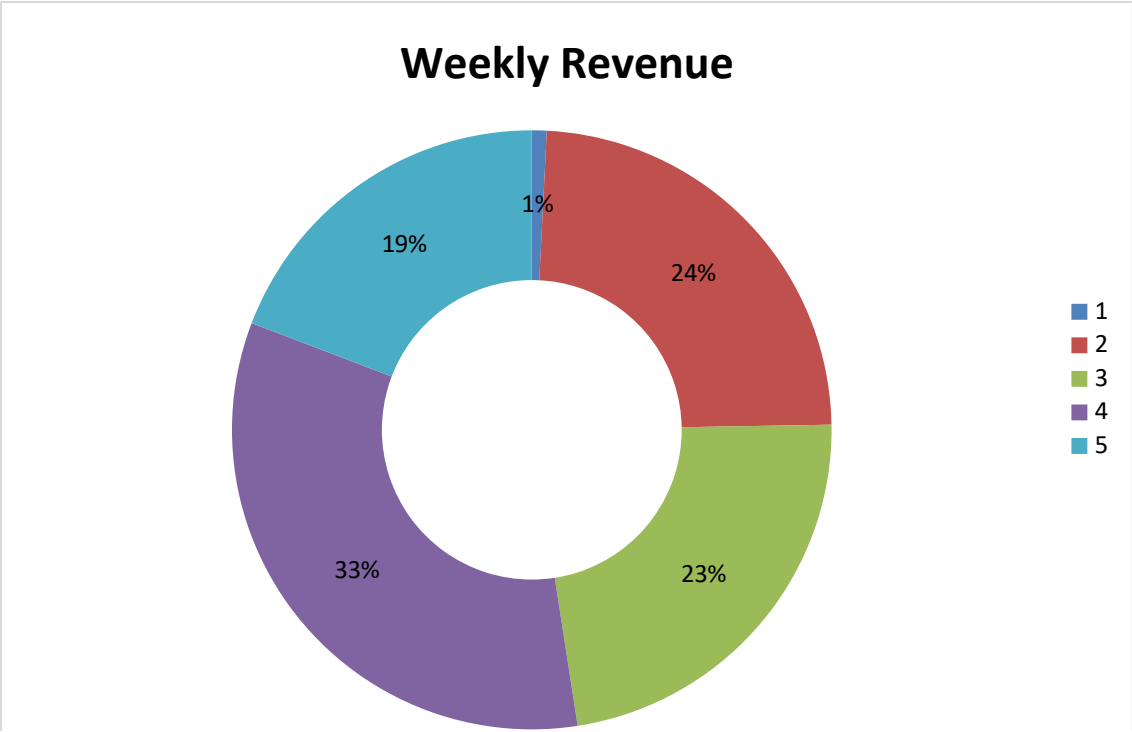
Feb 2025

SUMMARY REPORT

Total Revenue	Total Order
₹92,721.00	119

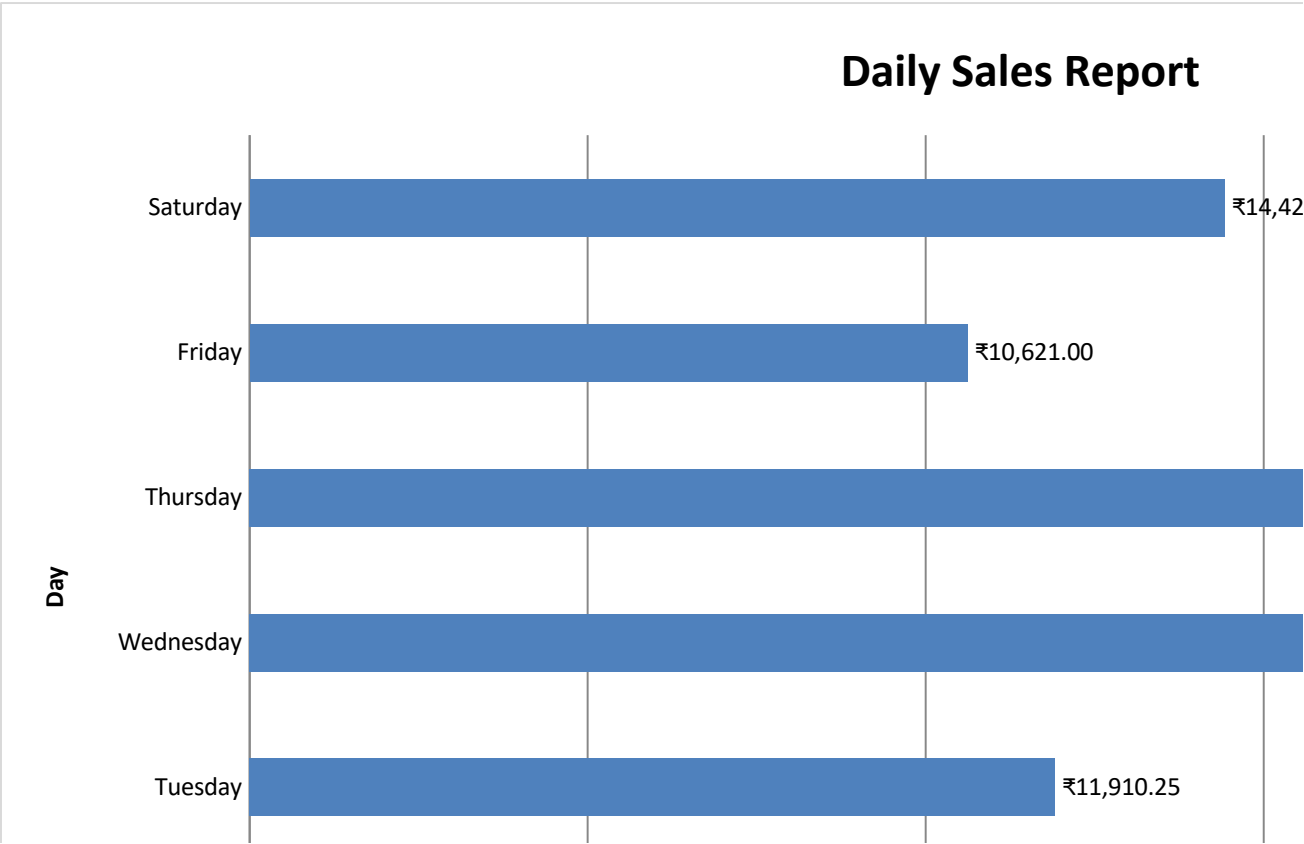
WEEKLY SALES REPORT

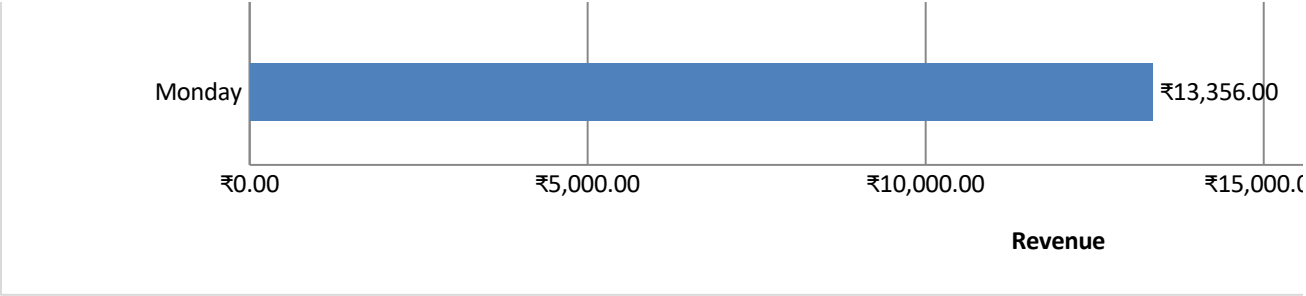
Week-1	Week-2	Week-3	Week-4
₹742.50	₹22,182.25	₹21,167.25	₹30,824.00



DAILY SALES REPORT

Day	Net Amount
Monday	₹13,356.00
Tuesday	₹11,910.25
Wednesday	₹23,327.00
Thursday	₹19,085.00
Friday	₹10,621.00
Saturday	₹14,421.75





CUSTOMERS REPORT

Total Customers	New Cst	Repeating Cst	Retention Rate
60	0	60	23.72%

PREVIOUS MONTH COMPARISION


	Feb 2025
Revenue	92721
Total Orders	119
Total Customers List	253
Total Customers in Month	60
New Customers	0
Repeating Customers	60
Retention Rate	23.72%
Retention Rate wrt. Last Month	44.64%

WEEK COMPARISION

Weeks	Feb 2025
Week-1	742.5
Week-2	22182.25
Week-3	21167.25
Week-4	30824
Week-5	17805

DAY COMPARISION

Days	Feb 2025
Monday	13356
Tuesday	11910.25
Wednesday	23327
Thursday	19085
Friday	10621
Saturday	14421.75



Week-5
₹17,805.00


1.75



₹19,085.00



₹23,327.00



R.R wrt. Last Month
44.64%

Jan 2025
64584.79
92
235
56
28
28
13.53%
0

Jan 2025
3669
12455.29
13139.25
24506.25
10815

Jan 2025
11593
8995
10789.4
16560.89
8823.25
7823.25

MONTHLY RETAIL SALES SUMMARY REPORT

REPORTING MONTH

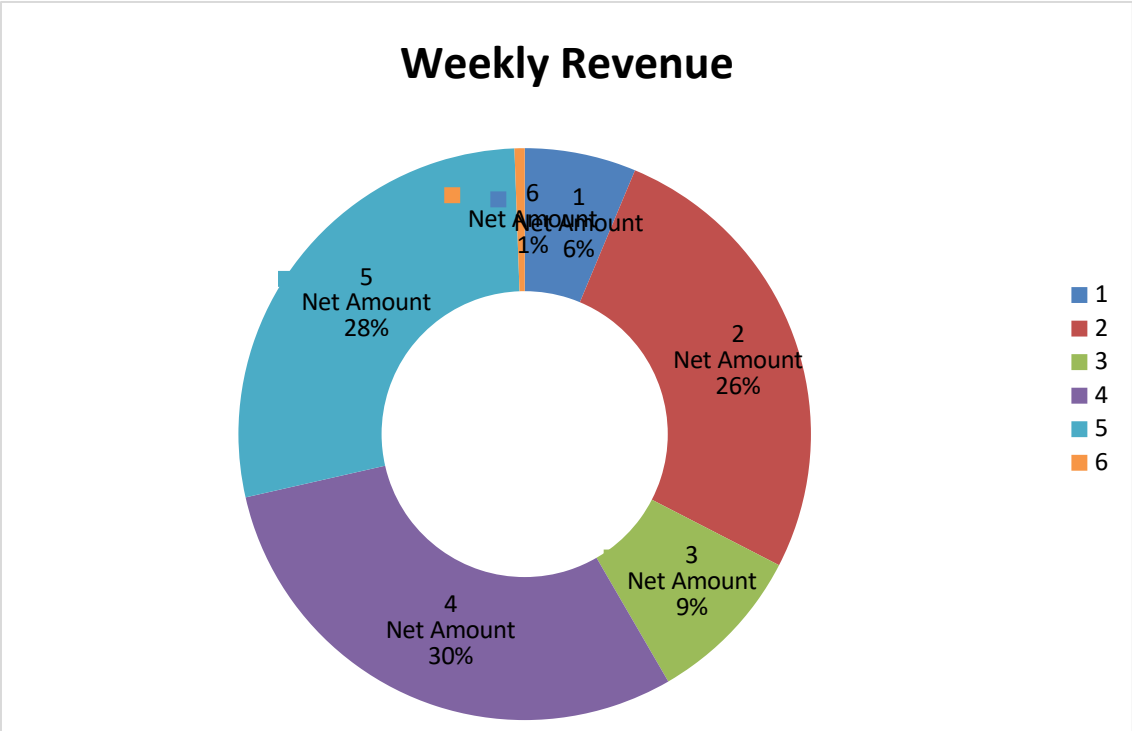
Mar 2025

SUMMARY REPORT

Total Revenue	Total Order
₹69,643.95	103

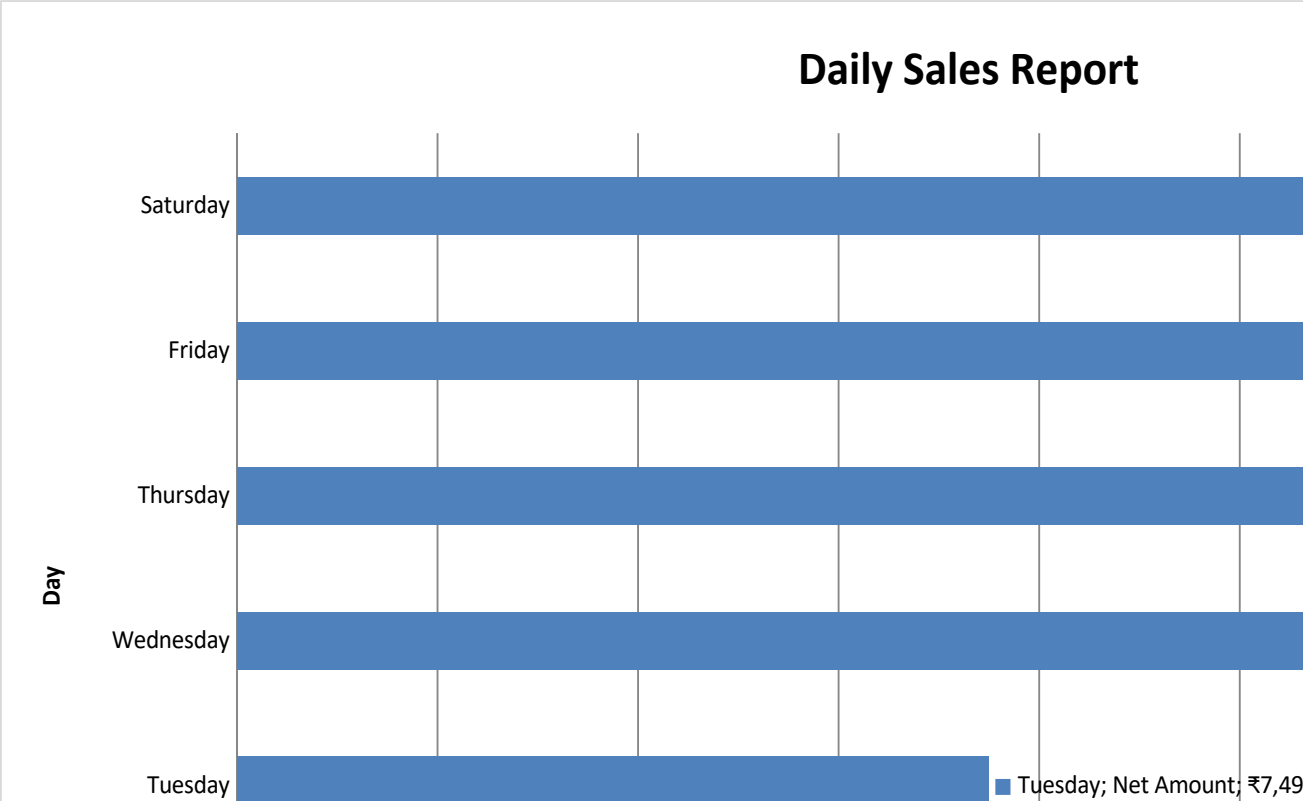
WEEKLY SALES REPORT

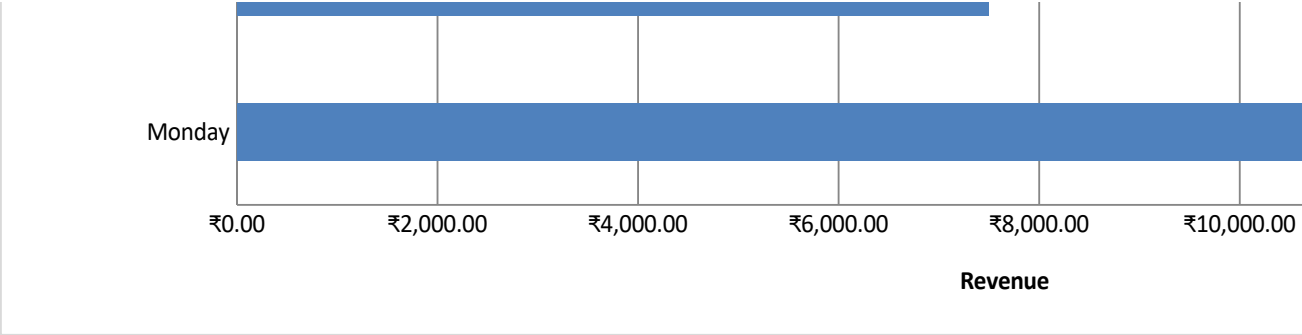
Week-1	Week-2	Week-3	Week-4
₹4,386.25	₹18,301.00	₹6,309.00	₹20,761.50



DAILY SALES REPORT

Day	Net Amount
Monday	₹14,205.00
Tuesday	₹7,492.00
Wednesday	₹11,538.20
Thursday	₹10,634.00
Friday	₹13,215.00
Saturday	₹12,559.75





CUSTOMERS REPORT

Total Customers	New Cst	Repeating Cst	Repeating Cst from Last Month
59	20	39	30

PREVIOUS MONTH COMPARISON


	Mar 2025
Revenue	69643.95
Total Orders	103
Total Customers List	273
Total Customers in Month	59
New Customers	20
Repeating Customers	39
Retention Rate	15.42%
Retention Rate wrt. Last Month	50.0%

WEEK COMPARISION


Weeks	Mar 2025
Week-1	4386.25
Week-2	18301
Week-3	6309
Week-4	20761.5
Week-5	19486.2
Week-6	400

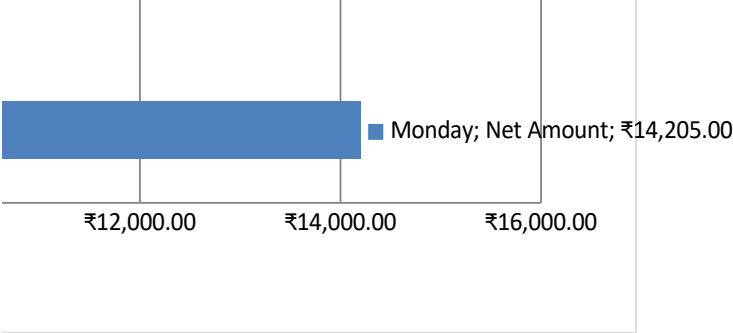
DAY COMPARISION

Days	Mar 2025
Monday	14205
Tuesday	7492
Wednesday	11538.2
Thursday	10634
Friday	13215
Saturday	12559.75



Week-5	Week-6
₹19,486.20	₹400.00





Retention Rate	R.R wrt. Last Month
15.42%	50.0%

Feb 2025
92721
119
253
60
18
42
17.87%
44.64%

Feb 2025
742.5
22182.25
21167.25
30824
17805
0

Feb 2025
13356
11910.25
23327
19085
10621
14421.75

MONTHLY RETAIL SALES SUMMARY REPORT

REPORTING MONTH

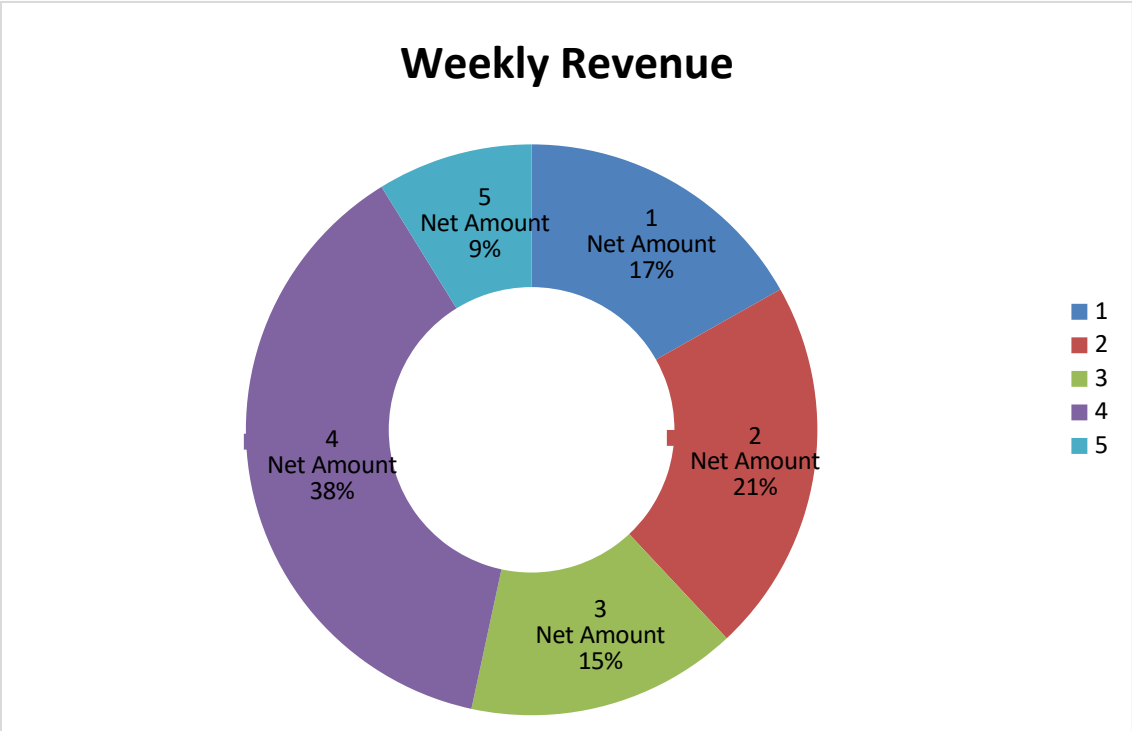
Apr 2025

SUMMARY REPORT

Total Revenue	Total Order
₹59,084.20	94

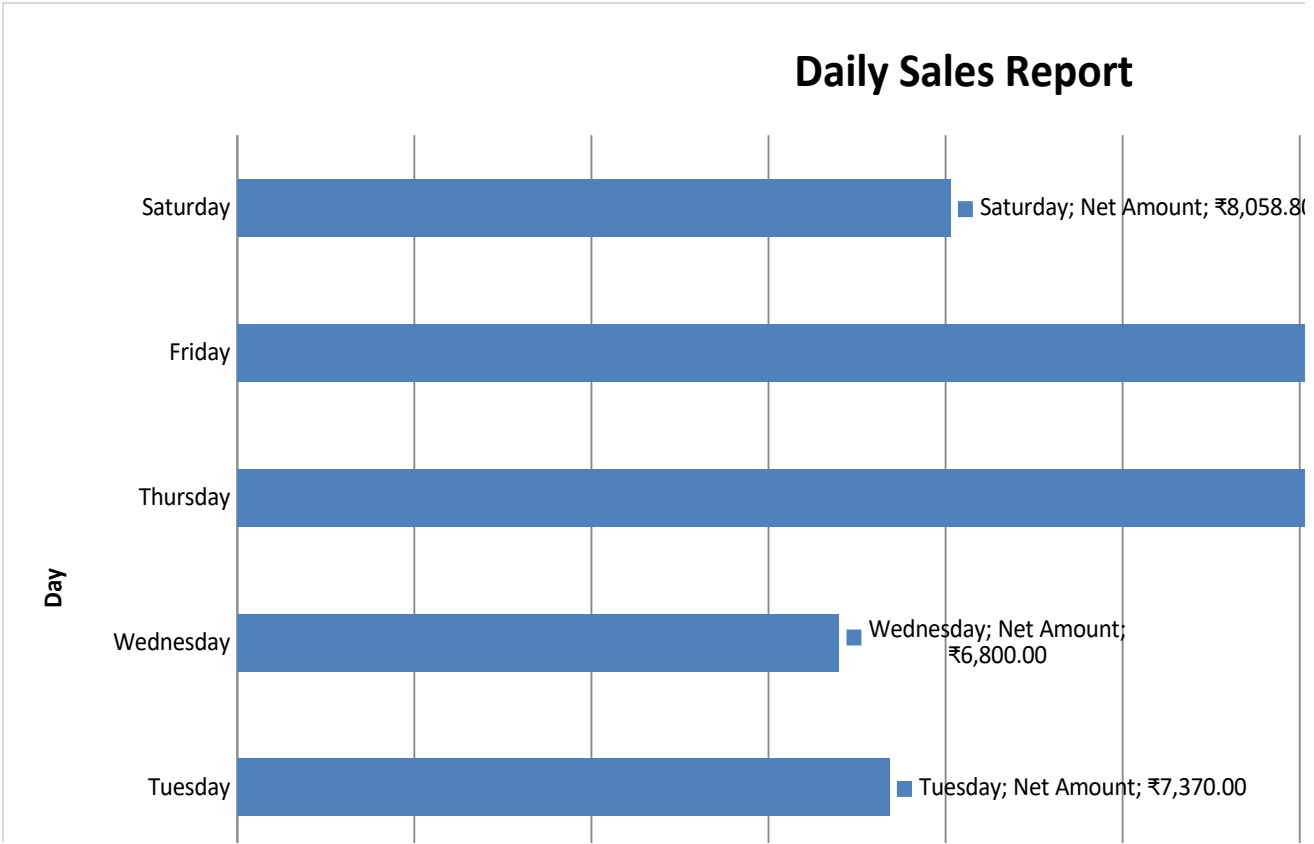
WEEKLY SALES REPORT

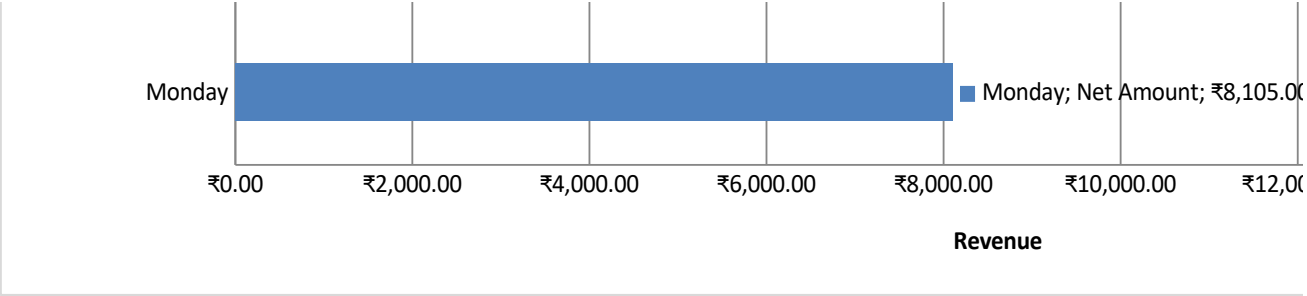
Week-1	Week-2	Week-3	Week-4
₹9,938.05	₹12,534.75	₹9,065.00	₹22,346.40



DAILY SALES REPORT

Day	Net Amount
Monday	₹8,105.00
Tuesday	₹7,370.00
Wednesday	₹6,800.00
Thursday	₹12,359.25
Friday	₹16,391.15
Saturday	₹8,058.80





CUSTOMERS REPORT

Total Customers	New Cst	Repeating Cst	Repeating Cst from Last Month
49	9	40	30

PREVIOUS MONTH COMPARISON


	Apr 2025
Revenue	59084.2
Total Orders	94
Total Customers List	282
Total Customers in Month	49
New Customers	9
Repeating Customers	40
Retention Rate	14.65%
Retention Rate wrt. Last Month	50.85%

WEEK COMPARISON

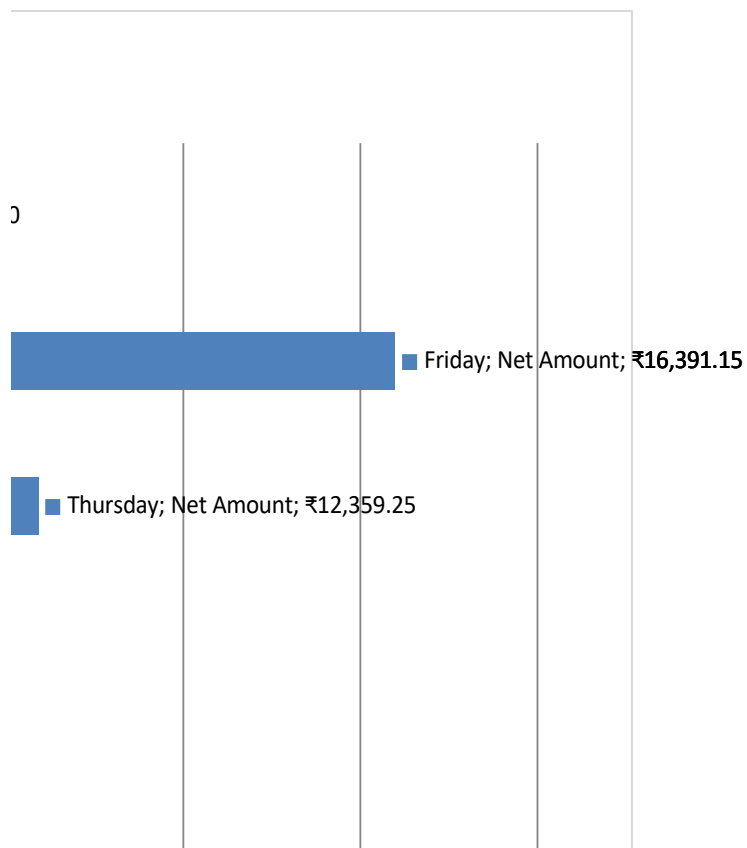
Weeks	Apr 2025
Week-1	9938.05
Week-2	12534.75
Week-3	9065
Week-4	22346.4
Week-5	5200
Week-6	0

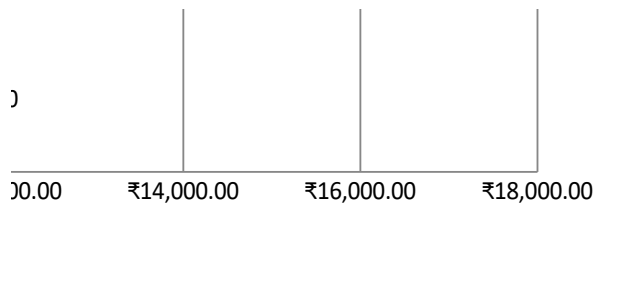
DAY COMPARISON

Days	Apr 2025
Monday	8105
Tuesday	7370
Wednesday	6800
Thursday	12359.25
Friday	16391.15
Saturday	8058.8



Week-5
₹5,200.00





Retention Rate	R.R wrt. Last Month
14.65%	50.85%

Mar 2025
69643.95
103
273
59
20
39
15.42%
50.0%

Mar 2025
4386.25
18301
6309
20761.5
19486.2
400

Mar 2025
14205
7492
11538.2
10634
13215
12559.75

MONTHLY RETAIL SALES SUMMARY REPORT

REPORTING MONTH

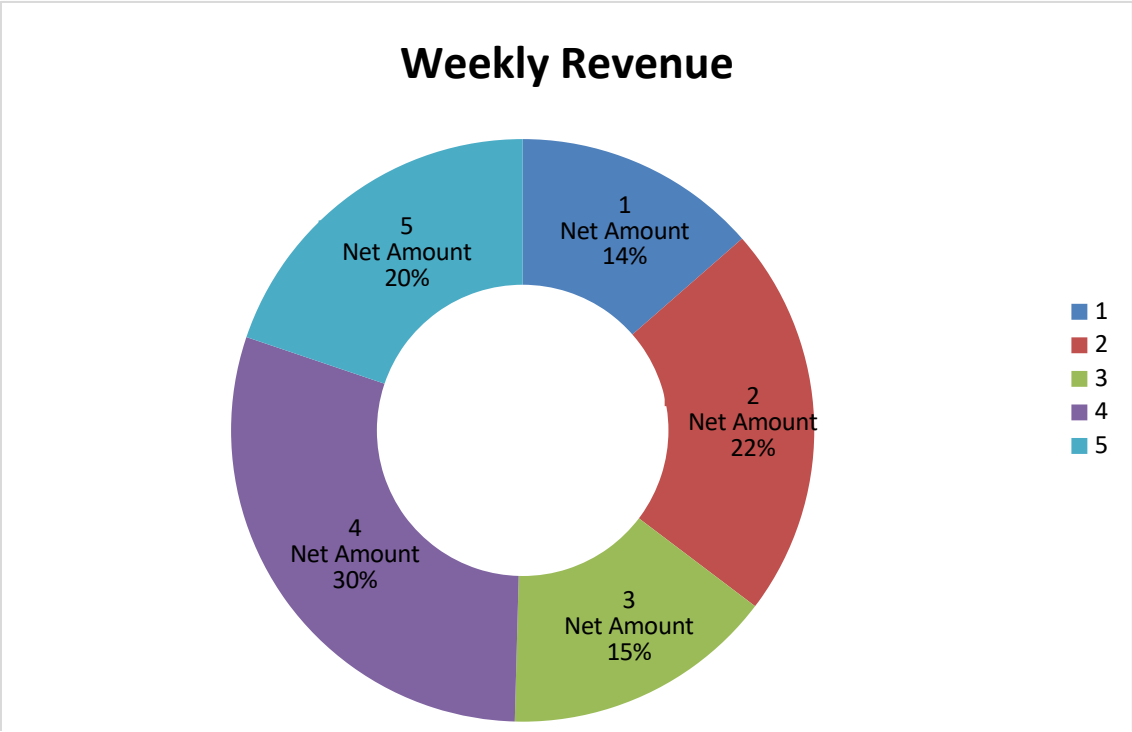
May 2025

SUMMARY REPORT

Total Revenue	Total Order
₹74,663.15	109

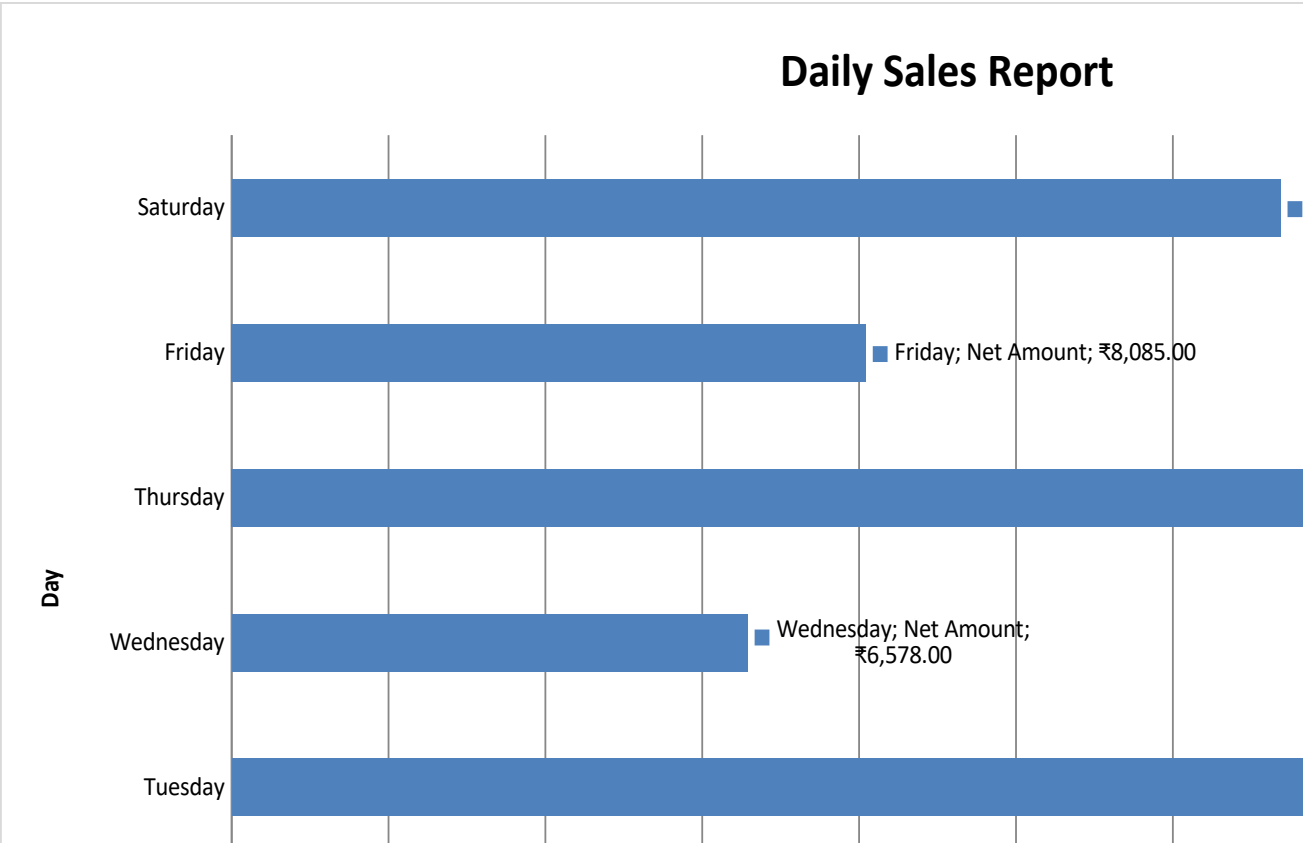
WEEKLY SALES REPORT

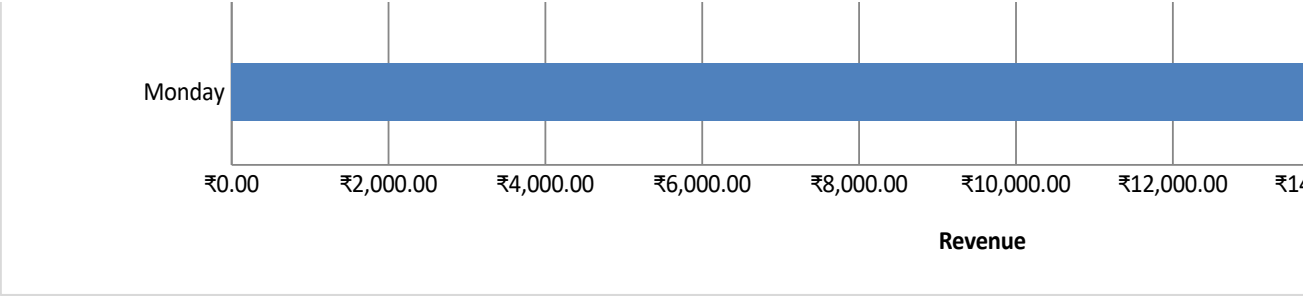
Week-1	Week-2	Week-3	Week-4
₹10,128.25	₹16,236.75	₹11,286.75	₹22,219.40



DAILY SALES REPORT

Day	Net Amount
Monday	₹13,759.90
Tuesday	₹14,634.50
Wednesday	₹6,578.00
Thursday	₹18,233.25
Friday	₹8,085.00
Saturday	₹13,372.50





CUSTOMERS REPORT

Total Customers	New Cst	Repeating Cst	Repeating Cst from Last Mo
59	20	39	27

PREVIOUS MONTH COMPARISON


	May 2025
Revenue	74663.15
Total Orders	109
Total Customers List	302
Total Customers in Month	59
New Customers	20
Repeating Customers	39
Retention Rate	13.83%
Retention Rate wrt. Last Month	55.1%

WEEK COMPARISON

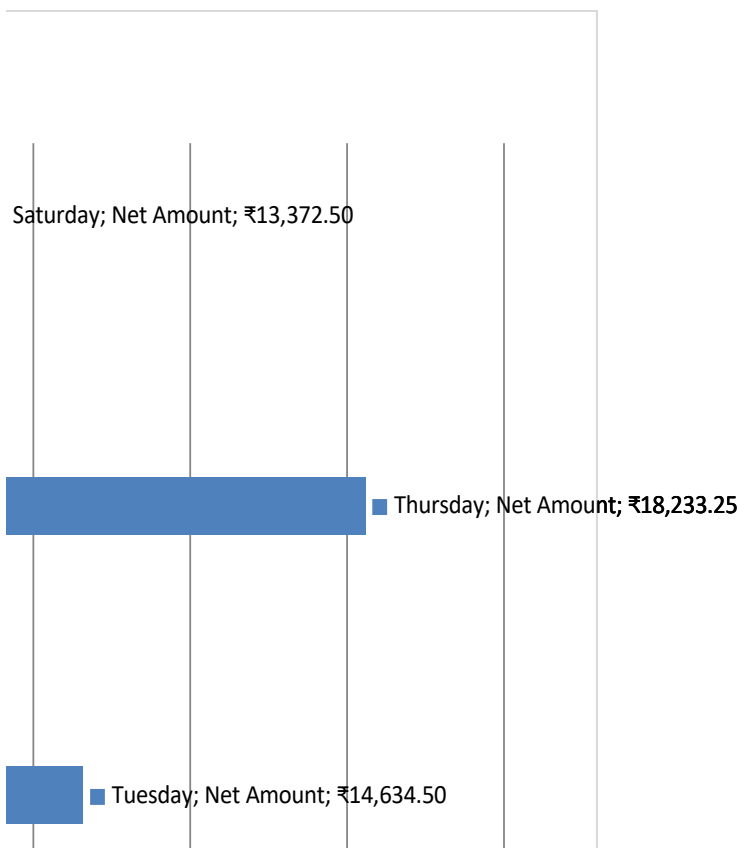
Weeks	May 2025
Week-1	10128.25
Week-2	16236.75
Week-3	11286.75
Week-4	22219.4
Week-5	14792

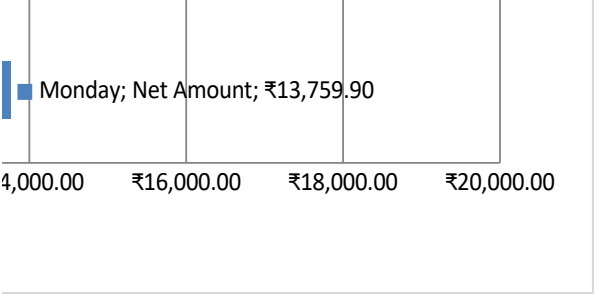
DAY COMPARISION

Days	May 2025
Monday	13759.9
Tuesday	14634.5
Wednesday	6578
Thursday	18233.25
Friday	8085
Saturday	13372.5



Week-5
₹14,792.00





Retention Rate	R.R wrt. Last Month
13.83%	55.1%

Apr 2025
59084.2
94
282
49
9
40
14.65%
50.85%

Apr 2025
9938.05
12534.75
9065
22346.4
5200

Apr 2025
8105
7370
6800
12359.25
16391.15
8058.8

MONTHLY RETAIL SALES SUMMARY REPORT

REPORTING MONTH

Jun 2025

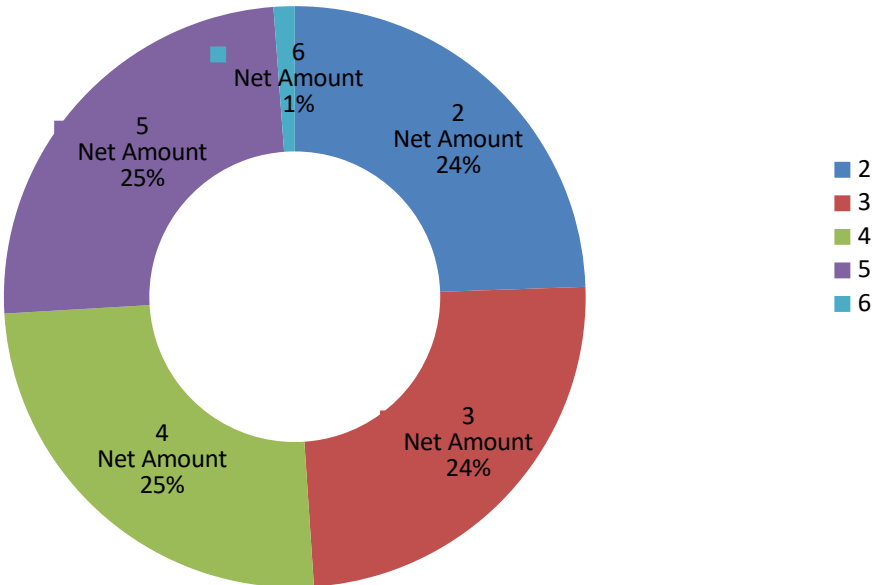
SUMMARY REPORT

Total Revenue	Total Order
₹64,246.50	102

WEEKLY SALES REPORT

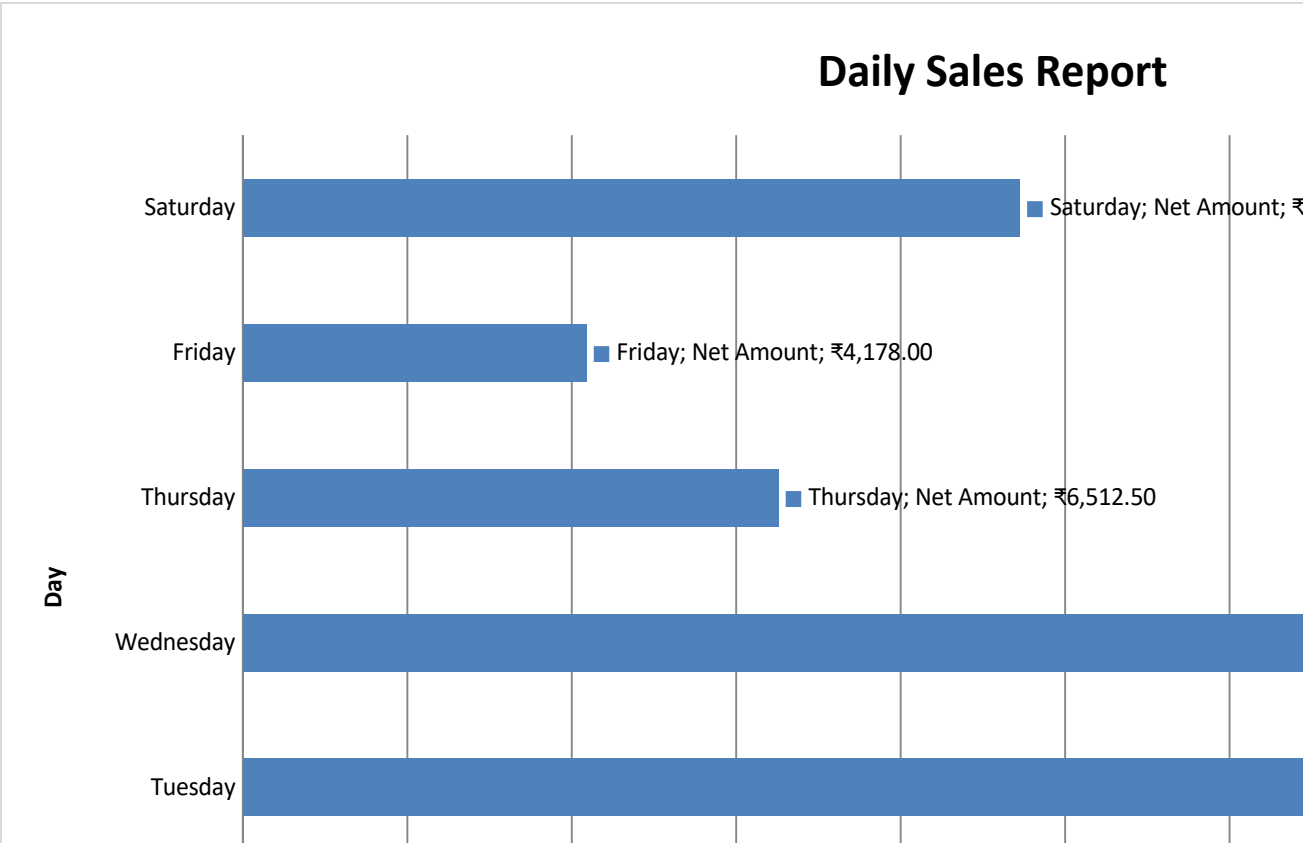
Week-2	Week-3	Week-4	Week-5
₹15,711.75	₹15,734.75	₹16,145.50	₹15,901.50

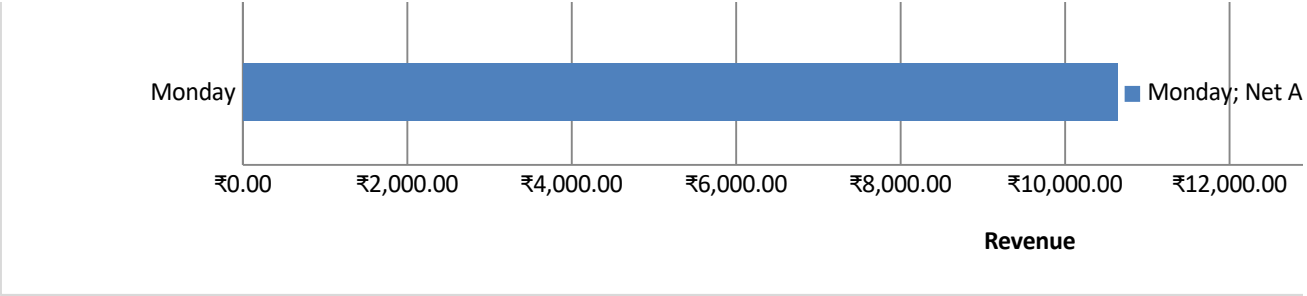
Weekly Revenue



DAILY SALES REPORT

Day	Net Amount
Monday	₹10,635.00
Tuesday	₹15,272.50
Wednesday	₹18,199.00
Thursday	₹6,512.50
Friday	₹4,178.00
Saturday	₹9,449.50





CUSTOMERS REPORT

Total Customers	New Cst	Repeating Cst	Repeating Cst from Last Mo
59	23	36	25

PREVIOUS MONTH COMPARISON


	Jun 2025
Revenue	64246.5
Total Orders	102
Total Customers List	325
Total Customers in Month	59
New Customers	23
Repeating Customers	36
Retention Rate	11.92%
Retention Rate wrt. Last Month	42.37%

WEEK COMPARISON

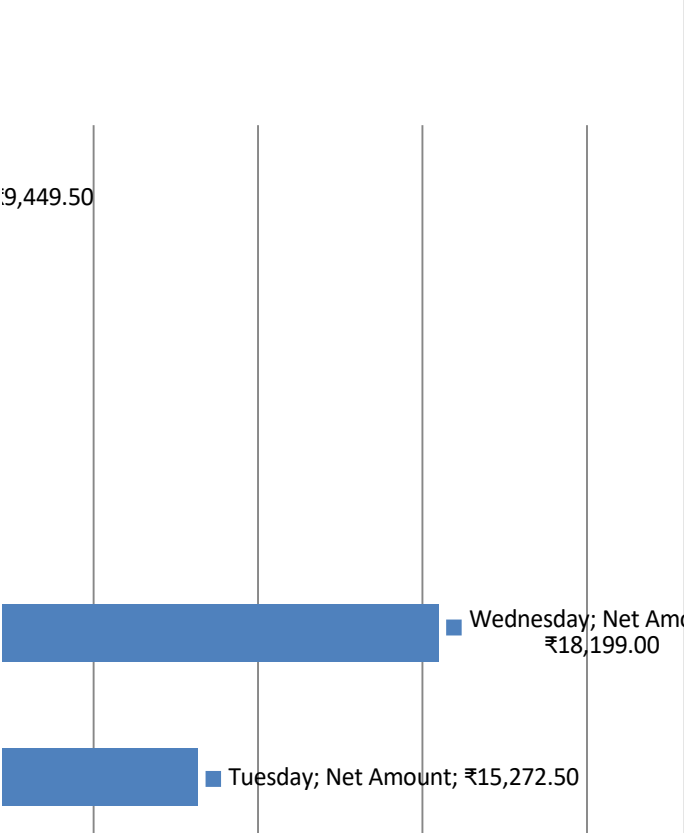
Weeks	Jun 2025
Week-2	15711.75
Week-3	15734.75
Week-4	16145.5
Week-5	15901.5
Week-6	753
Week-1	0

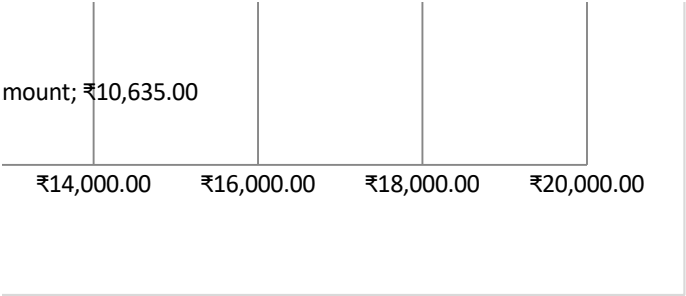
DAY COMPARISION

Days	Jun 2025
Monday	10635
Tuesday	15272.5
Wednesday	18199
Thursday	6512.5
Friday	4178
Saturday	9449.5



Week-6
₹753.00





Retention Rate	R.R wrt. Last Month
11.92%	42.37%

May 2025
74663.15
109
302
59
20
39
13.83%
55.1%

May 2025
16236.75
11286.75
22219.4
14792
0
10128.25

May 2025
13759.9
14634.5
6578
18233.25
8085
13372.5

MONTHLY RETAIL SALES SUMMARY REPORT

REPORTING MONTH

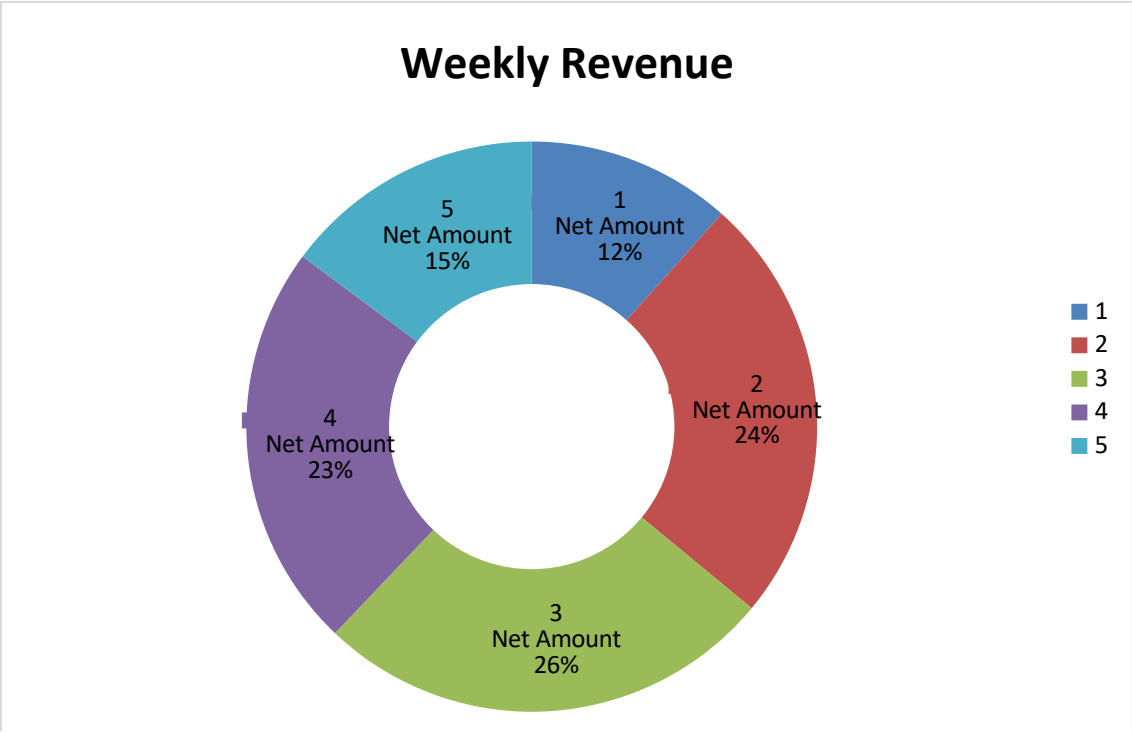
Jul 2025

SUMMARY REPORT

Total Revenue	Total Order
₹82,114.05	154

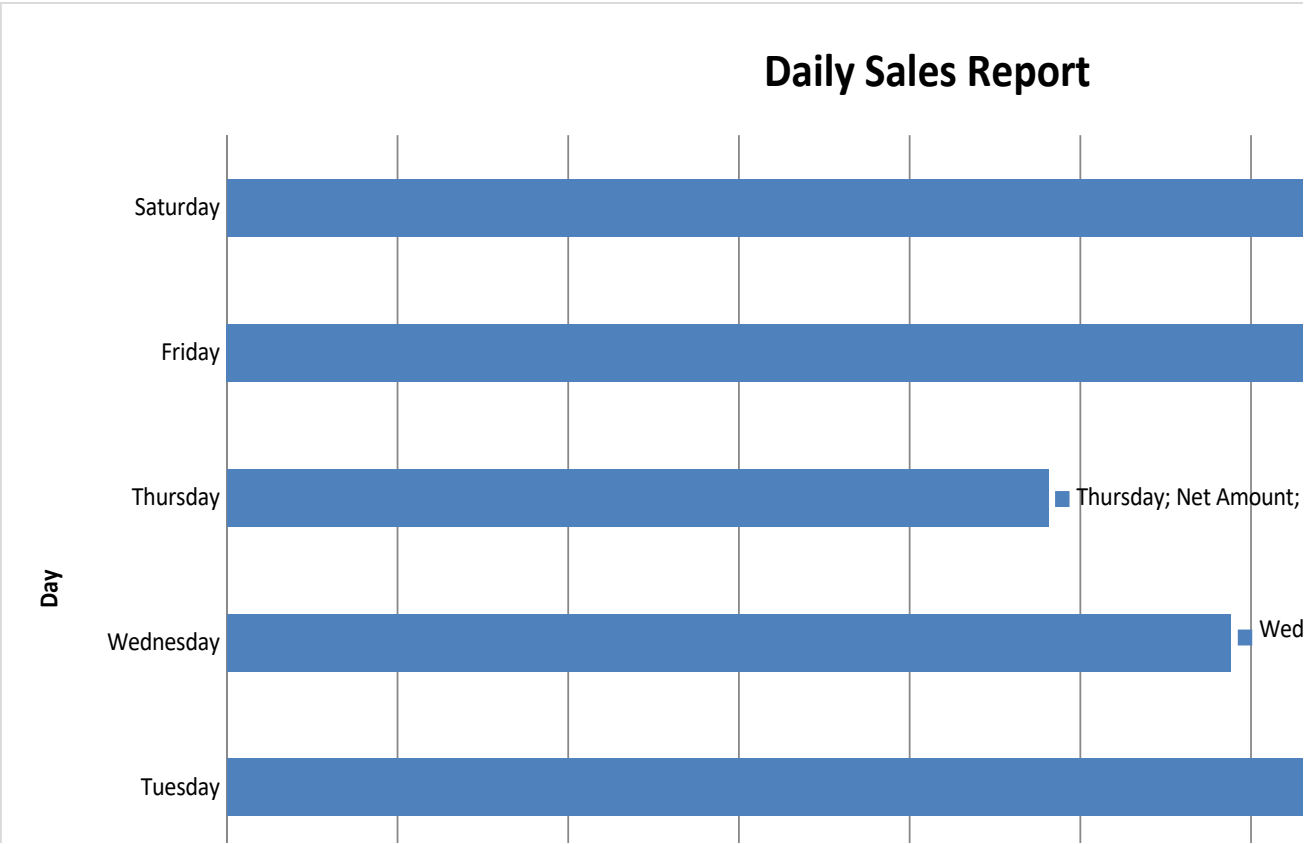
WEEKLY SALES REPORT

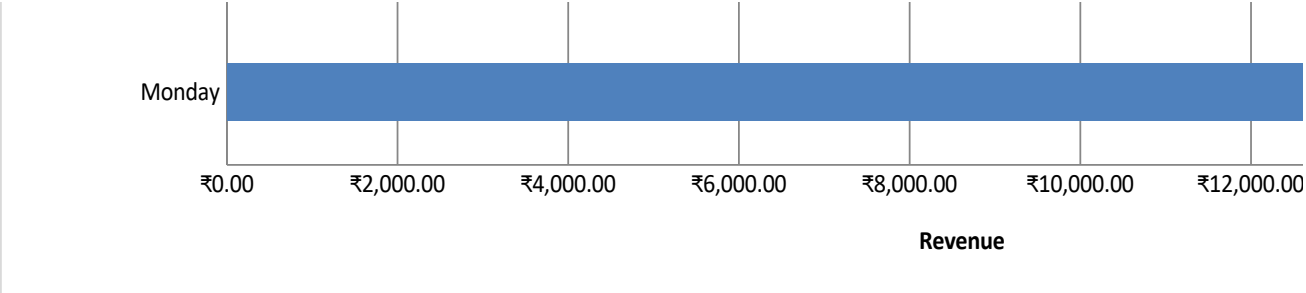
Week-1	Week-2	Week-3	Week-4
₹9,520.00	₹20,036.00	₹21,438.00	₹18,942.70



DAILY SALES REPORT

Day	Net Amount
Monday	₹13,308.00
Tuesday	₹17,016.50
Wednesday	₹11,764.25
Thursday	₹9,623.80
Friday	₹13,862.75
Saturday	₹16,538.75





CUSTOMERS REPORT

Total Customers	New Cst	Repeating Cst	Repeating Cst from Last Mo
71	22	49	33

PREVIOUS MONTH COMPARISON


	Jul 2025
Revenue	82114.05
Total Orders	154
Total Customers List	347
Total Customers in Month	71
New Customers	22
Repeating Customers	49
Retention Rate	15.08%
Retention Rate wrt. Last Month	55.93%

WEEK COMPARISON

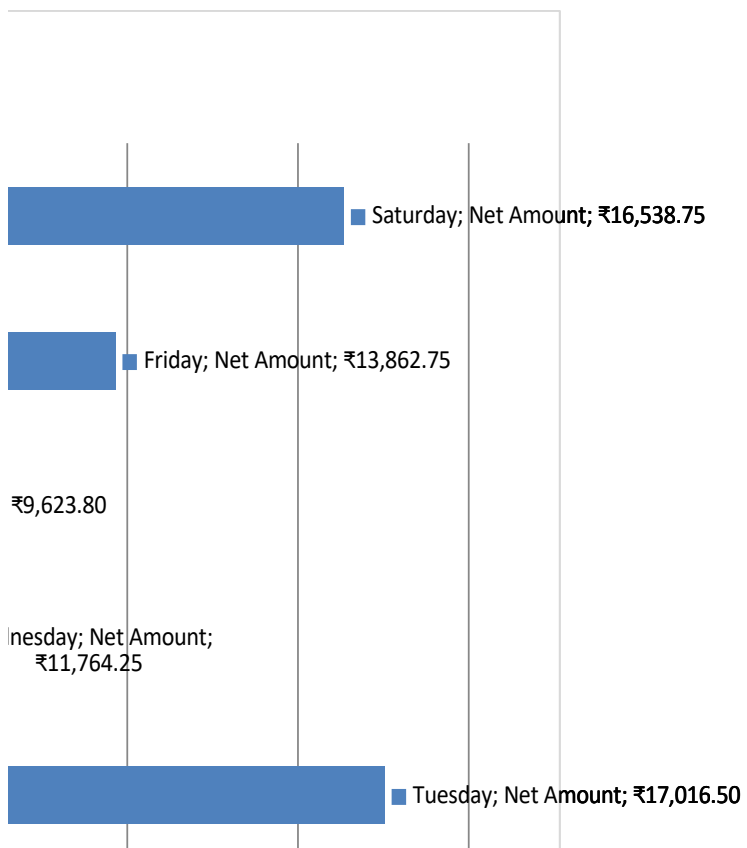
Weeks	Jul 2025
Week-1	9520
Week-2	20036
Week-3	21438
Week-4	18942.7
Week-5	12177.35
Week-6	0

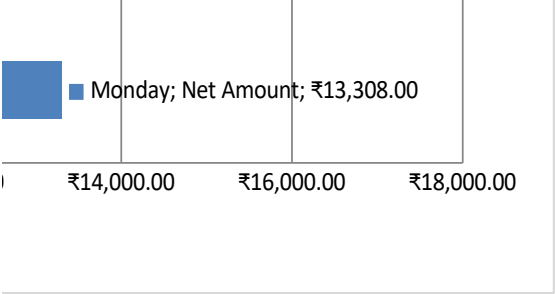
DAY COMPARISION

Days	Jul 2025
Monday	13308
Tuesday	17016.5
Wednesday	11764.25
Thursday	9623.8
Friday	13862.75
Saturday	16538.75



Week-5
₹12,177.35





Retention Rate	R.R wrt. Last Month
15.08%	55.93%

Jun 2025
64246.5
102
325
59
23
36
11.92%
42.37%

Jun 2025
0
15711.75
15734.75
16145.5
15901.5
753

Jun 2025
10635
15272.5
18199
6512.5
4178
9449.5

