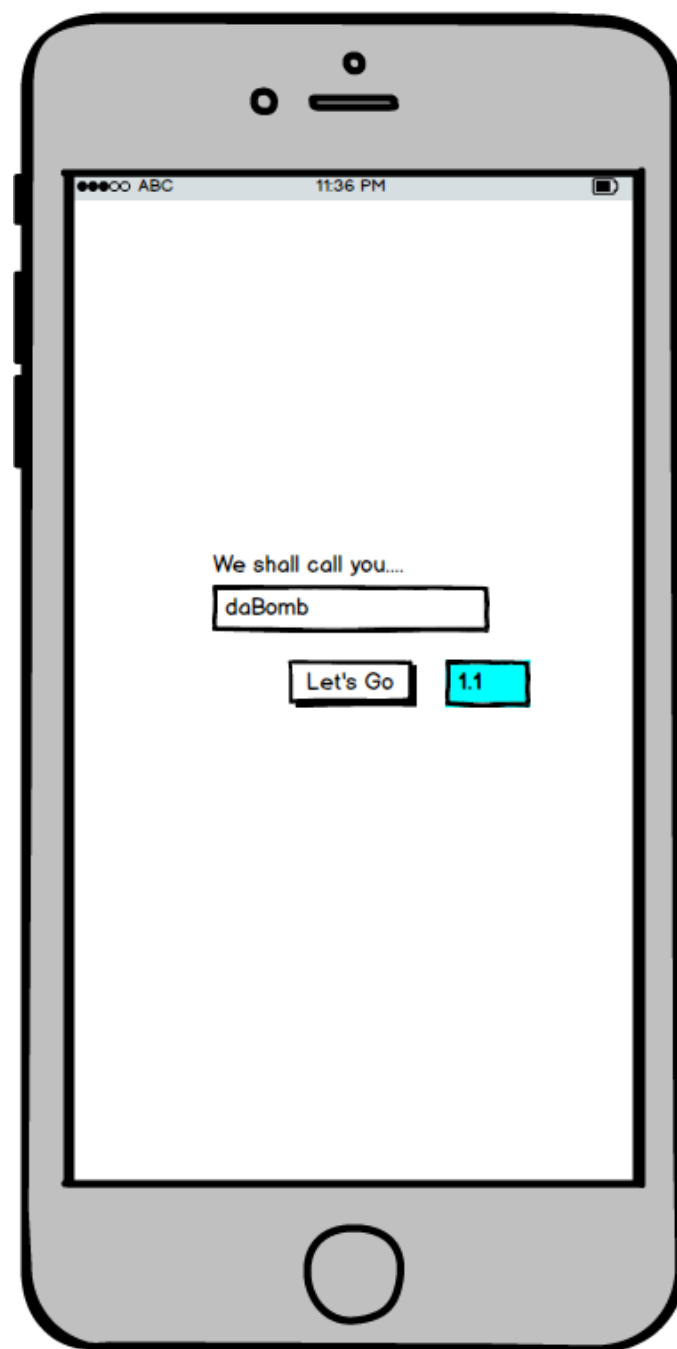


Screen 1. OOB



MVP
1.1 Upon launching the app, user can enter an alias and be placed in the nearby chat node

Extra
In the background should scroll the chat going on around them now

Screen 2. Chat List



MVP
2.1 First node in the chat list is user's current location, this node will always be here, the rest is optional
2.2 Indicate number of people currently in each node
2.3 Icon which will bring up
2.4 Switch to map view, zoomed out to 50 miles around user
2.5 User can also direct message other

Extra
Background image of each node should come from picture of landmark near by

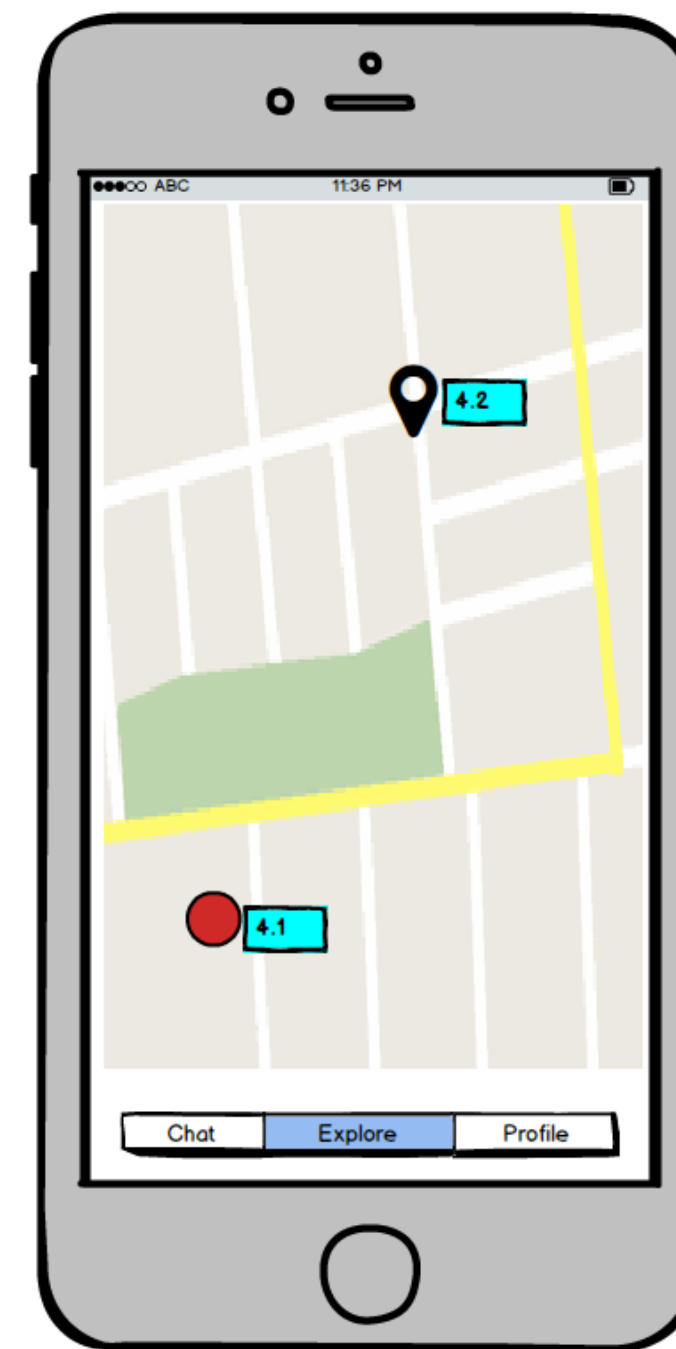
Screen 3. Chat Room



MVP
3.1 User Avatar, Nick name, Message time, message Indicator if user is a "visitor".
Clicking on avatar should take you to user's profile
3.2 Message will support image, emoji, sticker
3.3 Button will bring up camera, with latest picture overlay (see whatsapp)
3.4 Emoji, sticker

Extra

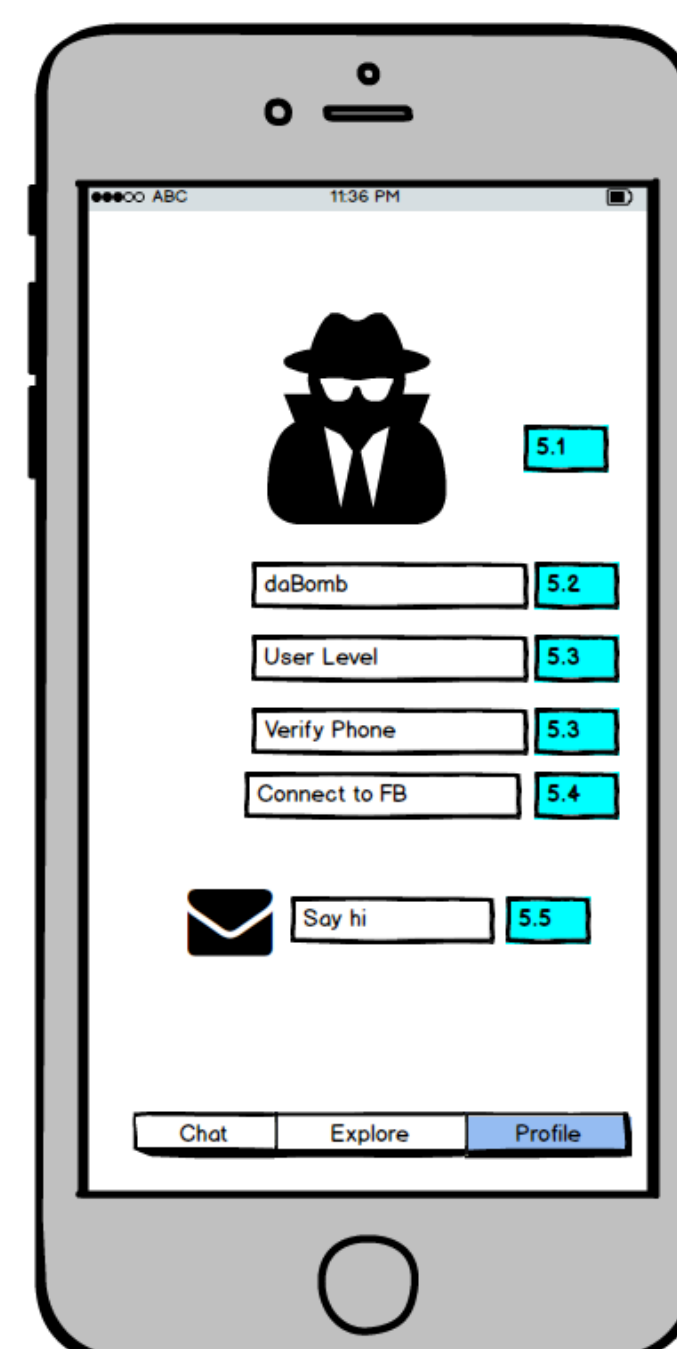
Screen 4. Explore



MVP
4.1 Indicate user's current location
4.2 Indicate node, number of current user in the node

Extra
"Heat" indicator to show how much action is in each node

Screen 5. Profile



MVP
5.1 Avatar, clicking it would bring up camera + photo selector
5.3 Verify phone number by OTP
5.4 Connect to social networking
5.5 Send direct message to other user (see 2.5)

Extra
5.2 User level (like Waze), they gain exp and level up for action taken: verify account, connect social networking, visit node