

Credit Card Customer

Q4

Q3

Q2

Q1

Week_Start_Date

All

Revenue

55M

Total Income

576M

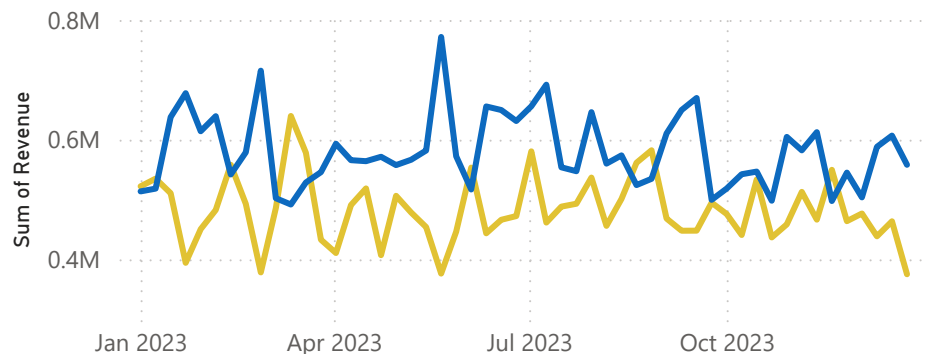
Total Interest

8M

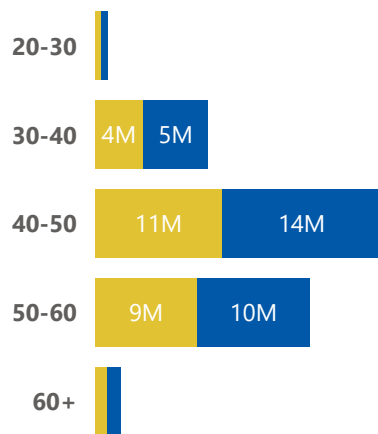
CSAT

3.19

Sum of Revenue by Year, Month, Day and Gender



Revenue by Age Group



M

30M

F

25M

Silver

Blue

Gold

Platinum

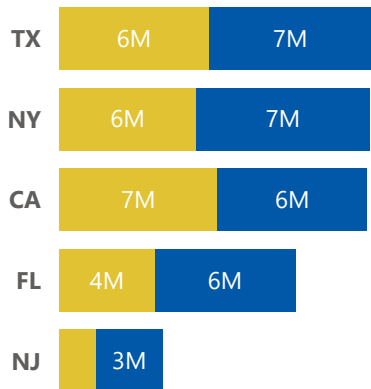
Swipe

Online

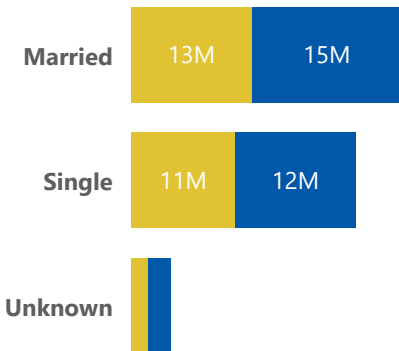
Chip

Customer_Job	Sum of Revenue	Sum of Interest_Earned	Sum of Income
Blue-collar	6904279	952801	72262158
Businessman	17387832	2539390	186959919
Govt	8111701	1160016	88773989
Retirees	4535184	630359	48675030
Selfemployed	8261758	1119742	75313288
White-collar	10114656	1441074	103930055
Total	55315410	7843382	575914439

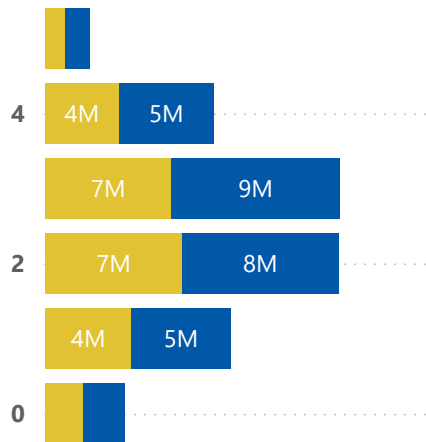
Top 5 States by Revenue



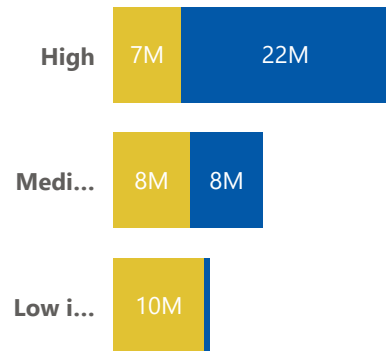
Revenue by Marital Status



Dependent in Family



Revenue by Income



Revenue by Education level

