

Credit Card Transaction Report

Q4

Q3

Q2

Q1

Week_Start_Date

All

F

M

Gold

Silver

Blue

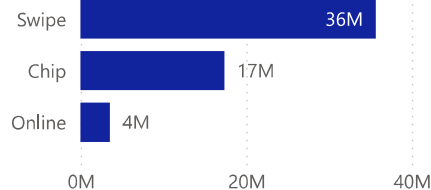
Platinum

Low

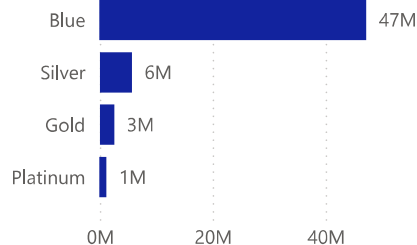
Med

High

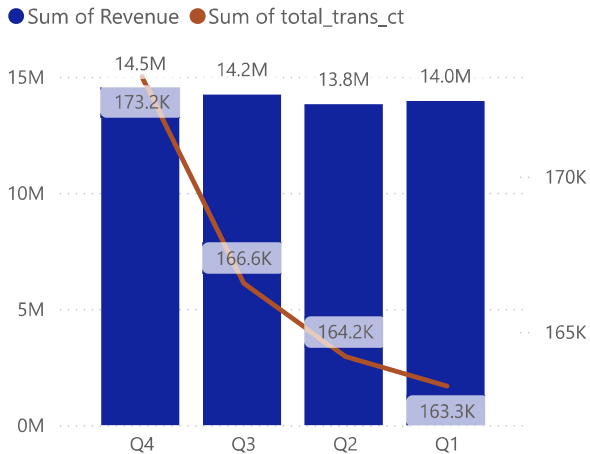
Revenue by Used Chip



Revenue by Card Category



QTR Revenue and total trans count



Trans_Count

667K

Amount

46M

Total Interest

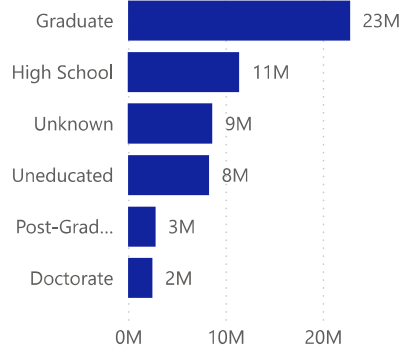
8M

Revenue

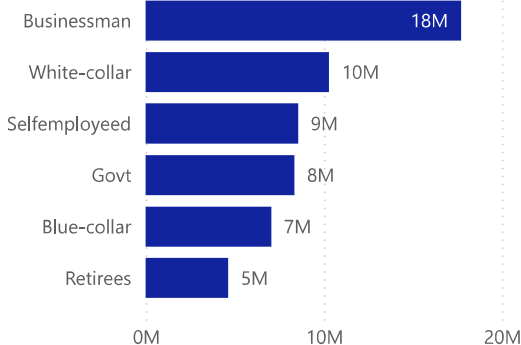
57M

card_category	Sum of Revenue	Sum of total_trans_amt	Sum of interest_earned
Blue	47188612	37840749	6614173
Gold	2533682	2091362	384755
Platinum	1135608	953314	161629
Silver	5659109	4647596	821923
Total	56517011	45533021	7982480

Revenue by Education_level



Revenue by Customer Job



Revenue by Expenditure_type

