



BANK LOAN REPORT | SUMMARY

Overview

Details

Applications

State

Multiple selectio... ▾

Grade

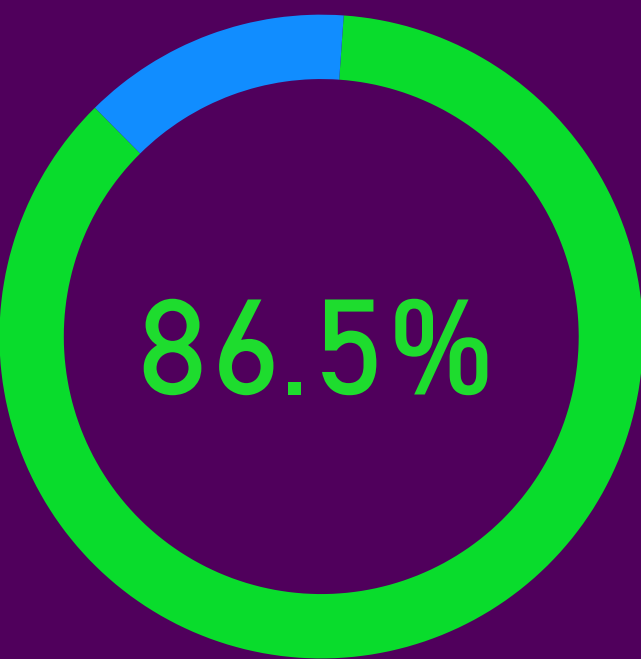
All ▾

Purpose

All ▾

Total Loan Application		Total Funded Amount		Total Amount Received		Average Interest Rate		Average DTI	
30.4K		\$343.1M		\$373.6M		12.02%		13.4%	
MTD	MOM	MTD	MOM	MTD	MOM	MTD	MOM	MTD	MOM
3.4K	4.1%	\$41.8M	9.7%	45.1M	4.1%	12.4%	3.8%	14%	3.0%

GOOD LOAN APPLICATIONS



86.5%

Good Loan Count

26.3K

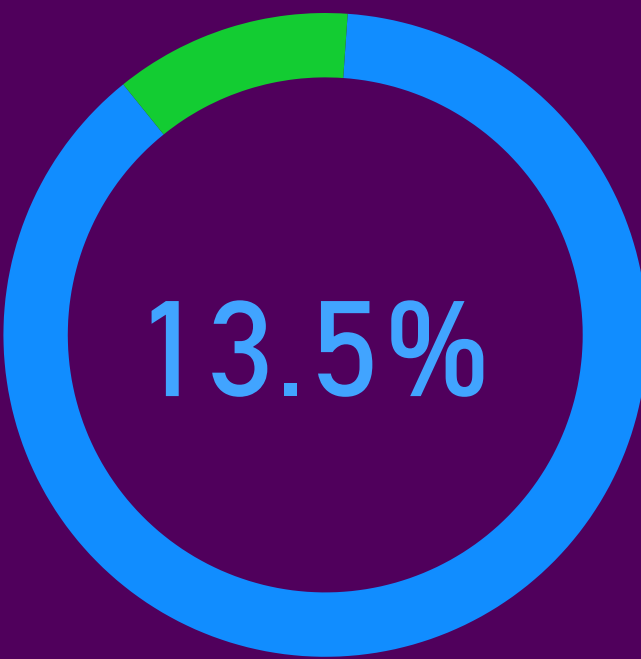
Good Loan Amount Recived

\$344.8M

Good loan Funded Amount

\$292.7M

BAD LOAN APPLICATIONS



13.5%

Bad Loan Count

4.1K

Bad Loan Amount Received

\$28.9M

Bad Loan Funded Amount

\$50.4M

LOAN STATUS							
Loan Status	Total Loan Applications	Total Funded Amount	Total Amount Received	MTD Funded Amount	MTD Amount Received	Avg Interest Rate	Avg DTI
Fully Paid	25392	\$277,018,050	\$324,587,391	\$31,861,350	36978440	11.61%	13.27%
Charged Off	4114	\$50,380,900	\$28,866,615	\$6,604,850	4006133	13.89%	14.13%
Current	911	\$15,718,775	\$20,181,435	\$3,288,975	4125559	15.14%	14.74%
Grand Total	30417	\$343,117,725	\$373,635,441	\$41,755,175	45110132	12.02%	13.43%

BANK LOAN REPORT | OVERVIEW



- Summary
- Applications
- Details

Parameter

Total Funded A...

State

Multiple selectio...

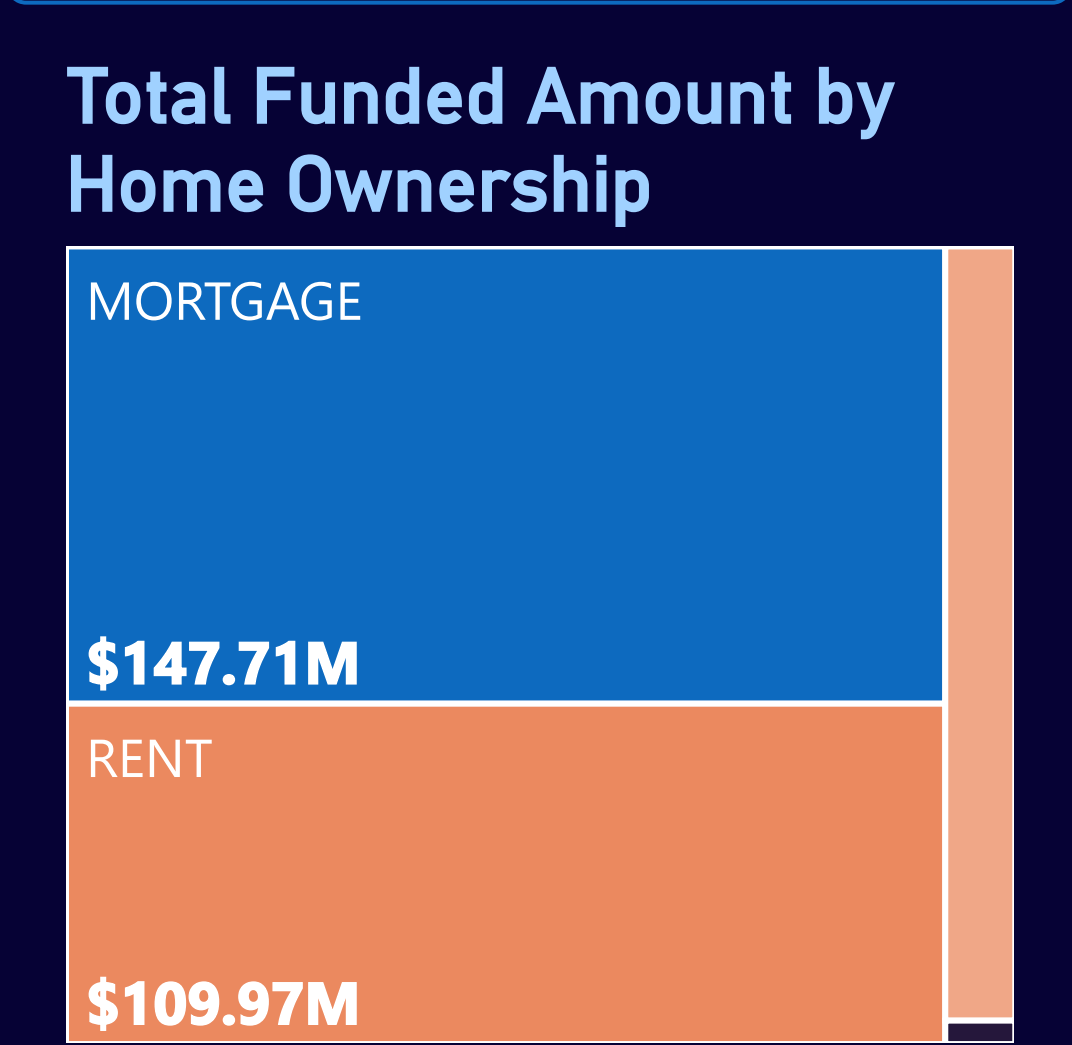
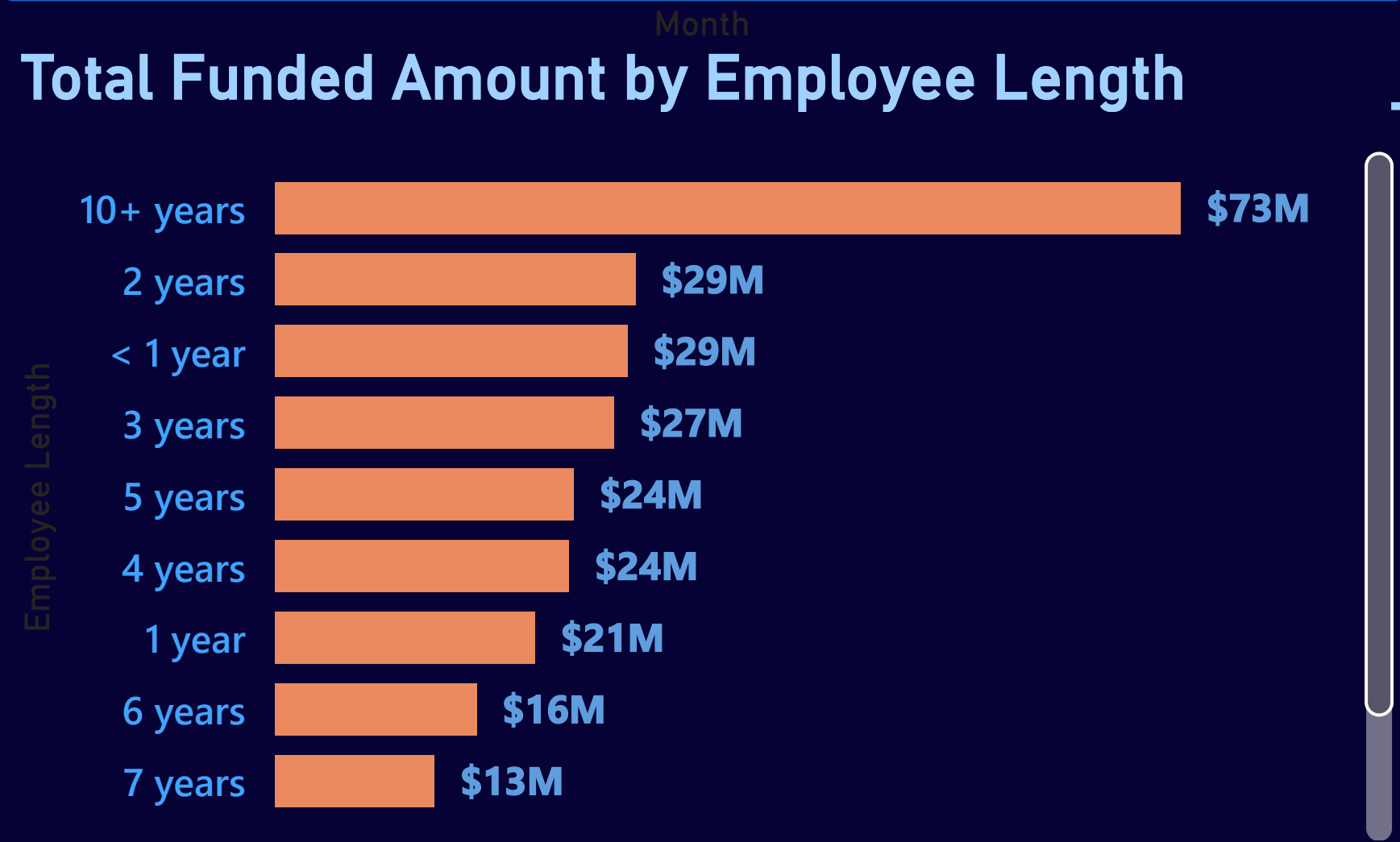
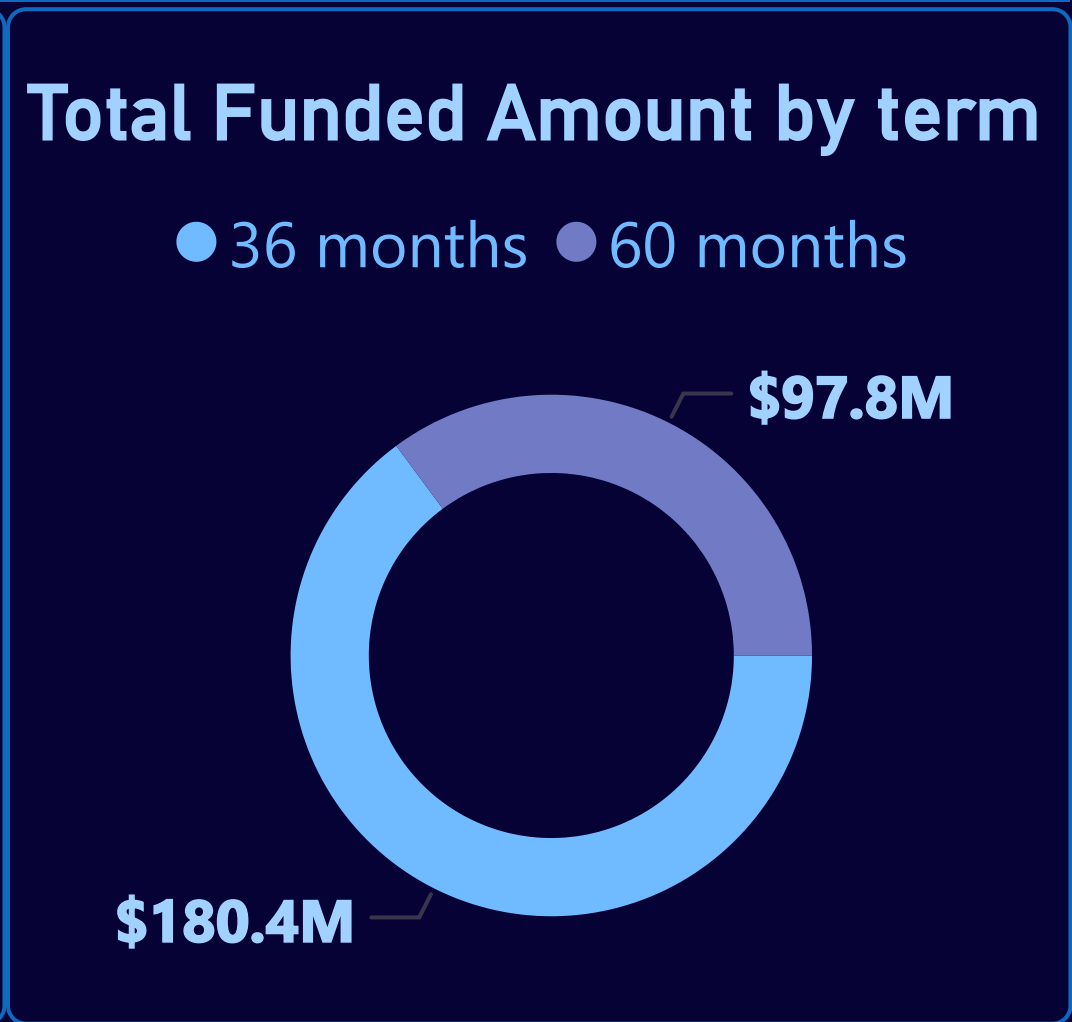
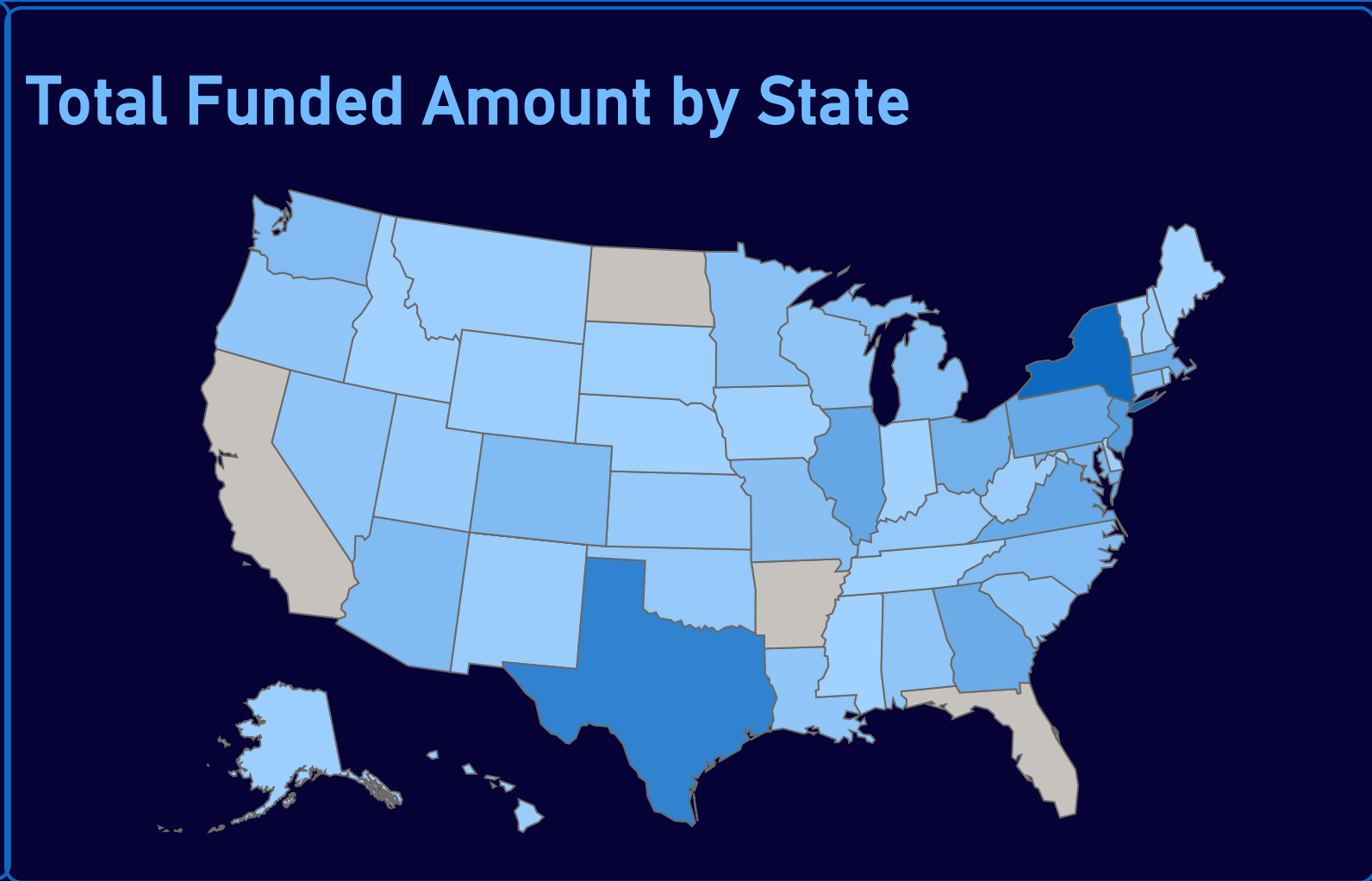
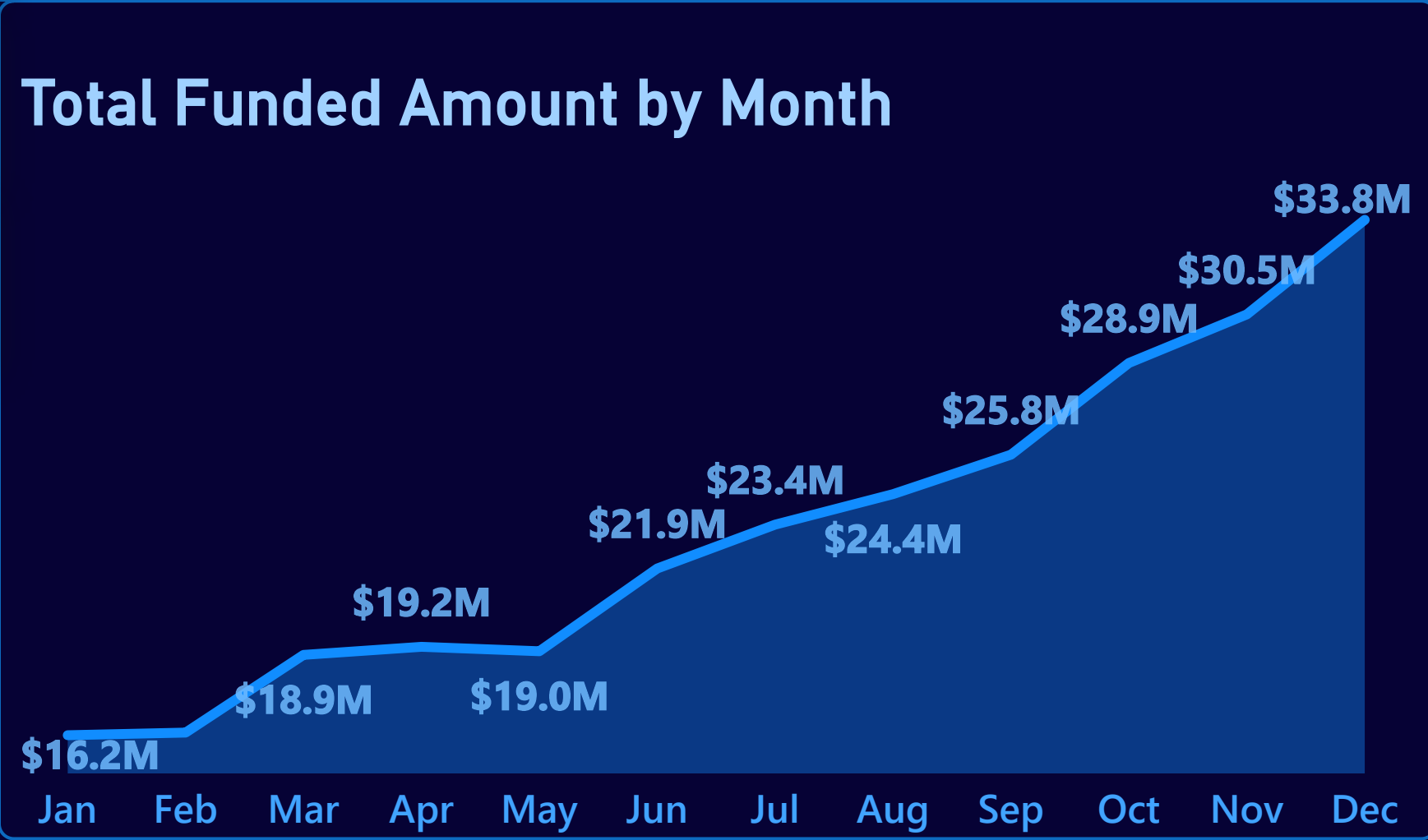
Grade

All

Good vs Bad Loan

Good Loan

Total Loan Application		Total Funded Amount		Total Amount Received		Average Interest Rate		Average DTI	
24.9K		\$278.2M		\$327.8M		11.75%		13.3%	
MTD	MOM	MTD	MOM	MTD	MOM	MTD	MOM	MTD	MOM
2.7K	3.9%	\$33.8M	10.6%	39.5M	3.9%	12.0%	4.3%	14%	3.5%





BANK LOAN REPORT | DETAILS

Total Loan Application		Total Funded Amount		Total Amount Received		Average Interest Rate		Average DTI	
54		\$504.1K		\$0.5M		11.22%		13.5%	
MTD	MOM	MTD	MOM	MTD	MOM	MTD	MOM	MTD	MOM
0.0K	16.7%	\$0.1M	17.7%	0.1M	16.7%	11.4%	-1.5%	18%	4.0%

id	purpose	home_ownership	grade	sub_grade	issue_date	Total Funded Amount	Sum of int_rate	Sum of installment	Sum of loan_amount
216181	other	MORTGAGE	A	A3	08 January 2021	\$10,000	0.08	312.22	1000
237549	home improvement	MORTGAGE	A	A3	08 January 2021	\$4,000	0.08	124.89	400
647641	Debt consolidation	MORTGAGE	C	C2	11 January 2021	\$7,000	0.13	234.55	700
484085	credit card	MORTGAGE	B	B4	10 February 2021	\$10,800	0.11	353.54	1080
488033	Debt consolidation	RENT	C	C5	10 February 2021	\$9,250	0.14	317.13	925
664737	major purchase	MORTGAGE	A	A5	11 February 2021	\$2,600	0.08	81.07	260
670689	credit card	RENT	E	E2	11 February 2021	\$8,075	0.17	199.69	807
675963	credit card	MORTGAGE	C	C1	11 February 2021	\$8,000	0.13	180.72	800
679178	Debt consolidation	MORTGAGE	A	A4	11 February 2021	\$7,500	0.07	232.58	750
488138	Debt consolidation	RENT	B	B1	10 March 2021	\$13,200	0.10	425.18	1320
496031	major purchase	MORTGAGE	C	C1	10 March 2021	\$10,000	0.13	335.67	1000
700409	Debt consolidation	MORTGAGE	D	D3	11 March 2021	\$9,600	0.15	229.80	960
501084	small business	MORTGAGE	B	B1	10 April 2021	\$10,000	0.10	322.11	1000
721975	home improvement	RENT	B	B4	11 April 2021	\$11,000	0.11	237.75	1100
727293	small business	RENT	D	D3	11 April 2021	\$15,000	0.15	522.04	1500
398197	Debt consolidation	RENT	C	C3	09 May 2021	\$14,500	0.13	317.44	1450
Grand Total						\$504,100	6.06	14,798.57	50410

> Summary

> Overview

Applications >

Measure

Total Loan Appli... ▾

State

VT ▾

Grade

All ▾

Good vs Bad Loan

All ▾



BANK LOAN REPORT | APPLICATIONS

- Summary
- Details
- Overview

Measure

Total Amount Re... ▾

State

All ▾

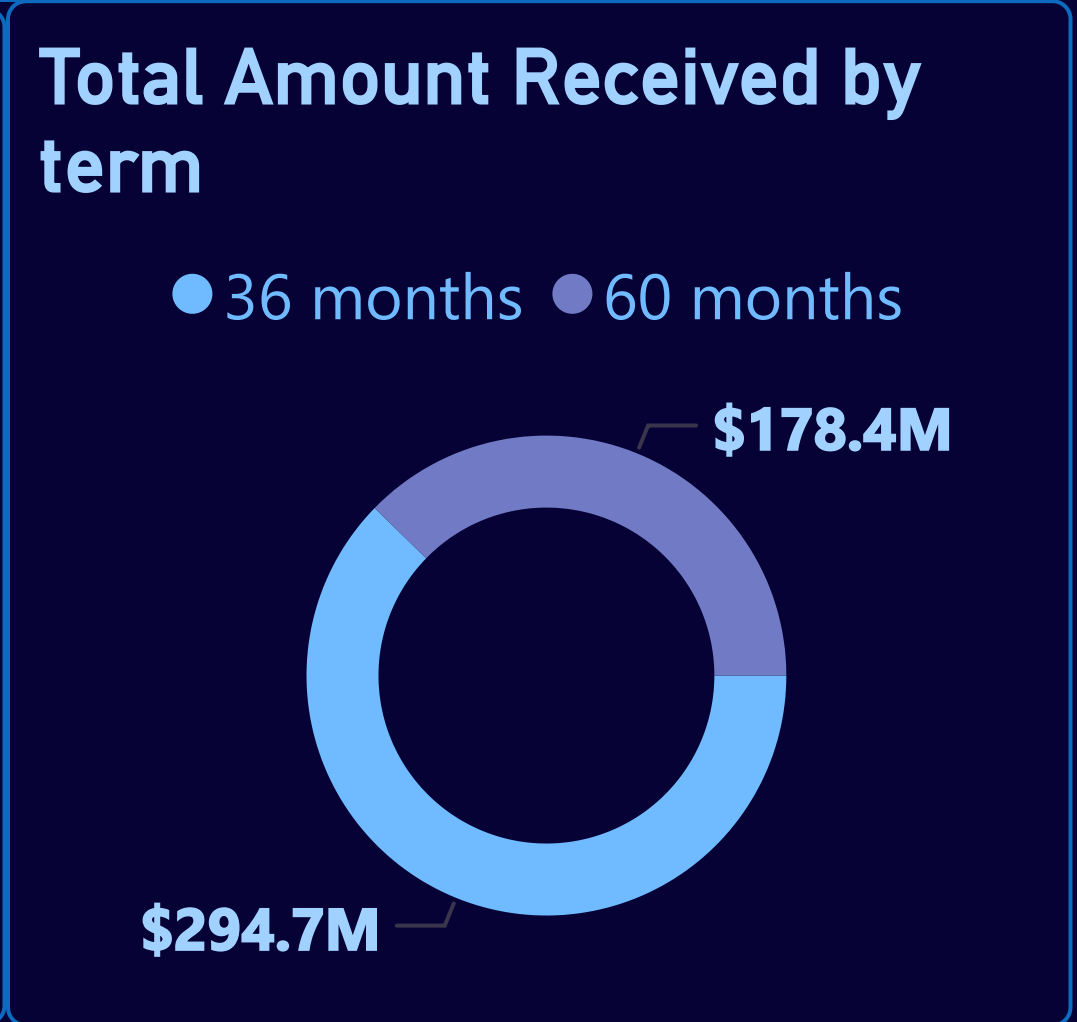
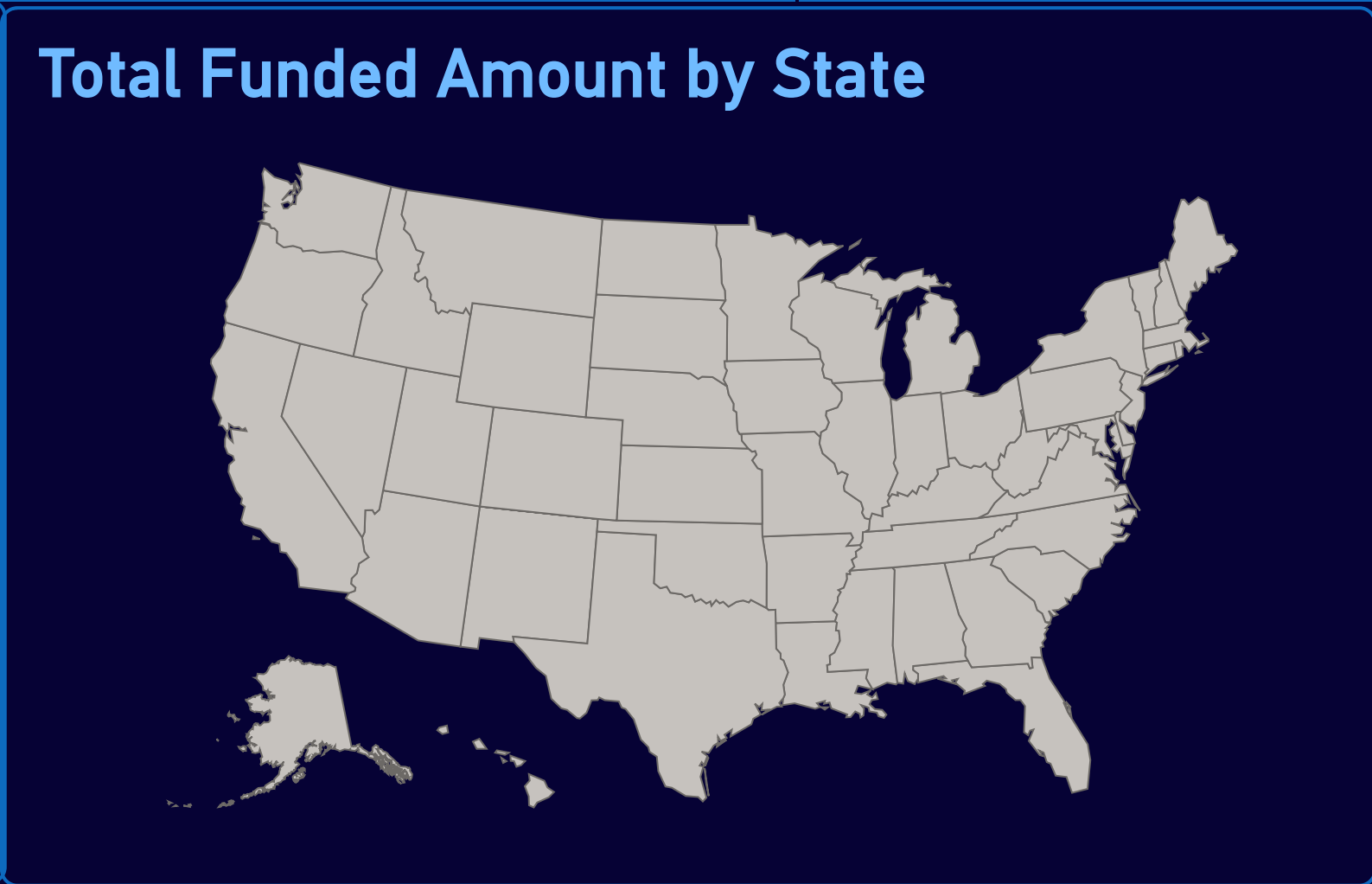
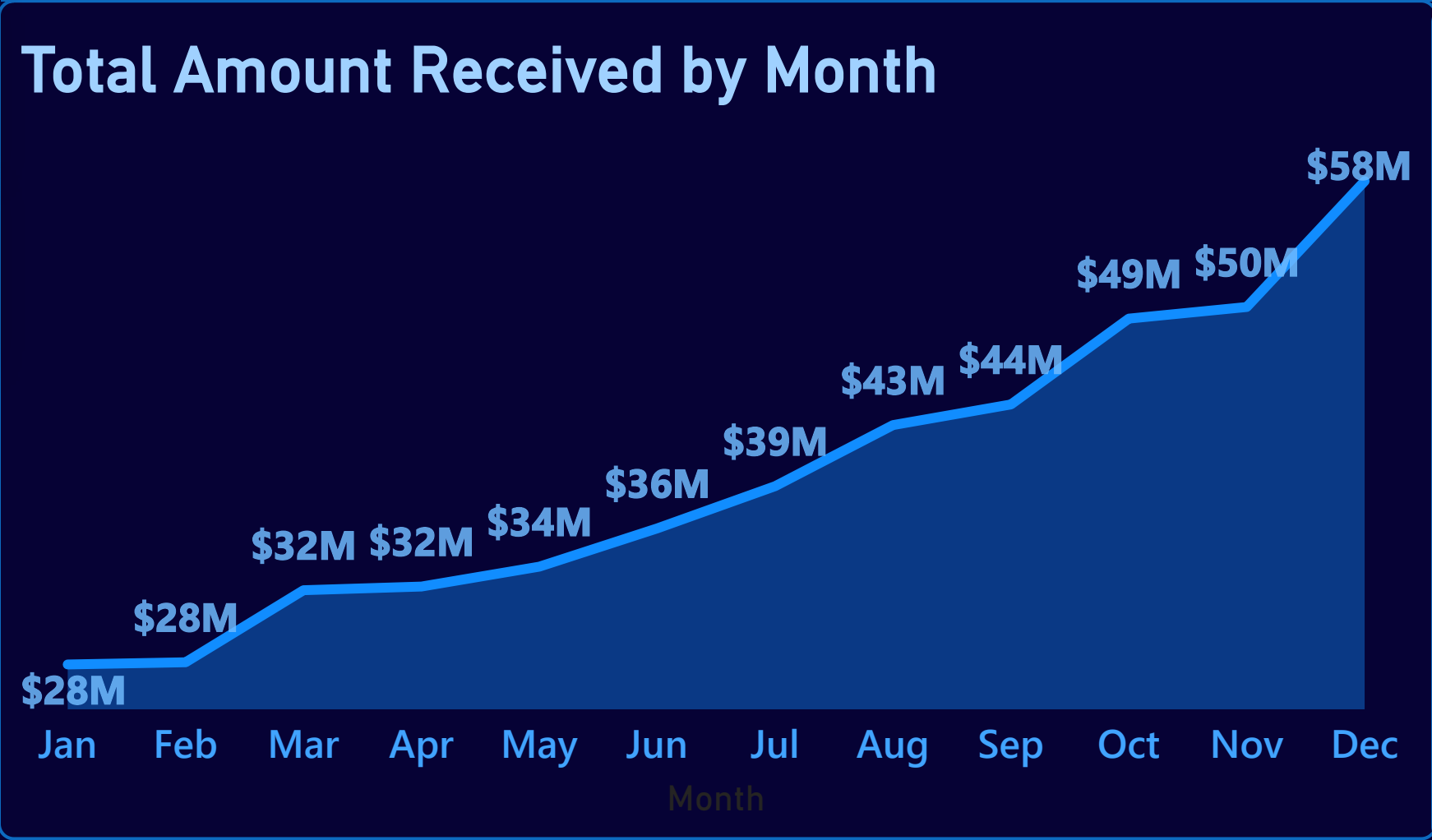
Grade

All ▾

Good vs Bad Loan

All ▾

Total Loan Application		Total Funded Amount		Total Amount Received		Average Interest Rate		Average DTI	
38.6K		\$435.8M		\$473.1M		12.05%		13.3%	
MTD	MOM	MTD	MOM	MTD	MOM	MTD	MOM	MTD	MOM
4.3K	6.9%	\$54.0M	13.0%	58.1M	6.9%	12.4%	3.5%	14%	2.7%



Month to Date Average Interest Rate by State

ME	9.33%
SC	10.77%
MI	10.92%
LA	10.98%
KY	11.02%
WV	11.06%
AR	11.10%
SD	11.33%
WY	11.39%
OR	11.40%

Month to Date Average Interest Rate