



WatchTrace

Daily Visitor Report - watchtrace.app



Summary

- Date: 9/2/2025
- Total Visits: 5
- Top Pages: [Homepage \(/\)](#)
- Avg Time Spent: 37 sec (median: 31 sec)
- Bounce Rate: 40%



Insights

- **Limited sample**
Insights are based on 5 visits. Treat conclusions as directional.
- Engagement is low. Try improving page content.
- Bounce rate is within normal range.
- High direct traffic suggests strong brand recognition or returning visitors.

- **Day-over-Day Summary**




- **Visitors:** 5 **+150%** compared to yesterday
- **Avg Time Spent:** 37 sec **-21 min 53 sec**
- **Bounce Rate:** 40% **+40%** (needs attention)
- **Traffic Source:** Direct (consistent)






Traffic Sources

1. Direct 5 (100%)

Visitors by Country


1.  India  3 (60%)
2.  JP  1 (20%)
3.  NL  1 (20%)


Visitors by Local Region

1. Rajasthan (India)  3 (60%)
2. Tokyo (JP)  1 (20%)
3. North Holland (NL)  1 (20%)


Top Visitors by Time Spent

Visitor #1


 IP Address: 103.78.181.xxx


 Country: IN

 Region: Rajasthan

 Time Spent: 1 min 57 sec

Visitor #2


 IP Address: 169.150.218.xxx


 Country: NL

 Region: North Holland

 Time Spent: 53 sec

Visitor #3

 IP Address: 149.88.103.xxx

 Country: JP

 Region: Tokyo

 Time Spent: 17 sec