

How to Enter a Zoom Meeting

- Joining
- Muting Yourself
- Turning off Video

Step 1 - Accept the Invitation

< Gmail

Edit



Inbox

Search

★ Ted Parkinson 5:07 PM
Zoom meeting
Join Zoom Meeting <https://us04web.zoom.us/j/5701078354?pwd=Q0FtUWJ1dGNkc0NtME5TS...>



★ Ted Parkinson
To: Ted Parkinson >

5:07 PM

Zoom meeting

Join Zoom Meeting

<https://us04web.zoom.us/j/5701078354?pwd=Q0FtUWJ1dGNkc0NtME5TSFZZT2ZnZz09>

Meeting ID: 570 107 8354

Passcode: 7T3wwz

TAP the link to join the Zoom meeting.

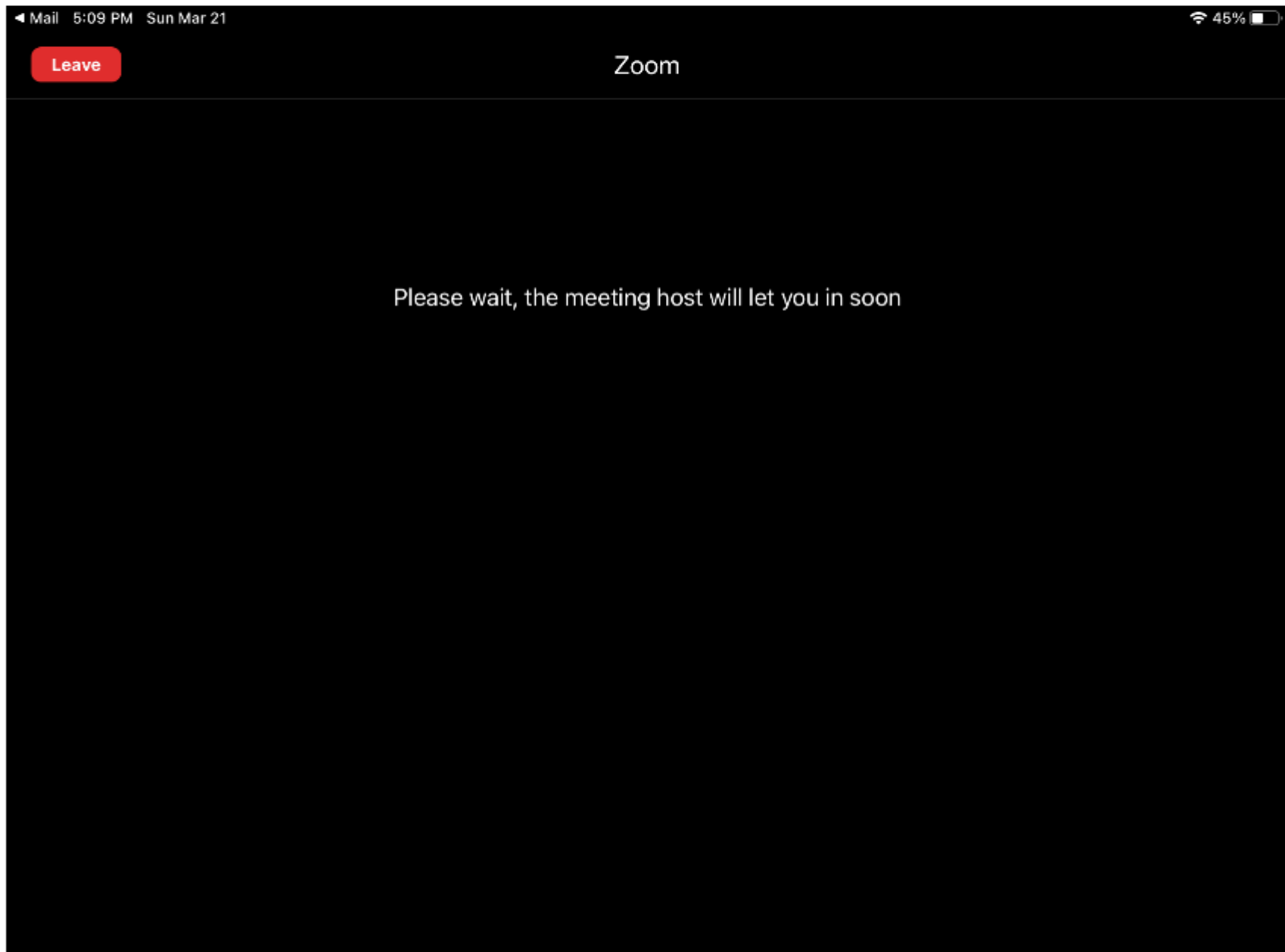


Updated Just Now
6,421 Unread



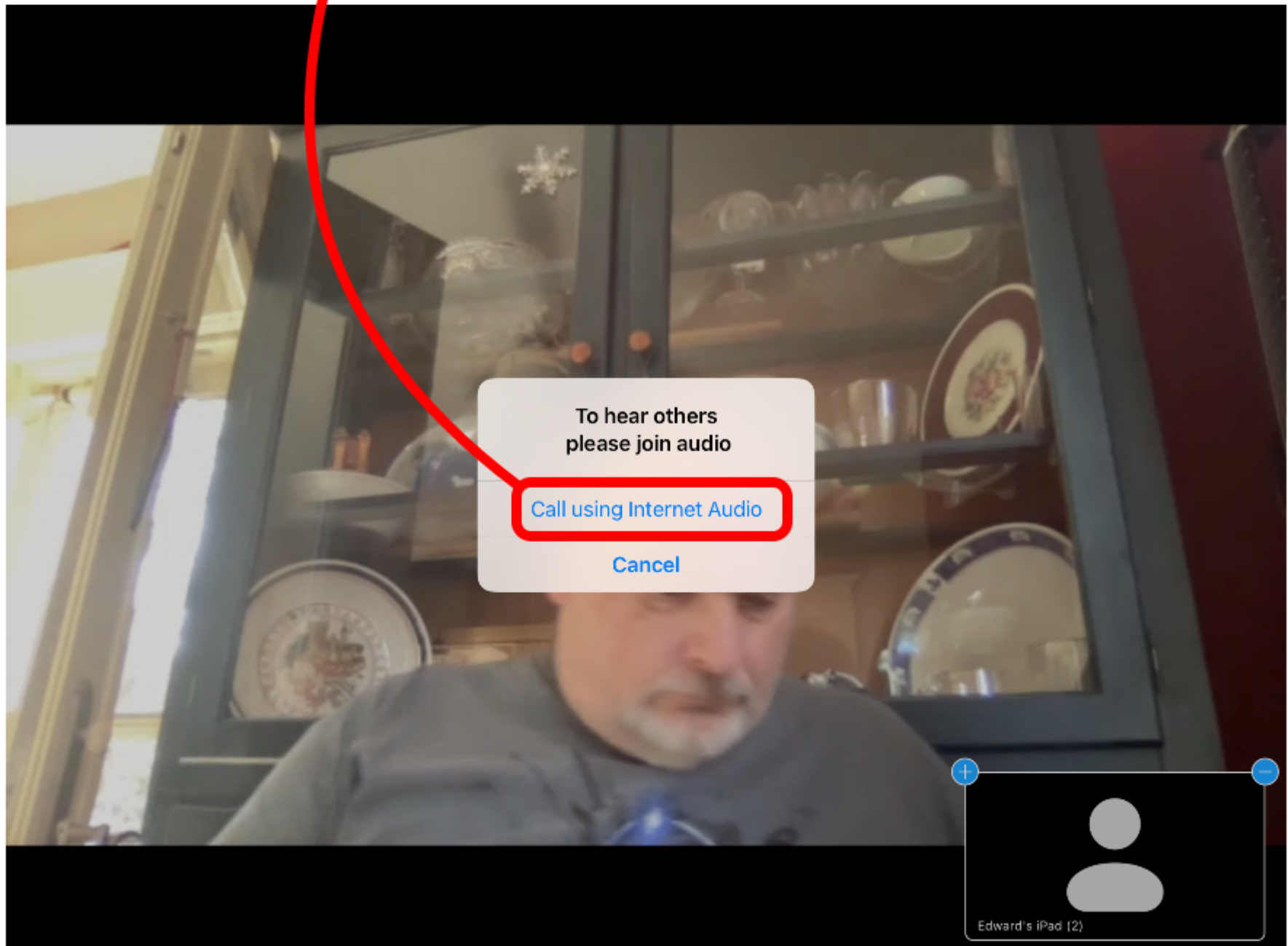
Step 2 - Wait to Enter the Room

The meeting host will let you into the room.



Step 3 - Turn on Audio

TAP "Call using Internet Audio" to hear people talking.

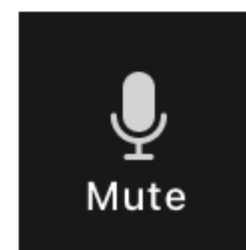


Step 4 - Turn off Microphone and Video

By default, the screen does not show controls.

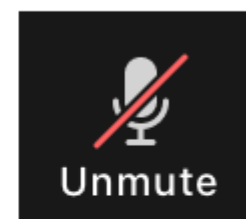
TAP the screen to show them.

At the top right, you should see a microphone icon.



TAP the microphone icon to mute yourself.

The icon should have a red line through it.



There is a camera icon next to the microphone.

TAP the camera to turn off your video.

The icon should have a red line through it.

