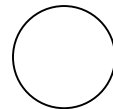
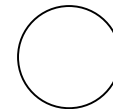



HT
FUSE



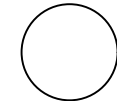
MAINS
FUSE



A.C. MAINS



FULL



POWER

HALF



A



B

COM



BIAS CHECK



C



D

SPEAKER



MAIN



EXTENSION

EFFECTS
LOOP



100W MODEL
MAINS FUSE 240V 3A, 120V 4A
HT FUSE 1A SLOW-BLOW

50W MODEL
MAINS FUSE 240V 2A, 120V 3A
HT FUSE 0.5A SLOW-BLOW

IMPEDANCE
SELECTION

MODEL: FAIRFIELD COUNTY SIGNATURE
SERIAL NO.