

# blinkit

India's Last Minute App

## FILTER PANEL

Outlet Location Type

All

Outlet Size

All

Item Type

All

\$1.20M

TOTAL SALES



141

AVG SALES



8523

NO OF ITEMS



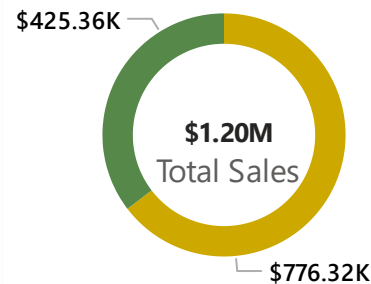
3.9

Avg Rating



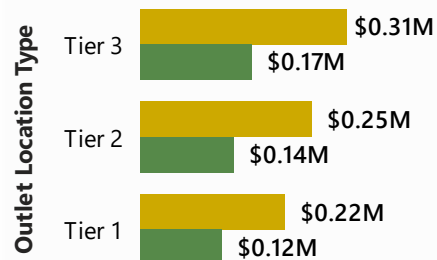
## FAT CONTENT

Low Fat Regular

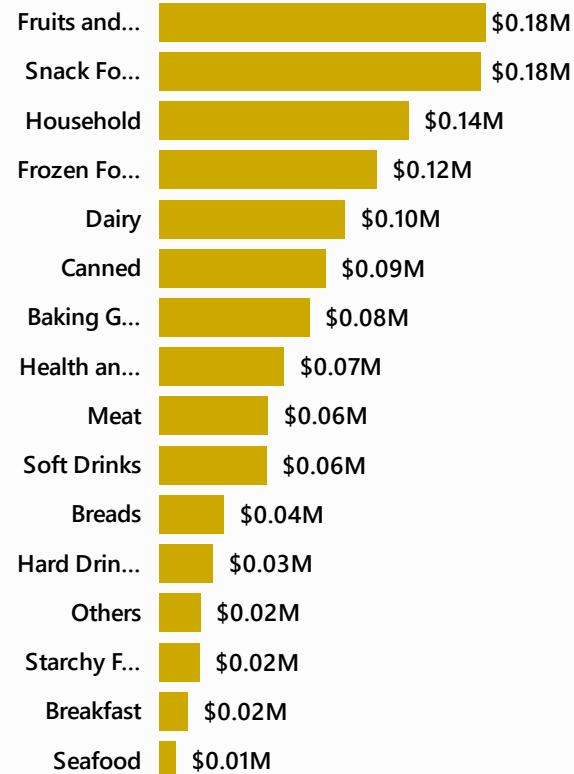


## FAT BY OUTLET

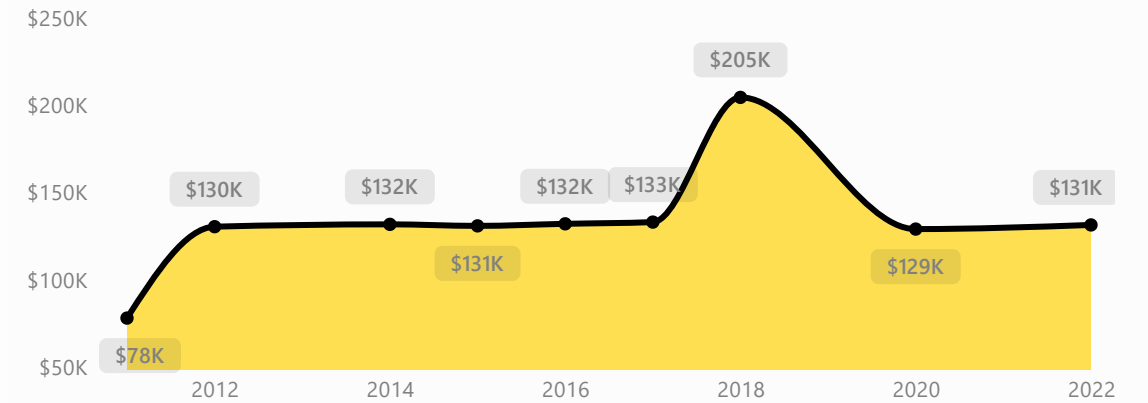
Low Fat Regular



## ITEM TYPE

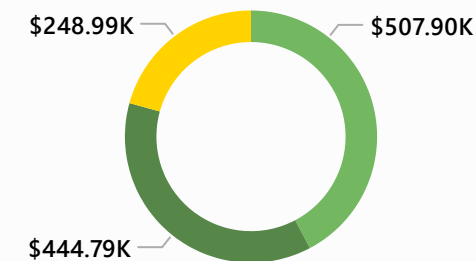


## OUTLET ESTABLISHMENT

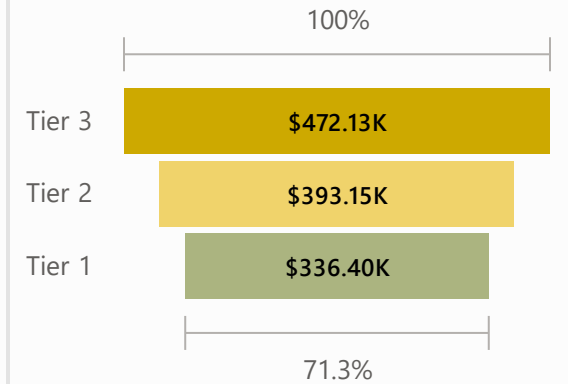


## OUTLET SIZE

Medium Small High



## OUTLET LOCATION



## OUTLET TYPE

Outlet Type	Total Sales	No of Items	Avg Sales	Avg Rating	Item Visibility
Grocery Store	\$151.94K	1083	140	4	113.57
Supermarket Type1	\$787.55K	5577	141	4	338.65
Supermarket Type2	\$131.48K	928	142	4	56.62
Supermarket Type3	\$130.71K	935	140	4	54.80