


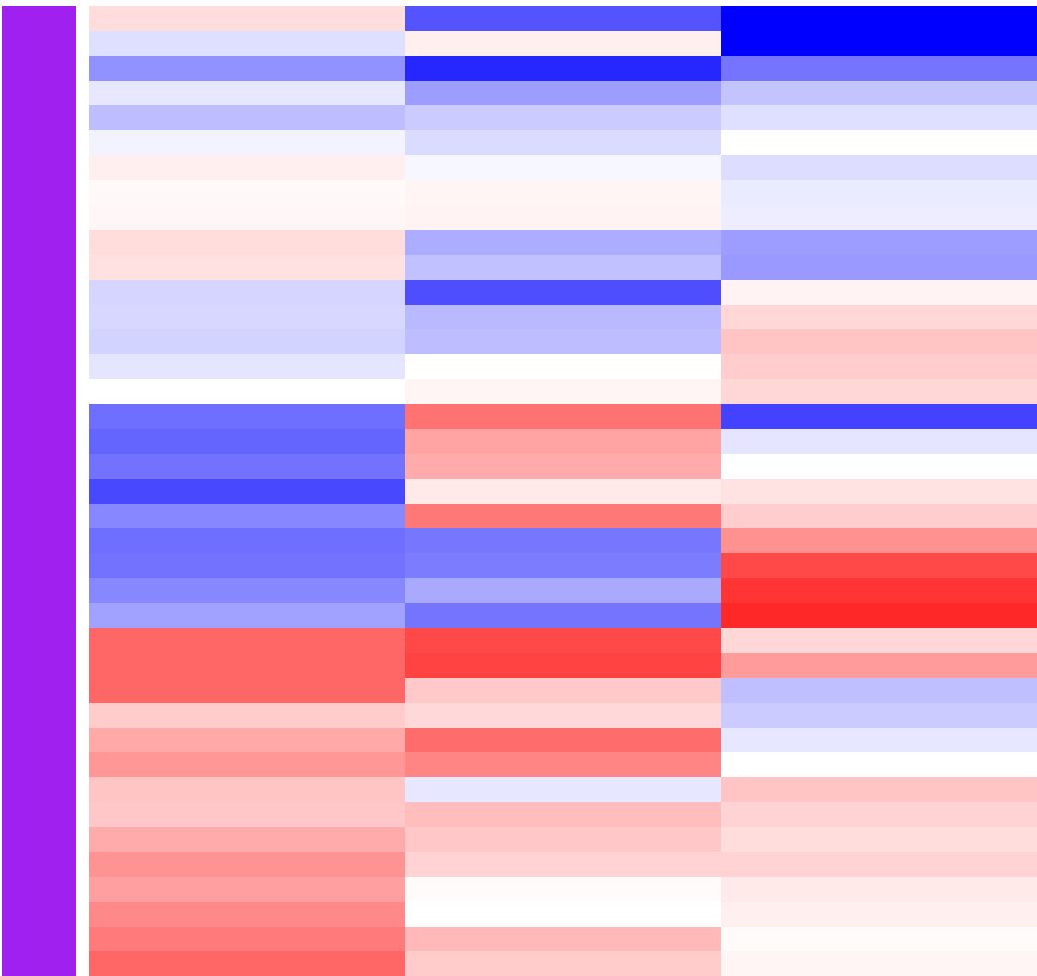
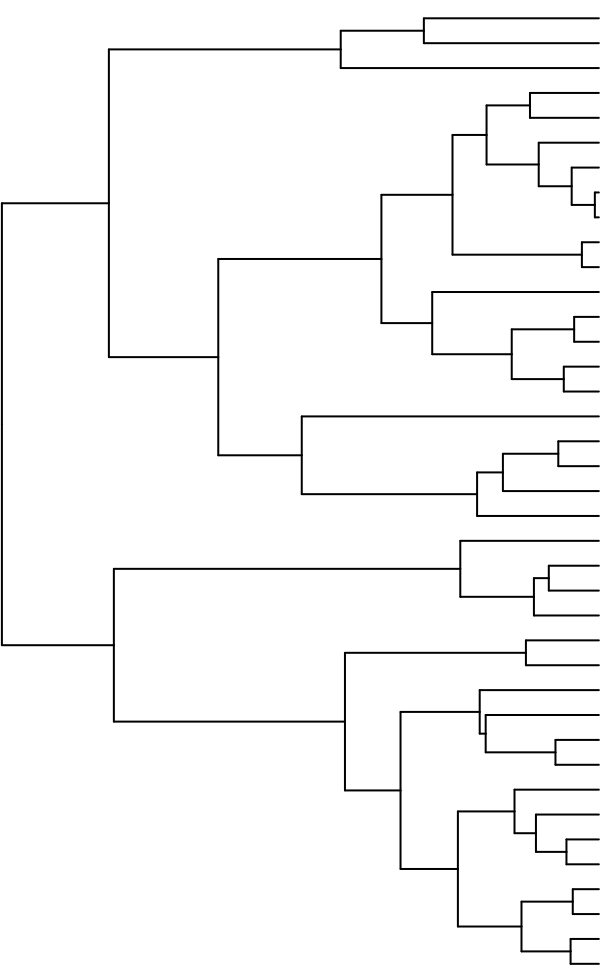
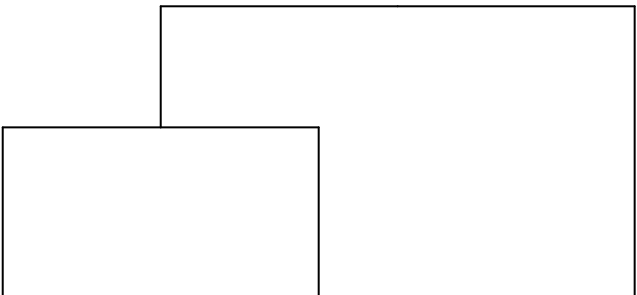
Color Key



-2      -1      0      1      2

Column Z-Score

PIPx Species Heat Map (T:N) (adenoma)



1088

75

37

40:7-PI  
40:8-PI  
40:6-PI  
40:5-PI  
38:6-PI  
38:2-PIP2  
40:4-PI  
36:4-PI  
38:3-PI  
40:3-PI  
36:1-PIP2  
36:1-PIP  
36:2-PIP2  
38:3-PIP2  
38:4-PIP2  
38:4-PI  
36:1-PIP3  
36:2-PIP3  
38:4-PIP3  
38:3-PIP3  
38:2-PIP3  
38:2-PIP  
38:3-PIP  
38:4-PIP  
36:2-PIP  
36:5-PI  
34:3-PI  
38:1-PI  
38:2-PI  
36:3-PI  
36:2-PI  
32:1-PI  
38:5-PI  
34:2-PI  
34:0-PI  
34:1-PI  
32:0-PI  
36:1-PI  
36:0-PI