


# Capstone Project

## HOTEL BOOKING ANALYSIS



Dileep Rawat  
Dr. Raj Kumar  
Prachi Jadhav  
Shubham Tiwari

Everyone wants to own a successful business and in hospitality business every hotel owner thinks to own a hotel which is running with full capacity & getting huge revenue.

Here in this project we have analyzed a data related to Hotel Booking and pointed out some factors which may help the owners to increase the booking. The data set contains booking information for a city hotel and a resort hotel, and includes information such as when the booking was made, length of stay, the number of adults, children, and/or babies, and the number of available parking spaces, among other things. Also there are other important information that we have figured out by analyzing this data.

Through our analysis we have tried our best to provide all possible conclusions which may help the hotelier to increase their revenue. There are various possible reasons of getting less revenue for a particular hotel viz. Hotel facilities, Hotel location, Service, Rate and others.

## Table of Contents:

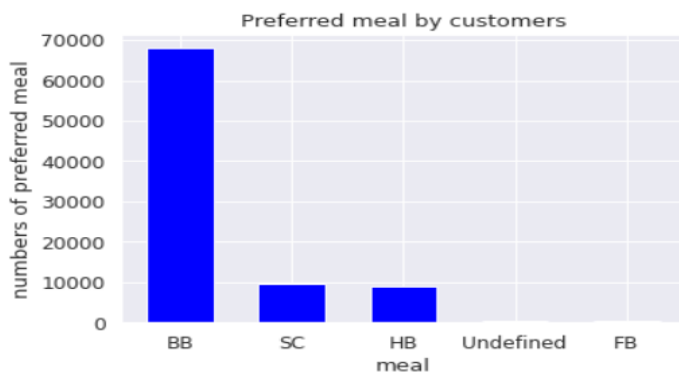
- Data Provided
- Exploratory Data Analysis
- Tools & Libraries
- Challenges Faced
- Conclusions

## Exploratory Data Analysis

We have tried to analyse the following statements under the mentioned category.

### 1. Univariate Analysis

I. What is the most preferred meal by customers?

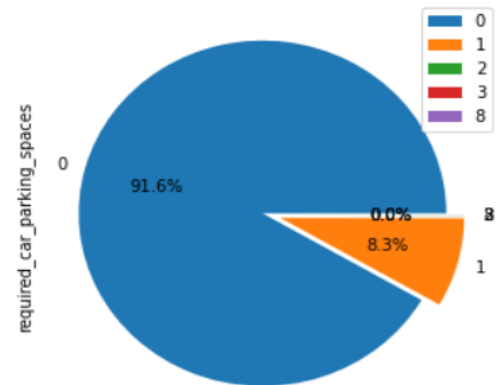


Most preferred Meal type is BB viz. Bed & Breakfast

Also, HB-Half Board and SC-Self Catering are equally preferred.

ii. What is the percentage distribution of required car parking spaces?

Percentage distribution of required\_car\_parking\_spaces



As it shows that only 8.3% guests which checked in at the hotel so having less parking space or no space will not affect much on the revenue but Car Parking could be used as a perk to allure customers.

iii. What is the percentage of booking changes made by the customer?

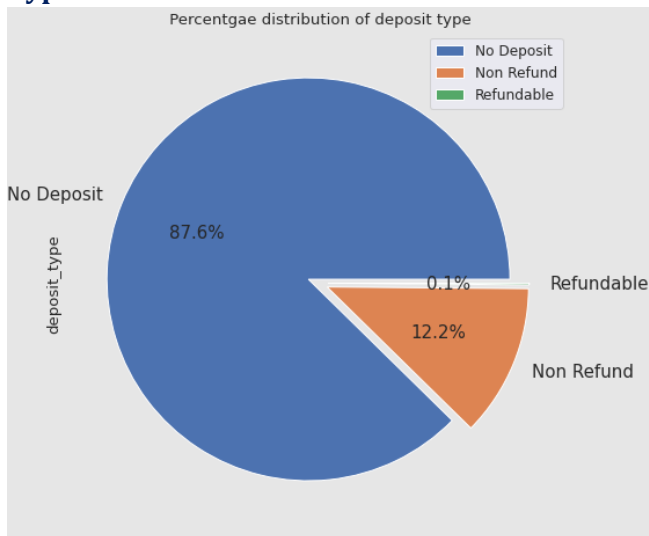


Analysis from above graph. Almost 80% of the bookings were not changed by guests.

0= 0 changes made in the booking

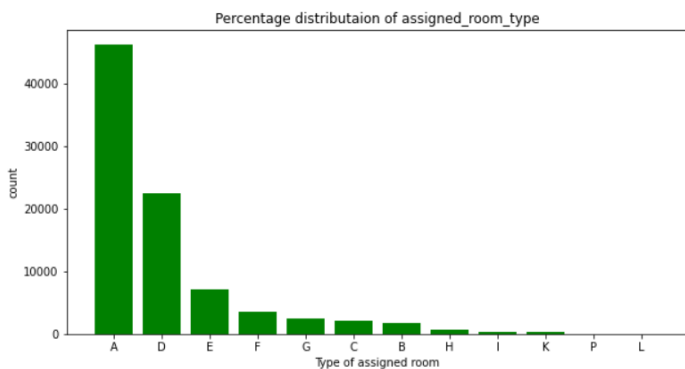
1= 1 changes made in the booking

#### iv. What is Percentage distribution of Deposit type?



The above graph show that the most preferred booking type by the customers is No Deposit type. As No deposit type is quite risky so there is need to increase other booking type as refundable type is least so there is need to focus on that to increase assured booking.

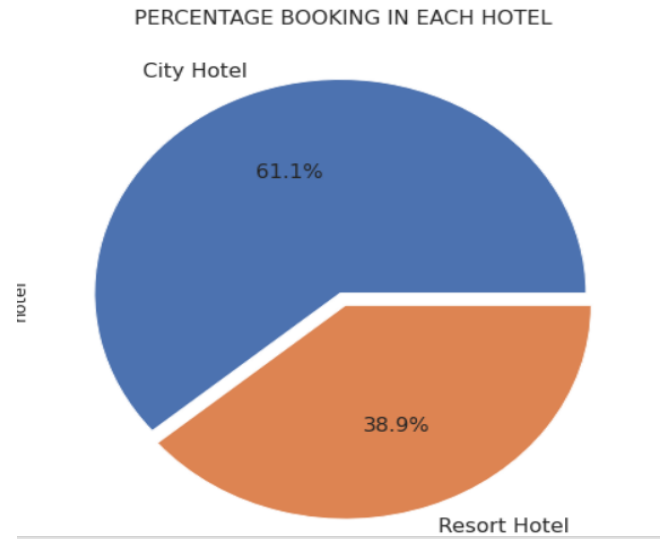
#### v. Which is the most preferred room type by the customers?



Room Type A is the most preferred there may be factors related to budget or no. of rooms. But this is playing a major role in getting most of the bookings.

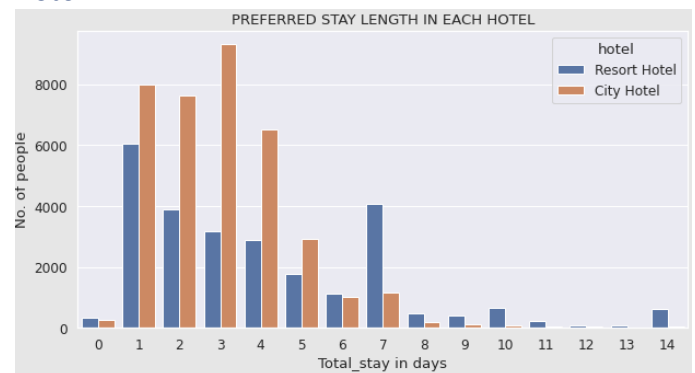
## 2. Hotel wise Analysis

#### i. Which type of hotel is mostly preferred by the guests?



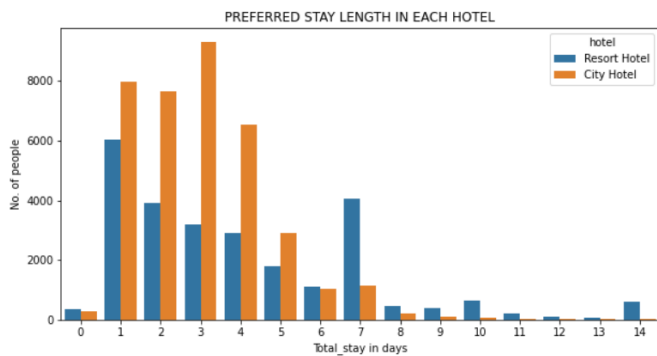
City Hotel has secured 61% of the total bookings thus city hotel is quite popular there may be factors like budget, availability or short stay.

#### ii. What is most preferred stay length in each hotel?



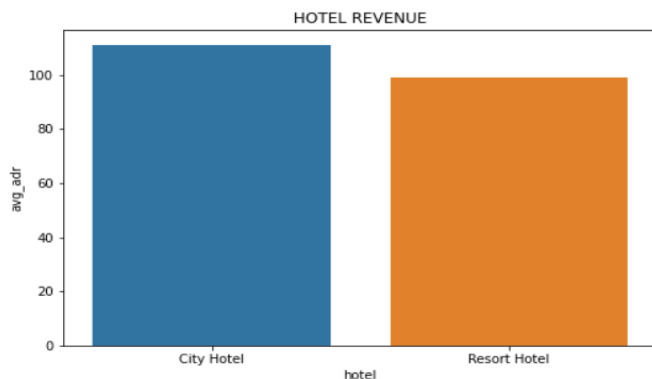
In resort hotel customer preferred to stay maximum number of nights viz. 7 however majority of the customers preferred to stay for 2 or more than 2 Nights in City hotel.

### iii. Which hotel has higher lead time?



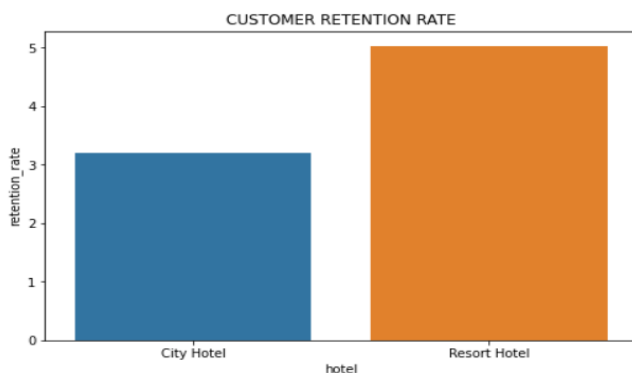
Lead time may help the hotel to predict the upcoming booking & they can make their arrangements as per this data. In the mentioned data most of the booking were made with lead time up to 5 days.

### iv. Which hotel makes more revenue?



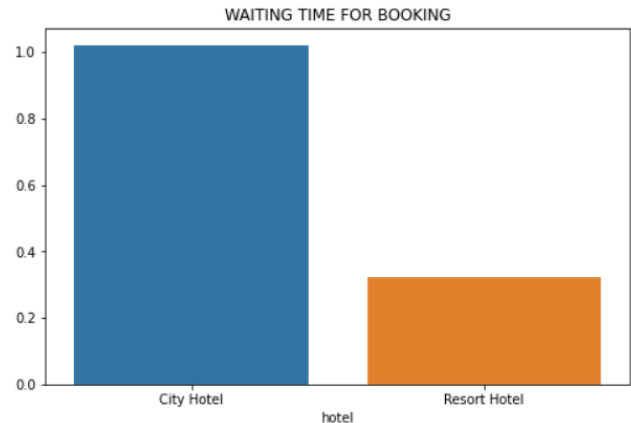
From the above analysis it can be concluded that City hotel is contribution more to the overall revenue but as bookings count is way too high for city hotel so this might be the reason for its high revenue than Resort hotel which have got only 40% of the total booking.

### v. Which hotel has the higher customer retention-rate?



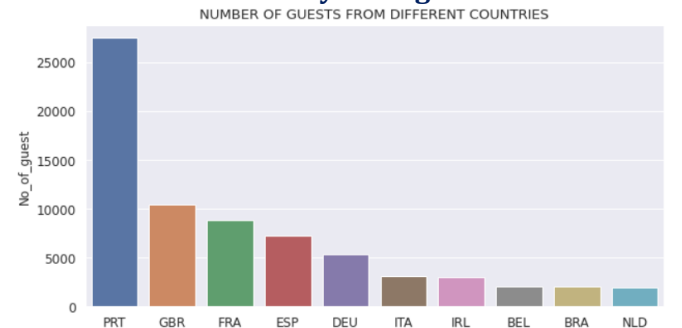
Resort hotel his getting most of his refereed customers as compared to city hotels which is a positive sign for resort hotel. We can predict that customers are enjoying their stay in Resort hotel.

### vi. For which hotel, does people have to wait longer to get a booking confirmed?



The reason for higher waiting time in the city hotel is due to most of the customers tends to book city hotel as compared to Resort Hotel.

### vii. From which country most guest come?

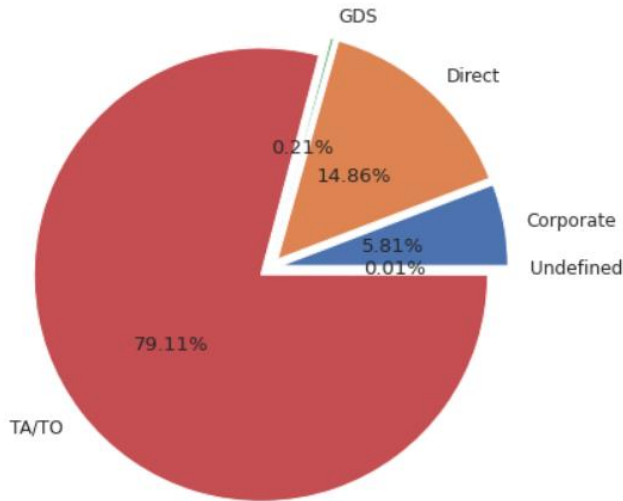


Most of the guest who booked their stay in the hotel are from Portugal so we may focus on this country in order to attract more customers from Portugal. But we need to work on other country as well to get more customers.

### 3. Distribution channel wise Analysis

#### i. Which Distribution Channel is contributing in most of the hotel bookings?

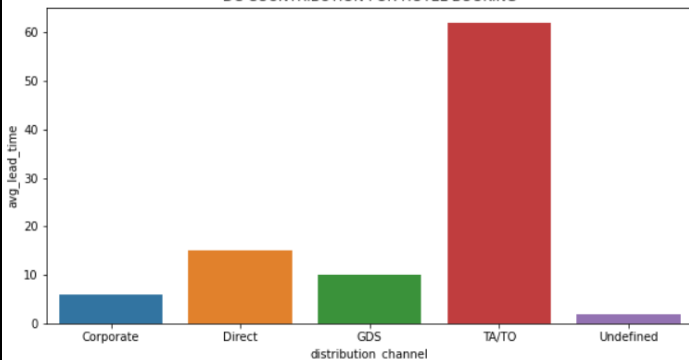
Booking % by Distribution Channels



Highest Booking received by the hotels are through TA/OT so they are one of the most trusted booking provider. Also, Direct booking count is greater than GDS system might be customer does not have complete faith over online booking platforms or we may be not registered in major GDS platforms, we need to look into it.

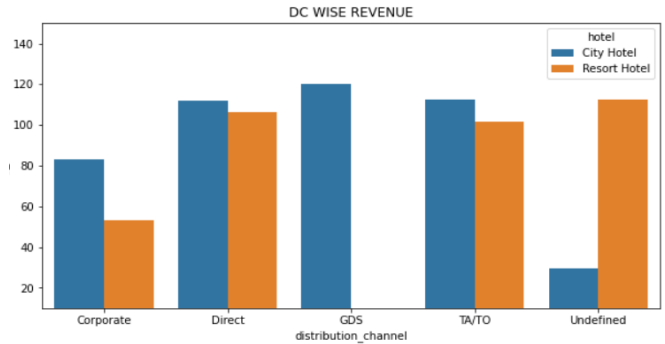
#### ii. Which channel is contributing most for early booking of the hotel?

DC COUNTRIBUTION FOR HOTEL BOOKING



We concluded that the most of the early bookings we have received from TA/TO. Other than undefined the least booking we have received from Corporate.

#### iii. Which distribution channel brings better revenue generating deals for hotels?



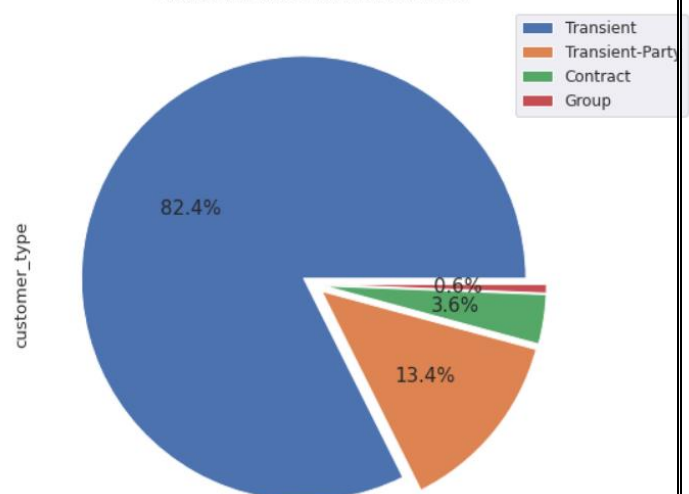
1-In terms of revenue GDS is the most revenue generating Channel but its only for City hotel. For Resort Hotel its contribution is negligible as compared to other channels distribution.

2- Undefined can be associated to multiple channel distribution channels whose data is not provided so after undefined bookings from TA/TO are generating most revenue for the Resort Hotel.

3-Apart from other distribution channel Direct bookings are also playing the crucial role in terms of revenue generation but we need to focus more on other less revenue generating mediums in order to increase the overall revenue.

#### iv. Which is the most favorable Channel for Customers to book hotel?

CUSTOMER BOOKING w.r.t. CHANNEL



Transient Booking - These are walk-in bookings, last minute or bookers or simply people that require a very short term stay

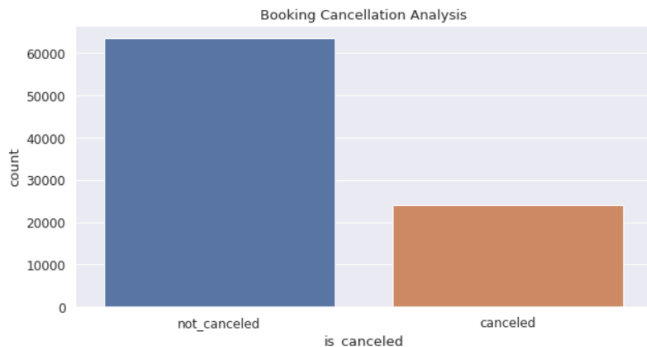
Transient Party - They are somewhere linked to Transient Group.

Contract Booking- These booking are on contract basis made by the hoteliers with their partners.

Group Booking- The booking made in groups of 1 or more than 1 room. Generally, it is of more than 1 room.

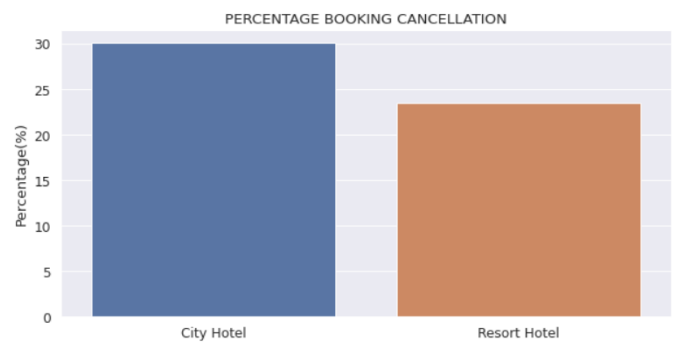
## 4. Booking cancellation Analysis

### i. How many bookings were cancelled?



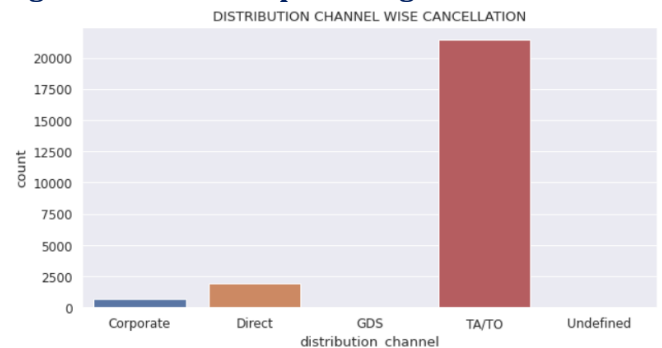
Cancellation number is quite higher which is varying between 20 to 25% of the total bookings. We need to minimize it by marking out the suitable factors which are causing it.

### ii. Which hotel has higher booking cancellation rate?



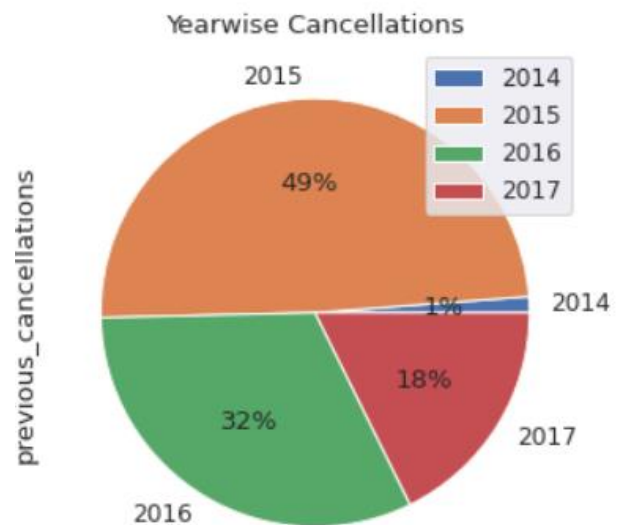
The booking cancellation rate is quite high in the city hotel as compared to resort hotel there are chances that city hotel is getting majority of bookings so that's why their cancellations is also high off course there may be other factors that we need to figure out to reduce cancellations.

### iii. Which significant distribution channel has highest cancellation percentage?



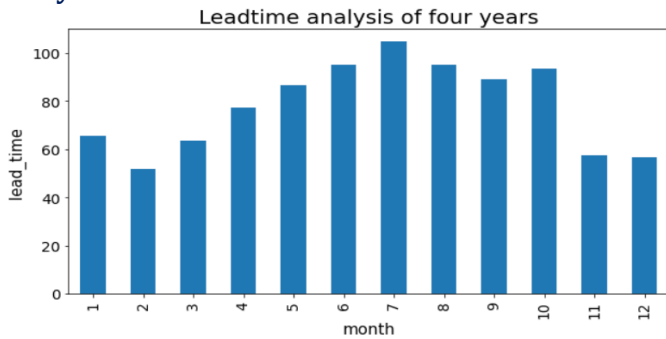
Cancellation of bookings are way to higher from the Travel Agents/Travel Operators we need to figure out that which particular TA/TO is constituting the most & how we can amend our policies in order to minimize cancellations without affecting our booking count.

### iv. What is Year Wise Percentage of Cancellations?



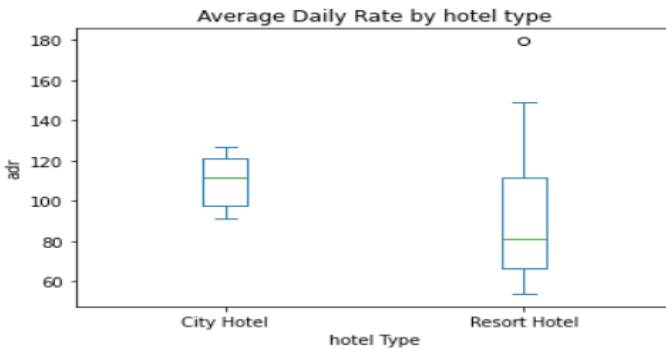
Hurrah!! We have some positive analysis that the number of cancellations thorough out the years are decreasing with a great pace so here pat your back.

## v. Which period of year has longer lead time analysis?



May to October have shown subsequently higher lead time as compared to rest of the year. These months have average lead time of 80 or more than 80 days. This may due to some festival or holidays were occurring during these months.

## vi. What is Average Daily Rate Year wise and Month wise?

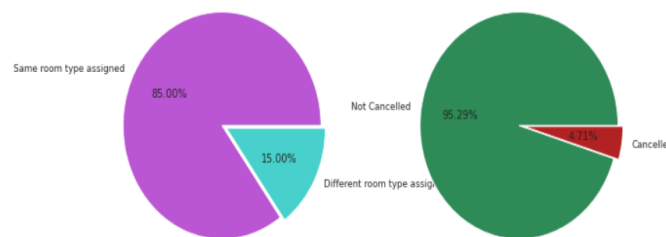


Here we can find that the Resort Hotel has highest Average daily rate for a particular booking but it is interesting to know that average/mean adr of city hotel is more than resort hotel.

## 5. Customer Centric Analysis

### i. How not getting same room as reserved affects ADR?

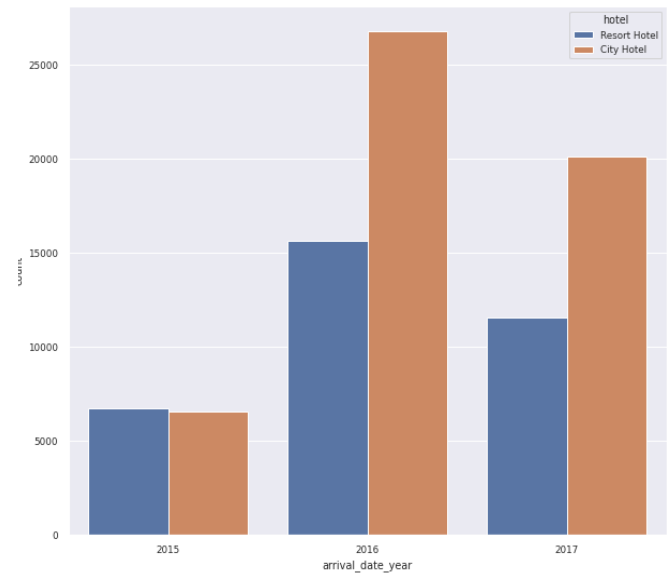
Room Assigned to the Guest according to their reservation || Reservation Status of the guest who are assigned different rooms



From here we can calculate that those who were not assigned same room as reserved does not affects ADR (Average Daily Revenue). From pie chart we can analyse that only

5.39% guest cancelled their reservation after assigning different rooms.

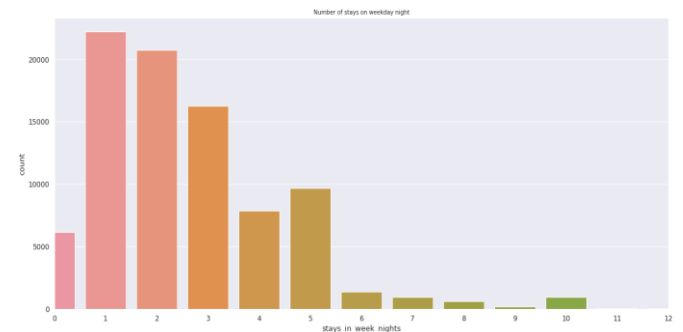
### ii. Overview of arrival period.



The year 2016 was the most successful year in terms of hotel booking we had created a new benchmarks & the booking numbers are way too higher than the previous year. But there is a fall in next year booking count we need to figure out the reasons behind it.

### iii. Stay duration over a weekend and weekdays?

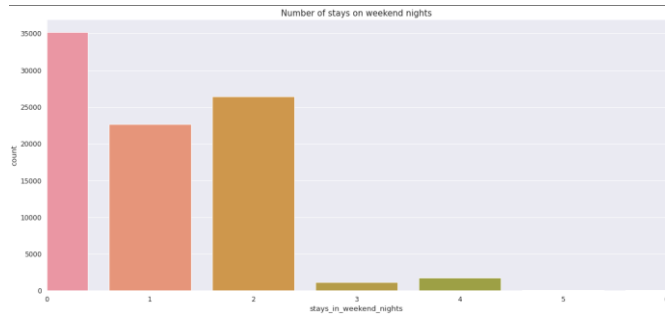
#### WEEKDAYS STAY



Most of the people preferred to stay for 2-4 Nights during the weekdays however there are some bookings whose stay was as long as of 10 days. Few of the customers have checked out on the same day that's why it's showing 0 in the duration.

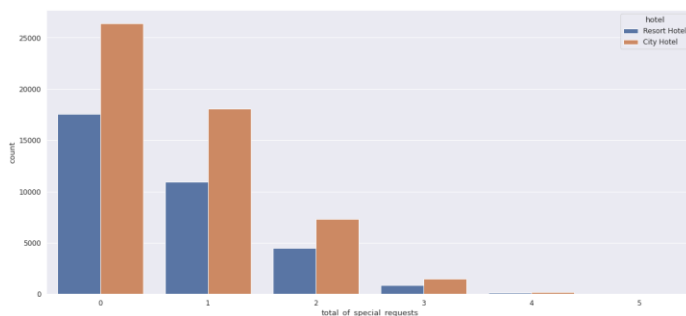


## WEEKENDS STAY



Graph represents that during weekends most of the stays duration is less than 1 days which means they stayed for few hours & checked it out after that. However as compared to weekdays weekends stay is not that for longer duration most of the people preferred to stay for 1-2 nights.

### iv. Analysis based on special requests



In most of the bookings customers didn't ask for any type of special requests. Few customers added 1 or 2 special request only.

## Tools & Libraries

- I. Pandas
- II. Numpy
- III. Seaborn
- IV. Matplotlib
- V. Folium
- VI. Plotly Express

## Challenges Faced

While exploring the provided dataset we found about the challenges we are going to face while analysing it. But we have tried our best to get rid of all such challenges in order to provide you the best analysed through taking few mentioned steps before analysing it.

### i. Duplicate Rows:

The data set have almost 32000 duplicate rows which and such a huge amount is enough of duplicate data is sufficient to manipulate our analysis.

### ii. Missing Values:

Although most of the columns have none missing values but there are 2 or 3 columns which have sufficient amount of null values especially "Company" column which have 82137 missing values.

### iii. Conversion of datatypes:

There are columns in the data set whose datatype is not appropriately mapped so in a way to get the desired value & analysis we have convert the columns into appropriate datatypes.

### iv. Addition of Columns:

We were need to add some required columns which were important for analysis this data. So we have added some columns in the dataset using the pre-defined columns in order to expand our analysis.

Apart from all the above mentioned challenges there are many other challenges we have faced while analysing the dataset but we successfully came out of this using the help of AlmaBetter Lectures & materials & some other trusted source like google, stackoverflow, pandas.pydata.org etc. also we.

## Conclusions:

City Hotel is most preferred by guests and thus city hotels have got maximum number of bookings. So from business perspective, we should target those months between May to Aug.

- In case of city hotel, months with high bookings (May, June, September, October) witnessed more cancellations.
- Guest numbers for the Resort hotel go down slightly from June to September though variations in bookings and cancellations are less in case of resort hotel.
- Both hotels have the fewest guests during the winter.
- Most of the bookings we have received from TA/TO and the least booking we have received from Corporate.



- Since 98.7 % of the guests prefer No deposit type of stay. The high rate of cancellations can be due to high no deposit policies.
- Most common stay length is less than 4 days and generally people prefer city hotel for shorter stay, but for longer stay resort hotel is preferred. Resort hotel has slightly high avg lead time that means customers plan their trips very early.
- Resort hotel has higher retention rate compare to city hotel that means customers are willing to stay again in resort hotel but retention rate for city hotel 3.20% and for resort hotel is 5.03% which is very less.
- Most preferred Room type is "A".
- most preferred meal is BB(Bed & Breakfast) while HB(Half-Board) and SC(Self Catering) are equally preferred. 93.8 % guests did not required the parking space and only 6.2 % guests required only 1 parking space.
- City hotel has significantly longer waiting time then resort hotel, hence city Hotel is much busier than Resort Hotel.
- Also, city hotels has slightly high avg lead time then resort hotel. Thus, city hotel makes slightly more revenue then resort hotel.
- The City hotel has more guests during spring and autumn, when the prices are also highest, In July and August there are less visitors, although prices are lower. Thus, customers can get good deal on bookings in July and August in city hotel.
- Cancellations are high when done through agents compared to direct bookings. Hotels need to do marketing and give special incentives for direct bookings as these may establish personal one to one relationships promoting customer loyalty.
- Guest numbers for the Resort hotel go down slightly from June to September, which is also when the prices are highest. Thus, these months should be avoided for bookings.
- We have a huge number of visitors from western europe, namely Portugal, UK and France being the highest. We can instruct the marketing team to target people of this region.
- The Highest Booking received by the hotels are through TA/OT so they are one of the most trusted booking provider. Also Direct booking count is greater than GDS system so still customer does not have complete faith over online booking platforms.
- In terms of revenue, GDS is the most revenue generating Channel but its only for City hotel. For Resort Hotel its contribution is negligible as compared to other channels distribution.
- The Average daily rate is more in Resort hotel than City Hotel. Prices in the Resort Hotel are much higher during the summer and prices of city hotel varies less and is most expensive during Spring and Autumn.
- The maximum average rate was in year 2017 in both City and Resort hotel.
- Those who were not assigned same room as reserved does not affects adr.
- From pie chart we can analyse that only 5.39% guest cancelled their reservation after assigning different rooms.
- 2016 seems to be year where hotel booking is at its highest and it seems summer period is a peak for hotel booking. Trend for the arrival day of month has been roller coaster.
- The majority of the stays are over the weekday's night so target should be given and on the other day of the month it was random.
  1. List item
  2. List item