



A Guide by Meshtint Studio

Meshtint Studio

Website: www.meshtint.com

Unity Asset Store: <https://assetstore.unity.com/publishers/3867>

Email: info@meshtint.com

Facebook: <https://www.facebook.com/MeshTint/>

Twitter: <https://twitter.com/Meshtint>

Youtube: <https://www.youtube.com/channel/UCG9WBTCp07YIzYkz31BFchg>



CUBE SERIES
WASTELAND




LITTLE HEROES MEGA PACK

CUSTOMIZE YOUR OWN CHARACTER | ANIMATED | HUMANOID MECANIM | + UNITY PARTICLES



VERSION 1.4
FOREST CREATURES PACK

✓ Unity Package Included ✓ Colour variation
✓ Generic Mecanim & Legacy rig set up ✓ Rigged & animated



POLYGONAL SERIES
FANTASY PACK



OSIMP SERIES
CHARACTER CREATOR



CUTE SERIES
MONSTERS ULTIMATE PACK 01



You will require Unity to use this pack. You can download Unity here:

<https://unity3d.com/get-unity/download>



Important

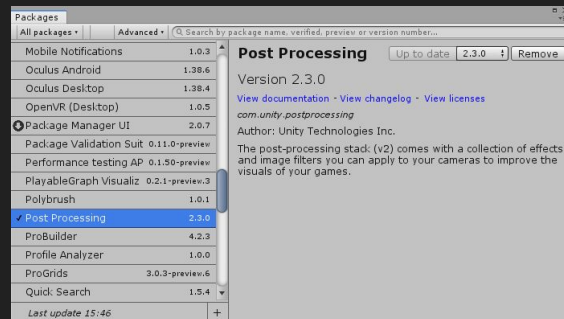
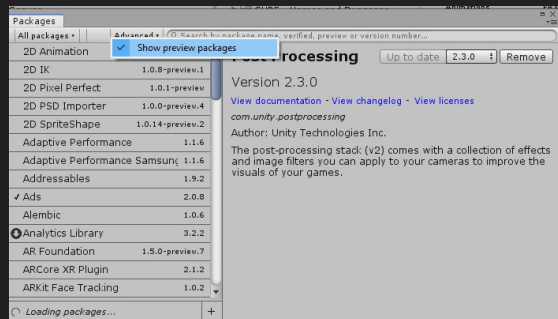
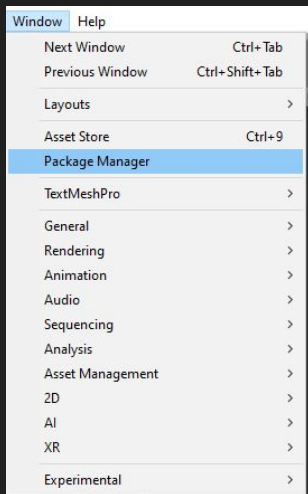
It's not required to download these assets to use the pack. But the demo scenes may be using the following free Unity assets for showcase purpose only.

- Post Processing Stack
- Unity's Standard assets > Character
- Cinemachine



Post Processing Stack 2

Unity post-processing stack is an über effect that combines a complete set of image effects into a single post-process pipeline. To download, Go to package manager under window tab. Show preview packages > Install post processing



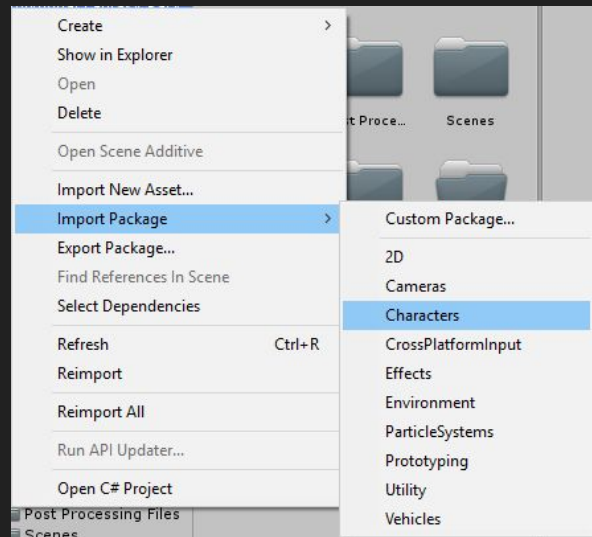
Third Person Character Controller

This collection of assets, scripts, and example scenes can be used to kickstart your Unity learning or be used as the basis for your own projects.

You will probably already have the standard assets when you installed Unity. You can import Third Person Character Controller by right click > import package > characters. See image on the right.

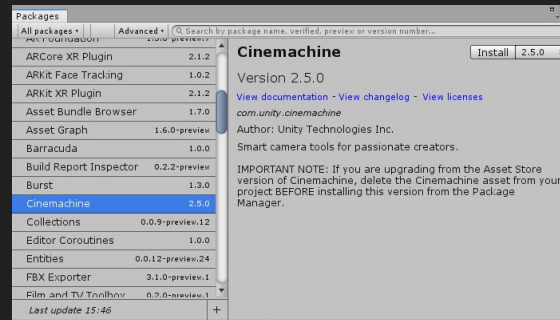
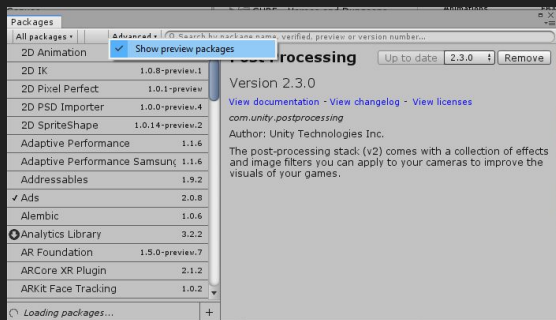
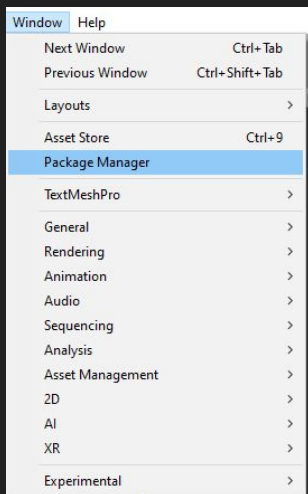
You can download here:

<https://assetstore.unity.com/packages/essentials/asset-packs/standard-assets-32351>



Cinemachine

Cinemachine is unified procedural camera system for in-game cameras, cinematics and cutscenes, film pre-visualization and virtual cinematography eSports solutions. To download, Go to package manager under window tab. Show preview packages > Install Cinemachine



If you like Meshtint Free Knight, do check out other assets in our store!



Website: www.meshtint.com

Unity Asset Store: <https://assetstore.unity.com/publishers/3867>





Thank you for your support :)