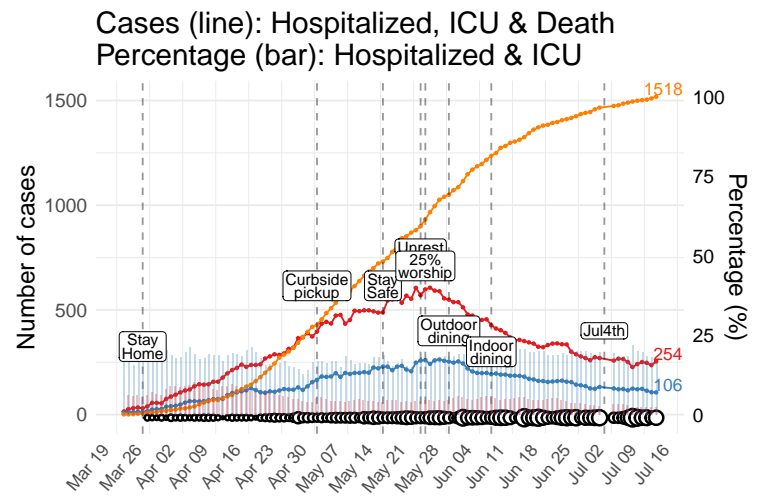


MN COVID-19 Summary (2020-07-15)

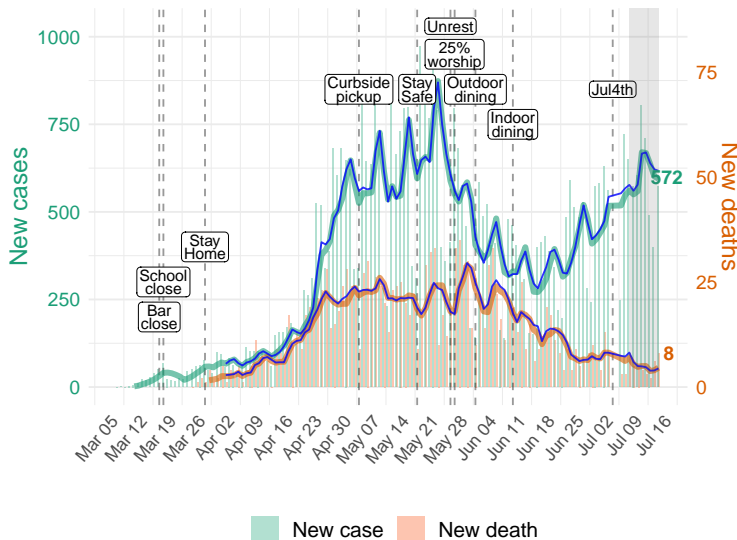
- Testing
 - Total number of completed tests: **790497** (up 12883)
 - Total positive: **43742** (up 572)
- Case info
 - Patients who are currently sick: **4045** (up 134)
 - Total deaths: **1518** (up 8)
- Hospitalization
 - Hospitalized as of today: **254** (up 18)
 - * Hospitalized in ICU as of today: **106** (down 1)



— Current hospitalized — Current ICU — Total deaths
 ■ Hospitalized percentage (of current active cases) ■ ICU percentage (of current hospitalized cases)

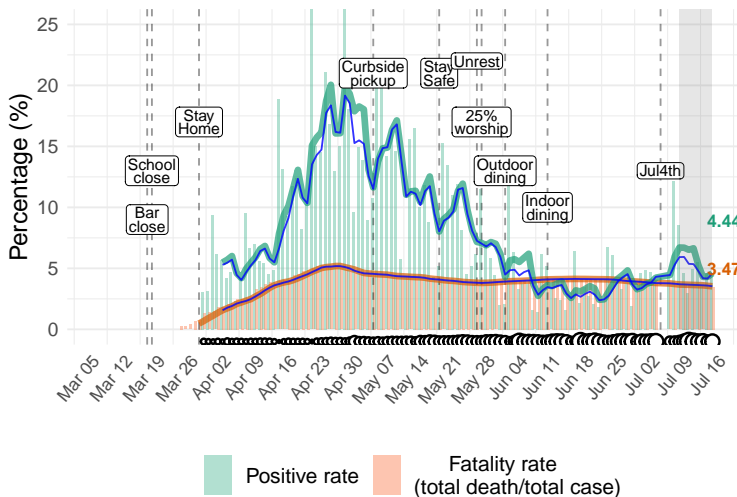
Daily tests ○ 5000 ○ 10000 ○ 15000 ○ 20000

Daily new cases and deaths



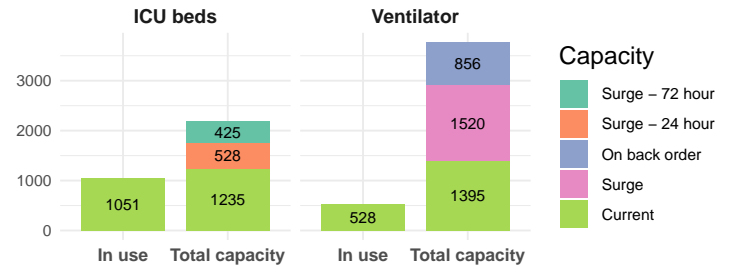
■ New case ■ New death
 — 5-day moving average — New case — New death
 — 5-day moving average weighted by daily tests —

Daily positive rate and case fatality rate



— 5-day moving average — Positive rate — Fatality rate
 — 5-day moving average weighted by daily tests —
 Daily tests ○ 5000 ○ 10000 ○ 15000 ○ 20000

Hospital surge capacity: updated on Jul 14



Source: <https://mn.gov/covid19/data/response-prep/response-capacity.jsp>

Table 1: Cumulative numbers for last 5 days

| Date | Cases | Tested | Deaths | Recovered | Casesplot |
|--------|-------|--------|--------|-----------|-----------|
| Jul 11 | 41571 | 742095 | 1499 | 36012 | 41571 |
| Jul 12 | 42281 | 755052 | 1502 | 36582 | 42281 |
| Jul 13 | 42772 | 768989 | 1504 | 37199 | 42772 |
| Jul 14 | 43170 | 777614 | 1510 | 37749 | 43170 |
| Jul 15 | 43742 | 790497 | 1518 | 38179 | 43742 |

Table 2: Current numbers for last 5 days

| Date | Hospitalized | ICU | Active | Tests |
|--------|--------------|-----|--------|-------|
| Jul 11 | 241 | 121 | 4060 | 16270 |
| Jul 12 | 251 | 123 | 4197 | 12957 |
| Jul 13 | 247 | 114 | 4069 | 13937 |
| Jul 14 | 236 | 107 | 3911 | 8625 |
| Jul 15 | 254 | 106 | 4045 | 12883 |

For source code and data source please see

- <https://github.com/coolbaby0208/MN-COVID19>