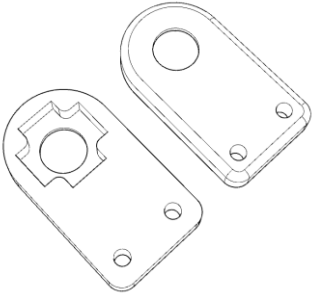
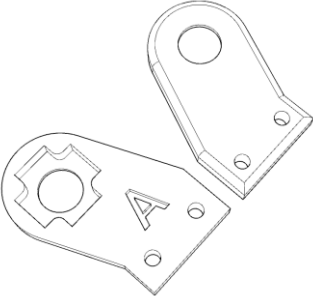
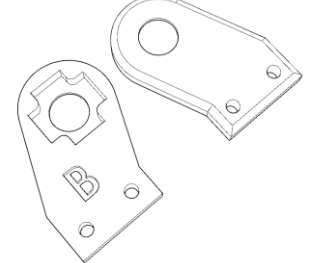
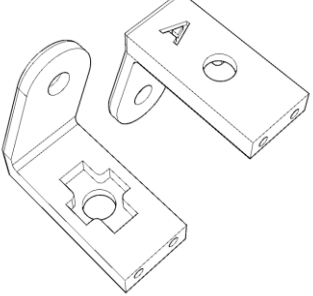
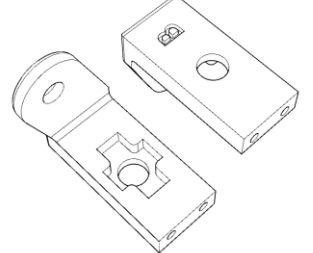
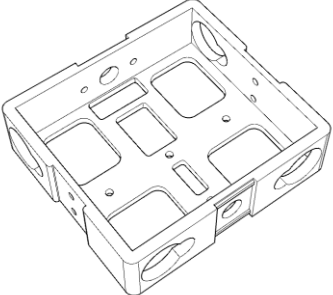
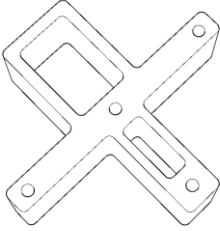
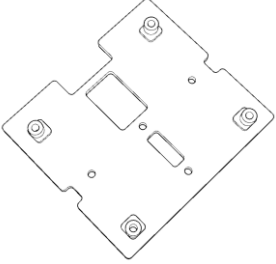
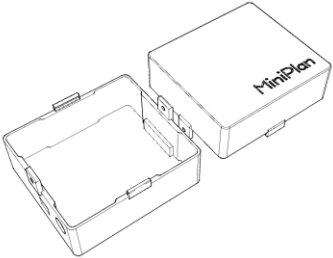
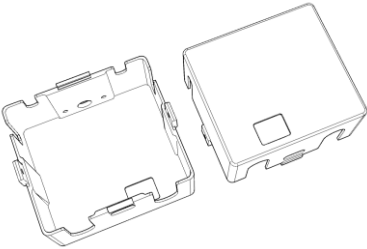
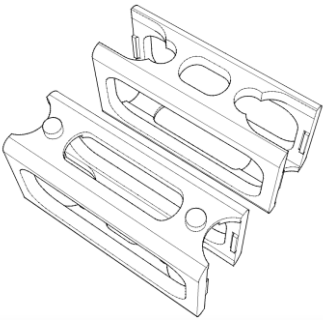
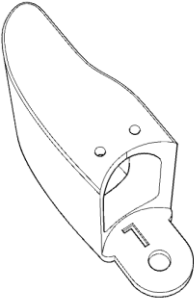
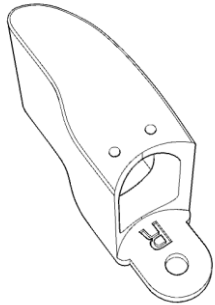
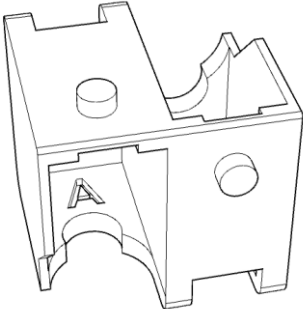
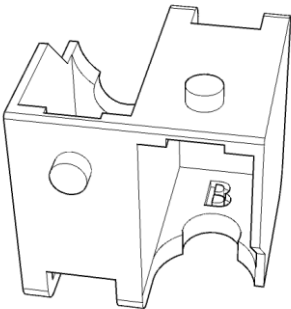
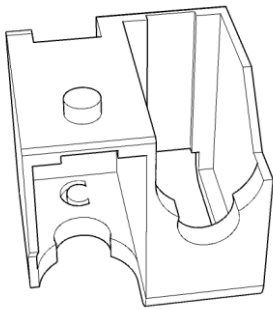
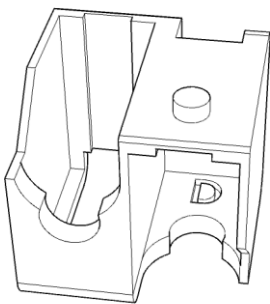
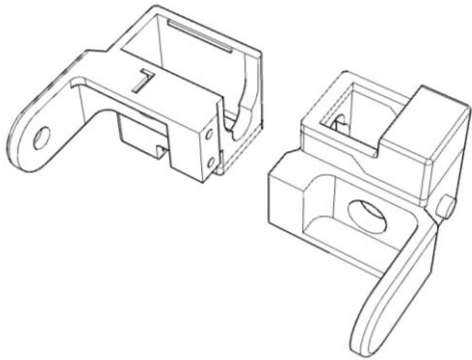
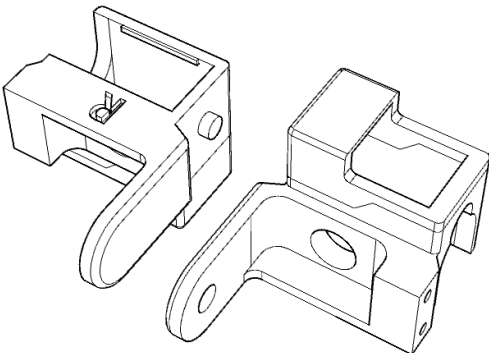
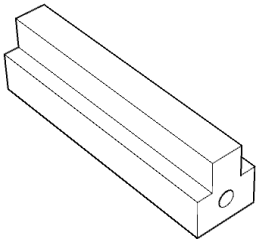
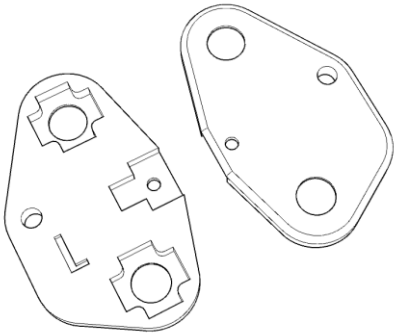
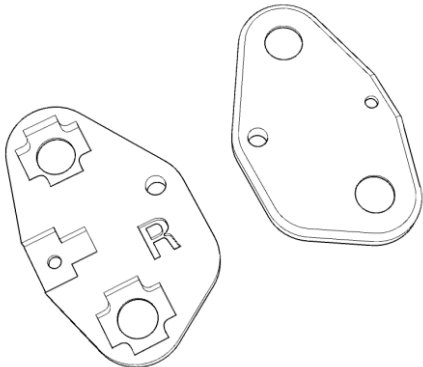
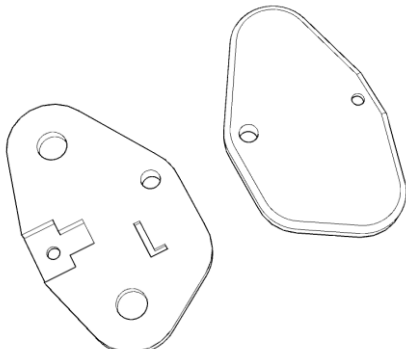
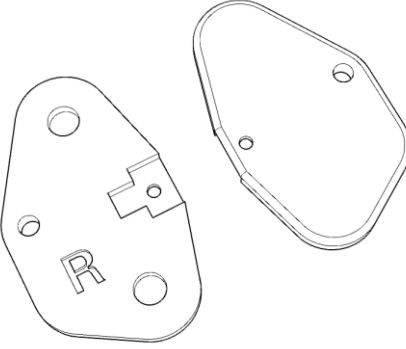
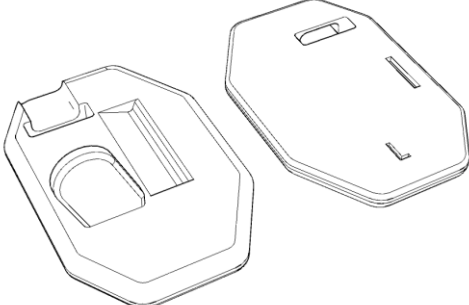
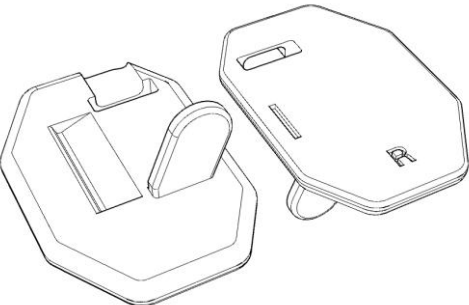


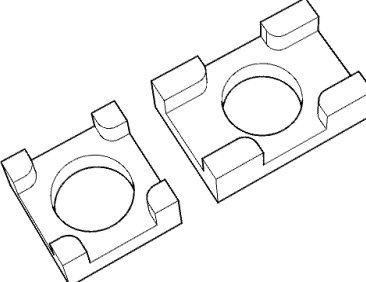
	Part No.	Print Settings	Qty.
	MiniPlan6_11	Supports: No Resolution: 0.2mm Infill: 30%	<input type="checkbox"/> 4
	MiniPlan6_12A	Supports: No Resolution: 0.2mm Infill: 30%	<input type="checkbox"/> 3
	MiniPlan6_12B	Supports: No Resolution: 0.2mm Infill: 30%	<input type="checkbox"/> 3
	MiniPlan6_13A	Supports: No Resolution: 0.2mm Infill: 30%	<input type="checkbox"/> 2
	MiniPlan6_13B	Supports: No Resolution: 0.2mm Infill: 30%	<input type="checkbox"/> 2
	MiniPlan6_20	Supports: No Resolution: 0.2mm Infill: 30%	<input type="checkbox"/> 1

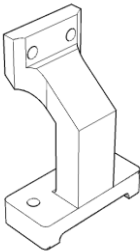
	Part No.	Print Settings	Qty.
	MiniPlan6_21	Supports: No Resolution: 0.2mm Infill: 30%	<input type="checkbox"/> 1
	MiniPlan6_22B	Supports: No Resolution: 0.2mm Infill: 30%	<input type="checkbox"/> 1
	MiniPlan6_23B	Supports: No Resolution: 0.2mm Infill: 30%	<input type="checkbox"/> 1
	MiniPlan6_24B	Supports: No Resolution: 0.2mm Infill: 30%	<input type="checkbox"/> 1
	MiniPlan6_30	Brim: Yes Supports: No Resolution: 0.2mm Infill: 30%	<input type="checkbox"/> 2
	MiniPlan6_31L	Supports: No Resolution: 0.2mm Infill: 20%	<input type="checkbox"/> 1

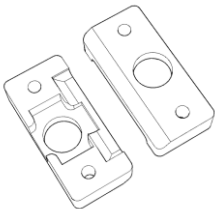
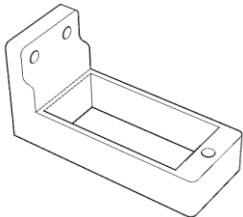
	Part No.	Print Settings	Qty.
	MiniPlan6_31R	Supports: No Resolution: 0.2mm Infill: 20%	<input type="checkbox"/> 1
	MiniPlan6_40A	Supports: Yes Resolution: 0.2mm Infill: 30%	<input type="checkbox"/> 1
	MiniPlan6_40B	Supports: Yes Resolution: 0.2mm Infill: 30%	<input type="checkbox"/> 1
	MiniPlan6_40C	Supports: Yes Resolution: 0.2mm Infill: 30%	<input type="checkbox"/> 1
	MiniPlan6_40D	Supports: Yes Resolution: 0.2mm Infill: 30%	<input type="checkbox"/> 1

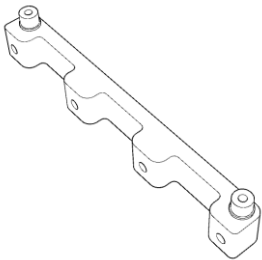
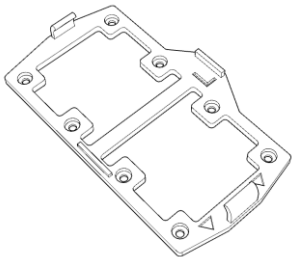
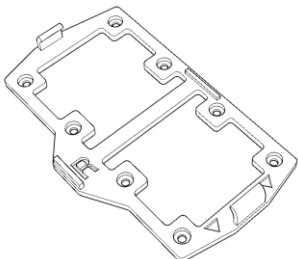
	Part No.	Print Settings	Qty.
	MiniPlan6_41L	Supports: No Resolution: 0.2mm Infill: 30%	<input type="checkbox"/> 1
	MiniPlan6_41R	Supports: No Resolution: 0.2mm Infill: 30%	<input type="checkbox"/> 1
	MiniPlan6_42	Supports: No Resolution: 0.2mm Infill: 30%	<input type="checkbox"/> 2
	MiniPlan6_43L	Supports: No Resolution: 0.2mm Infill: 30%	<input type="checkbox"/> 1
	MiniPlan6_43R	Supports: No Resolution: 0.2mm Infill: 30%	<input type="checkbox"/> 1

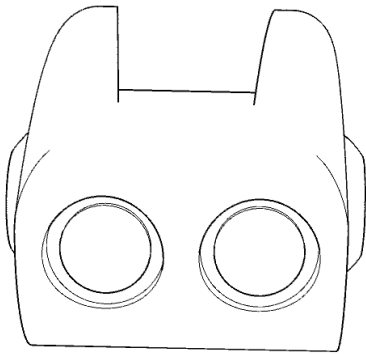
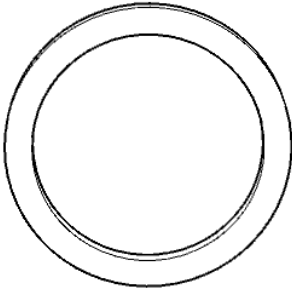
	Part No.	Print Settings	Qty.
	MiniPlan6_44L	Supports: No Resolution: 0.2mm Infill: 30%	<input type="checkbox"/> 1
	MiniPlan6_44R	Supports: No Resolution: 0.2mm Infill: 30%	<input type="checkbox"/> 1
	MiniPlan6_45L	Supports: No Resolution: 0.2mm Infill: 30%	<input type="checkbox"/> 1
	MiniPlan6_45R	Supports: No Resolution: 0.2mm Infill: 30%	<input type="checkbox"/> 1

Print Check & Servo Cut Tool	Part No.	Print Settings	Qty.
	MiniPlan6_70	Supports: No Resolution: 0.2mm Infill: 100%	<input type="checkbox"/> 1

Neck Mode 1 (Fix)	Part No.	Print Settings	Qty.
	MiniPlan6_50	Supports: No Resolution: 0.2mm Infill: 100%	<input type="checkbox"/> 1

Neck Mode 2 (Can Move)	Part No.	Print Settings	Qty.
	MiniPlan6_51	Supports: No Resolution: 0.2mm Infill: 100%	<input type="checkbox"/> 1
	MiniPlan5_43	Supports: No Resolution: 0.2mm Infill: 30%	<input type="checkbox"/> 1

Skateboard	Part No.	Print Settings	Qty.
	MiniPlan6_60	Supports: No Resolution: 0.2mm Infill: 30%	<input type="checkbox"/> 4
	MiniPlan6_61L	Supports: No Resolution: 0.2mm Infill: 100%	<input type="checkbox"/> 1
	MiniPlan6_61R	Supports: No Resolution: 0.2mm Infill: 100%	<input type="checkbox"/> 1

Head	Part No.	Print Settings	Qty.
	MiniPlan5_40 Or MiniPlan5_40_chang	Rafts: Yes Supports: Yes Resolution: 0.2mm Infill: 20%	<input type="checkbox"/> 1
	MiniPlan51_70	Supports: No Resolution: 0.2mm Infill: 100%	<input type="checkbox"/> 2