

Year

2012

2013

2014

2015

**\$12.64M**  
Sales

**178.31K**  
Quantity

Month

January

February

March

April

May

June

July

August

Septem...

October

## Sales by Segment

\$2,310K (18.27...)

\$3,825K (30.25...)



## Segment

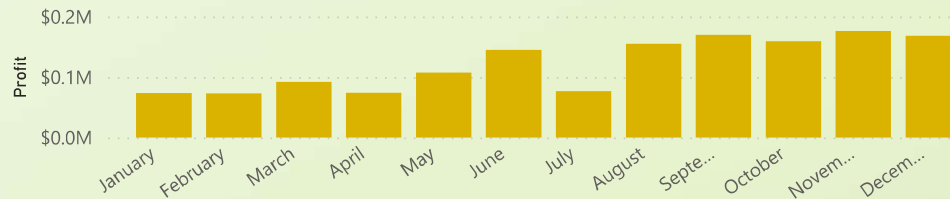
Consumer

Corporate

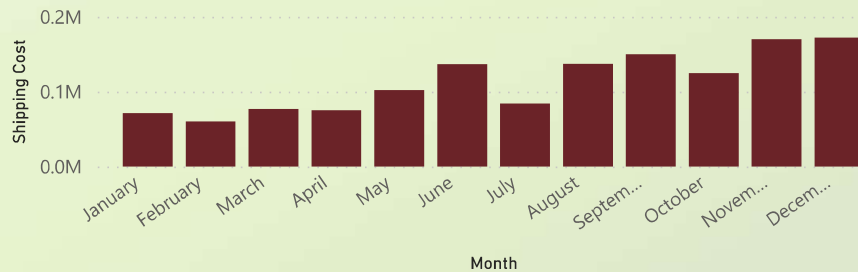
Home Office

**\$1.5M**  
Profit

## Profit by Month

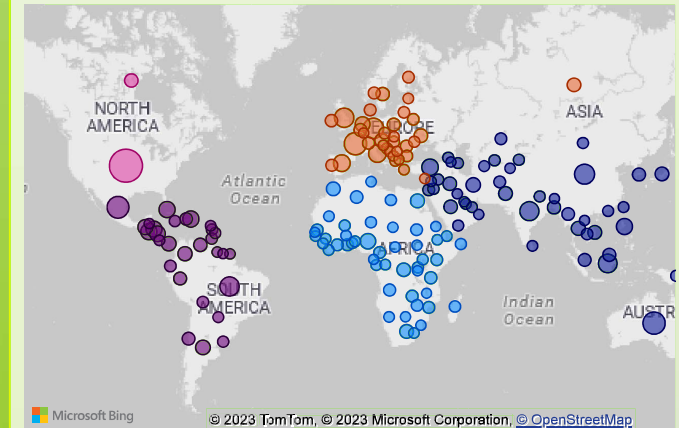


## Shipping Cost by Month



## Quantity by Country and Market

Market ● Africa ● Asia Pacific ● Europe ● LATAM ● USCA



## Count of Returned by Region

