

Manual de Utilização – CPTWO English Course

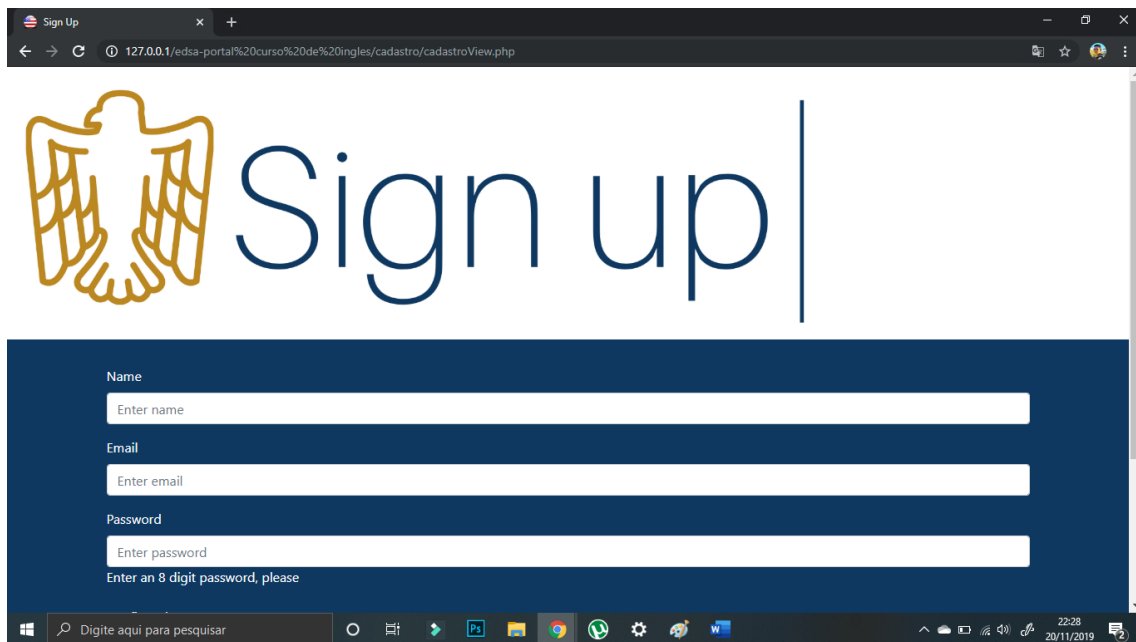
- Ao acessar o site, o cliente será direcionado a página home.



- Independente de ser Aluno ou Professor, o usuário tem que, primeiramente, ir no “Sing up” (Cadastre-se).



- E fazer o cadastro.



Sign Up

127.0.0.1/edsa-portal%20curso%20de%20ingles/cadastro/cadastroView.php

Sign up |

Name

Enter name

Email

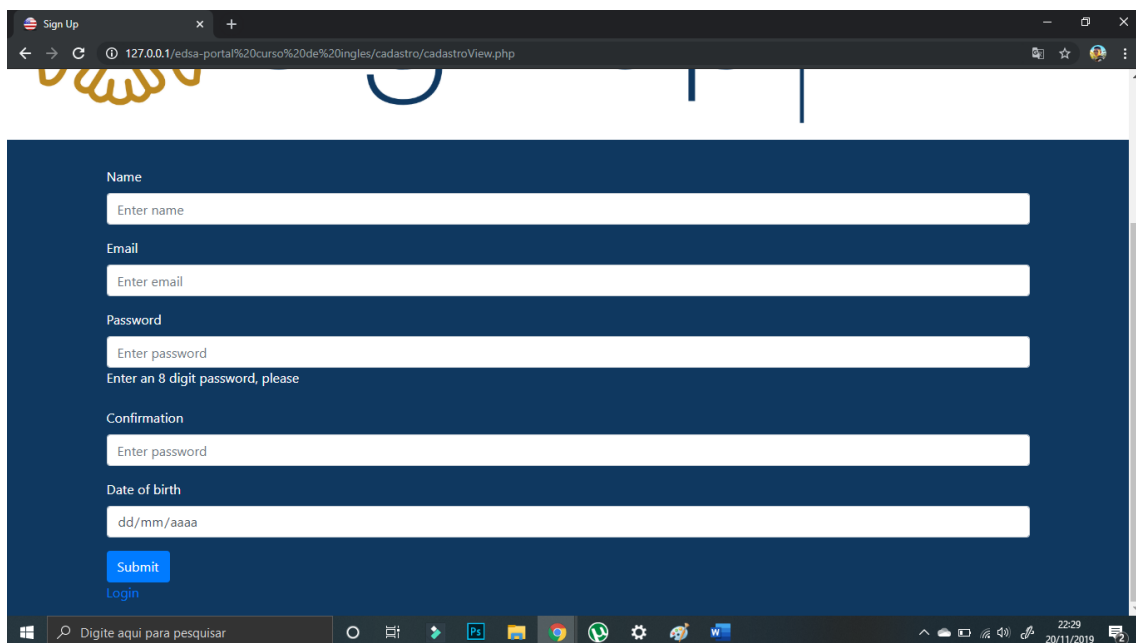
Enter email

Password

Enter password

Enter an 8 digit password, please

22:28 20/11/2019



Sign Up

127.0.0.1/edsa-portal%20curso%20de%20ingles/cadastro/cadastroView.php

Sign up |

Name

Enter name

Email

Enter email

Password

Enter password

Enter an 8 digit password, please

Confirmation

Enter password

Date of birth

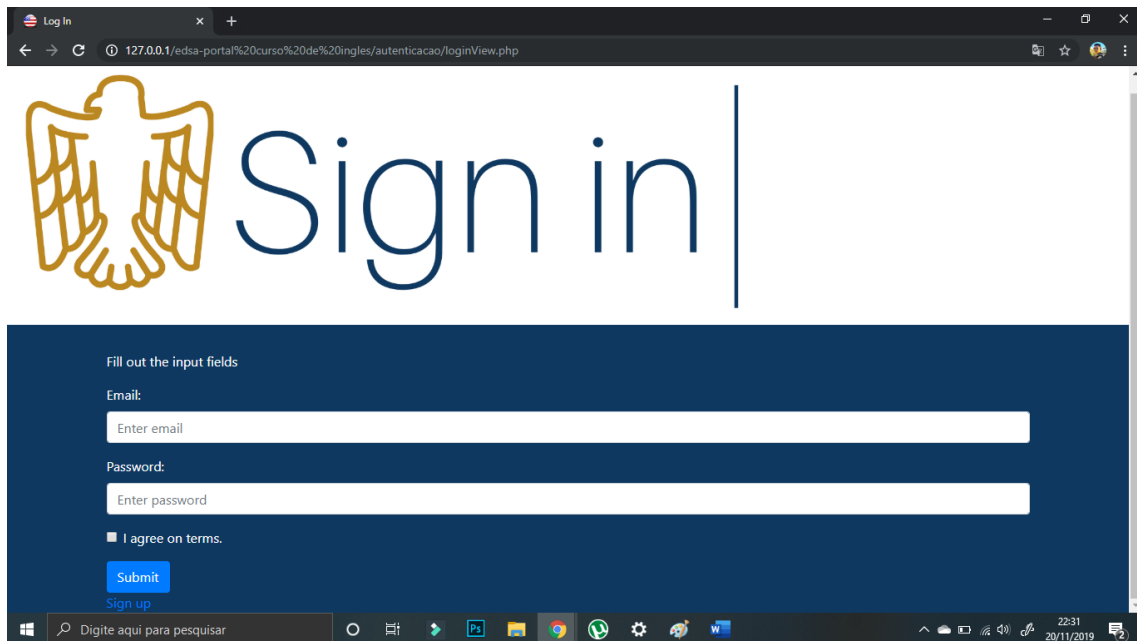
dd/mm/aaaa

Submit

Login

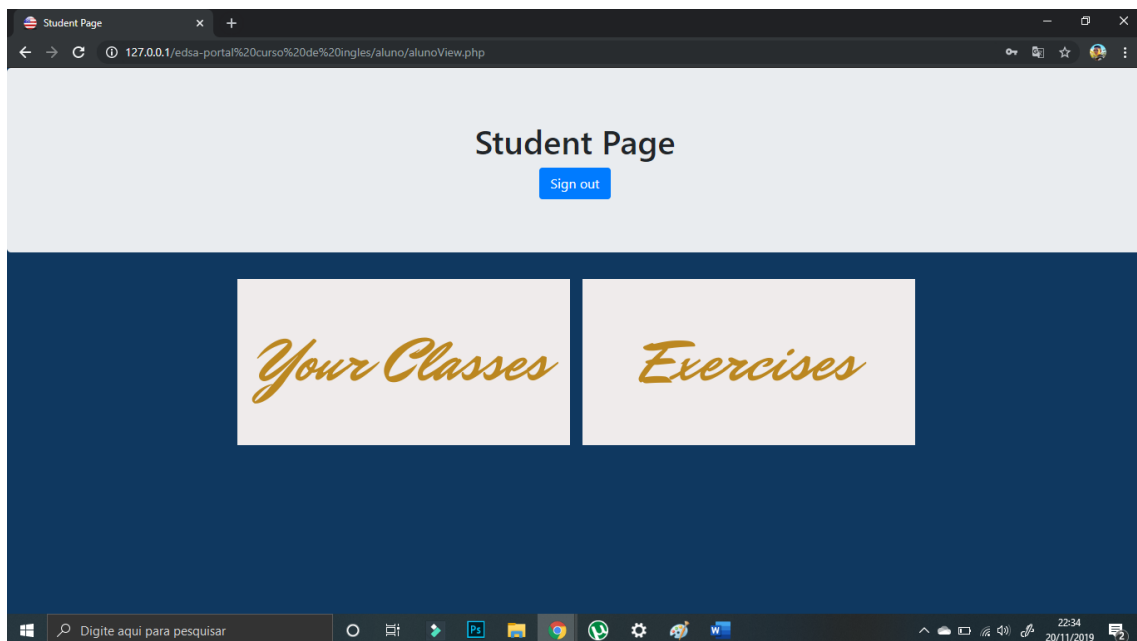
22:29 20/11/2019

- Depois, ao clicar em “Submit” (Enviar), Ir para a tela de login, clicando em “Login” / “Sign in” (Entrar).

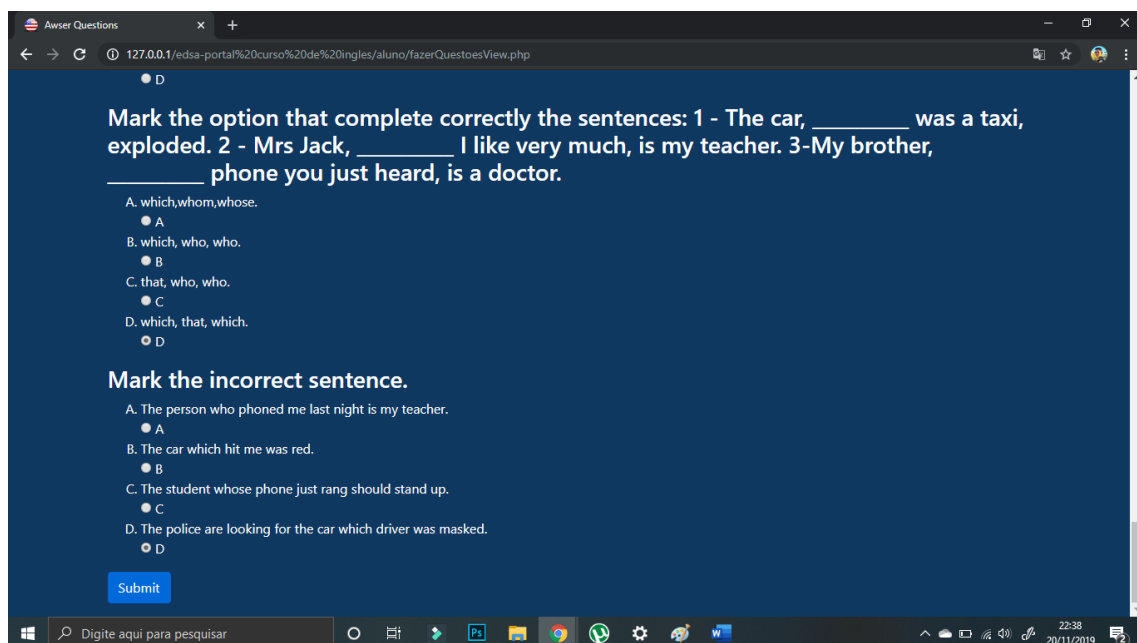
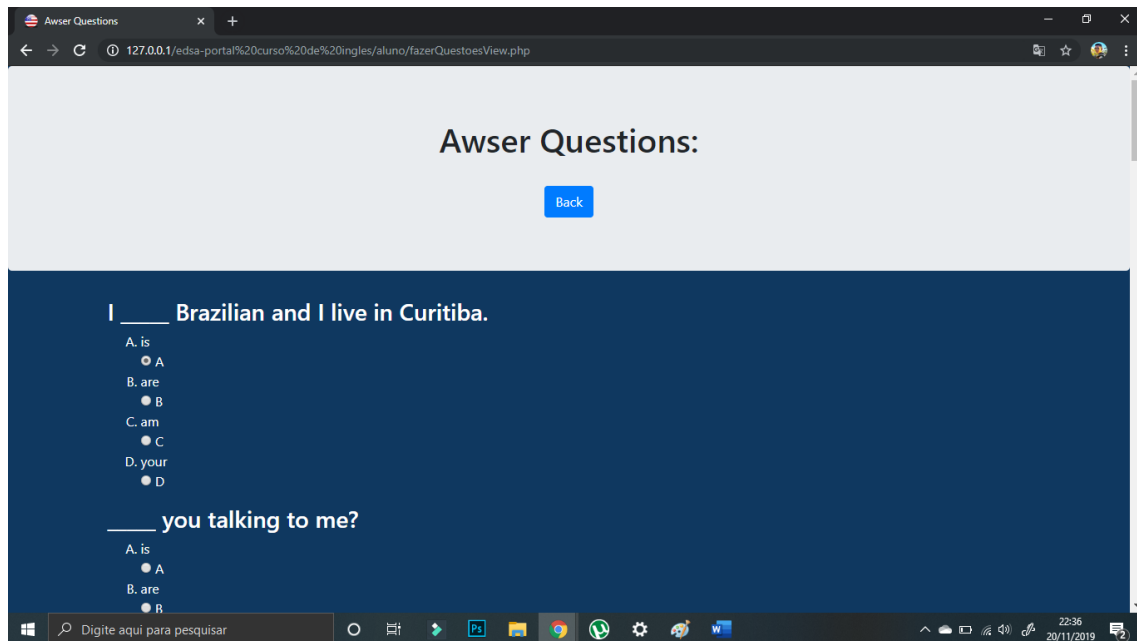


The screenshot shows a web browser window with the address bar displaying "127.0.0.1/edsa-portal%20curso%20de%20ingles/autenticacao/loginView.php". The page features a large orange eagle logo on the left and the text "Sign in" in a large blue font. Below this, there is a dark blue section with the text "Fill out the input fields". This section contains two input fields: "Email:" with the placeholder "Enter email" and "Password:" with the placeholder "Enter password". Below the password field is a checkbox labeled "I agree on terms." and a blue "Submit" button. A link "Sign up" is located below the "Submit" button. The Windows taskbar at the bottom shows the search bar with the text "Digite aqui para pesquisar" and various application icons. The system clock in the bottom right corner shows "22:31" and "20/11/2019".

- Se o usuário for Aluno, aparecerá a Página do Aluno, onde ele poderá ver suas aulas marcadas e fazer exercícios.



- Nos exercícios, basta apenas marcar nas ‘bolinhas’ e clicar em “Submit”, quando terminar todas as perguntas.



- Se o usuário for Professor, aparecerá a Página do Professor, onde ele poderá ver as questões registradas, criar questões, ver o alunos registrados e marcar aulas.



Teacher's Page

Sign out.

View questions

Create questions

View Users

Schedule Class